50p U.S.\$2.00

urope's first magazine for personal computers for home and business use


Publishing and the Damned The Sorcerer's Wand The Buyer Biter Back



'In Defence of Pet'

PCW Chess Championship

HORIZON



For Business, Scientific and Educational Uses.

PROFESSIONAL HARDWARE

Use of the North Star Horizon for a short period will enable you to appreciate the professionalism in the product. There's a solid well-built chassis, a good power supply, a quiet fan and an attractive wooden case. There's a Z80A processor running at 4MHz with the 250ns static RAM boards.

There are dual integral Shugart minifloppy drives (capacity of about 360 KB on line, with an option for a further two drives), enabling easy and quick handling and copying of programs and data files.

And of course, there's the 12 slot S-100 bus which enables you to plug in many types of peripheral boards, including a hardware floating point board for increased "number crunching" performance.

PROFESSIONAL SOFTWARE

North Star Computers built their professional reputation around their powerful, but simple, Disc Operating System and Disc Extended BASIC Interpreter.

The latter contains, in addition to the usual BASIC commands, random and sequential access disc files, strings, string operators, multiple dimensioned arrays, formatted output, machine language CALL, memory EXAMine and FILL, line editor, program chaining and more.

The CP/M operating system is also available as an option and provides access to a Macro Assembler, C BASIC Compiler and FORTRAN-80 and COBOL-80 Compilers. A standard UCSD PASCAL has now been implemented.

TYPICAL APPLICATIONS SOFTWARE

- Financial
- Mathematical
- Statistical
- Educational
- Games
- Sales Ledger
- Purchase Ledger
- Stock Control
- Payroll
- General Ledger
- Estate Agents Package
- Incomplete Records
- Employment Agents

HORIZON with dual drives, 24K RAM and standard serial port - £1823. Extrá 8K 250ns static memory - £155. Extra serial port - £45. Parallel port - £45.

COMPLETE HORIZON BUSINESS SYSTEM

(hardware) with 24K RAM, dual mini-floppy drives, VDU and 30cps printer $-\pm3616$; 32K RAM, dual mini-floppy drives, VDU and 150cps printer ±4658 .

Prices exclude VAT and carriage.

Dealer, OEM and Educational Discounts available.

EGNINOX

COMPUTER SYSTEMS LTD.

"KLEEMAN HOUSE"

16 ANNING STREET, NEW INN YARD,
LONDON EC2A 3HB.

Tel: 01-739 2387/9 01-729 4460

£1.50 £0.25 £0.75

£1.00

We're moving lock stock and micros.

ITHACA AUDIO

8-100 bus products from the experts. Z-80 cpu board.

Featuring:

* On board 2708 EPROM.

Power-on jump.
Selectable wait states.
8080 or Z-80 I/O addressing modes.

2.0 MHz or 4 MHz. Power: 8v 1 Amp, + 16v 100mA, -16v 50mA.

Bare printed circuit board Assembled and tested 2MHz

Assembled and tested 4 MHz £153.75

8K Static RAM board

Featuring:

* Memory protect.

Power on clear.
Selectable wait states.
Two independent 4K halves.
Fully buffered.
Uses 2102L-1.

Power requirements: +8 volts 1.4 Amps. Bare printed circuit board

£18.75 £123.75 Assembled and tested (450nS)
Assembled and tested (250Ns) £146.25

2708/2716 Eprom Board

Features:

16K bytes of 2708. or * 32K bytes of 2716.

Bare printed circuit board Assembled and tested £18.75 £63.75

Video Display Board

Features:

* 64 characters by 16 lines.

* Full upper and lower case Ascii plus Greek characters.

* 7 by 9 dot Matrix.

Display modes 1) Normal
2) Reverse video
3) Blinking cursor
Memory addressable to any 1K page. Display modes

Software driven, simulates:
1) cursor control

1) cursor co 2) strolling

2) stroning
3) paging
CP/M or Ithaca Audio K3 compatible.
Power requirements: +8v 850mA
+ 16v 55mA
— 16v 150mA

Bare printed circuit board Assembled and tested

£108.75

Disk Interface Board

Features:

Controls up to 4 single or double sided

Data protection during power down.
Supported by the proven K2 operating

system.

Bare printed circuit board Assembled and tested

16K UPGRADE KITS

TRS-80 £99.50 Apple II £99.50

Sorceror £99.50 quaranteed - easy to fit

Postage and packing 50p Barclaycard and Access Welcome.

Minimum official order £10.00. Send for catalogue. Callers welcome Mon-Sat 9.00-5.30

but please phone us first on 0635 30505. Visit our Northern office at 2A Gatley Road, Cheadle Cheshire. Tel 061-491-2290.

ALL MAIL ORDER TO NEWBURY.

K2 Disc Operating System

Text Editor (TED) File Package (PIP)(I. Debugger (HDT). Assembler (ASMBLE). HEXBIN.

1 copy. System Generator (SYSGEN).

On 8" floppy disc.

Cost: £56.25

Prototyping board

Featuring:

★ Capacity 70 off 14 pin sockets.

Accepts any size sockets.
Optional split power rail.
Selectable voltage regulators:

1. off 5v 2. off 5v or 12v Cost **£18.75** Please add 8% VAT on all boards.

ECt 20 slot mother board £54.50

S-100 bus socket and card guides £3.95



OTO

All the boards come with full

documentation:

Z-80 cup board manual

Eprom board manual Visual display board

Disk interface board

K2 operating system

Zilog reference card 8K byte static RAM manual

density discs at single density prices One double density

Horizon double

Mini Floppy (180K Bytes) 16K Fast RAM Serial I/O Interface DOS/BASIC

.HRZ-16W £1,265

S-100 MICROBOX

(6 slot card cage with power supply and motherboard with 3 sockets fitted). £195.00

also CROMENCO Z2 plus supporting boards Full range of N.L.

SORCEROR

Plug in ROM Cartridges \$100 Expansion Unit Cassette Interface User definably graphics

our new address is **Newbear Computing** 40 Bartholomew St., Newbury, Berks.

ret progran ermark

At last a whole menu of programs to feed your PET at prices which knock the bottom out of traditional software costs.

Our 16 page catalogue lists nearly 130 programs from £3 to £50 (including VAT). These cover Business Routines, Programming Aids to help you make the most of your PET and some super games to play with it. Here are just a few examples.

MAILING LIST-£15. Stores and prints names and addresses; carries out labelling etc.

INVOICING—£20. Stores pricing information and prints numbered invoices. Handles differing VAT rates, and at least 50 items on 8k PETS; more with additional memory.

WORD PROCESSOR-£25. Composes, edits and prints letters, articles, leaflets etc. Script directives include line length, left margin, centering and skip. Edit commands allow user to insert, delete and move lines, change strings, save and load from cassette, move up and down, print and type. Addresses any RS-232 printer through special adaptor, available separately.

V.A.T. PACK—£17.50. Two programs, one for output VAT and one for input VAT. Allows data to be entered, processed and stored on tape. Information, including VAT return, can be displayed at any time. 'VAT SCHEME D' is also available for retailers, price £15.00.

STOCK CONTROL—£12. Stores up to 150 items per tape file, under stock number, description, suppliers name and address, and stock level. Auto re-order warning.

MERGE—£8. Joins any program or section to another.

PET BASIC TUTORIAL—£15. Let your PET teach you to program in BASIC. A complete course.

ASSEMBLER/EDITOR—£25. One and two pass Assemblers, Editor and Executor translates assembly language programs into machine code for direct execution.

MICROCHESS—£14. Play chess against PET. Excellent graphics. A superb piece of programming.

ELIZA/DOCTOR—£10. PE'I converses "intelligently" in this famous simulation of a consultation, with a psychiatrist.

PET WORKBOOKS—£15. Five workbooks provide a comprehensive introduction to PET programming. Includes many examples and exercises. Now Volume 6 available, price £3.00.

For further details of these and the other 110 programs in our free catalogue, complete the coupon or call us today.

We also accept credit card orders over the telephone.

MYPETINESat

COMING SOON Programs for Apple and TRS 80

56 Vices age Red Edglaston, Birningham Re a Services Report Ref. District Please ruan ne a 56 Vicatage Rd. Edghaston, Birninghan Bis MY DET HELDS FEED Dage diadouted DET MARINEEDS FEDING Please ush he ?

These

programs are also available from 125 dealers throughout the country

> Specialists in personal computer programs,

5-6 Vicarage Road, Edgbaston, Birmingham B15 3ES. Tel: 021-454 5348 Telex: 339396.

Petsoft A member of the ACT Computer Group. PET is the trade mark of Commodore



UK 50p US \$ 2.00

Vol. 2 No. 1 May 1979

Europe's first magazine for personal computers for home and business use

CONTENTS

ISSN: 0142 0232

PUBLISHER'S LETTER	7	SMART 1 Mike Dennis	
		A clever add-on	35
EDITORIAL	7		
		IN DEFENCE OF PET Tyrone Crudis	
LETTERS	9	Tyrone claims that this little computer has done him a power of good.	42
LETTERS	9	nim a power or good.	42
TIDBITS	12	ON THE LINE David Hebditch	
		Continuing the series on computers and personal	
		communications	47
THE FACES BEHIND THE PLACES	15		
		PCW OPEN PAGE Mike Lord	
PUBLISHING AND THE DAMNED John Kemp		The most popular page of its kind	49
The microprocessor: miracle or disaster?	17		
		MICROS AND SMALL BUSINESSES D.R. Worsley	
SMALL COMPUTERS FOR SMALL		Another sober assessment of the impact of small	E1
ORGANISATIONS Mervyn J. Axson.		computers on small businesses	51
First part of a user's practical application	19		
		TIDY IT UP 1. Addinsell	54
ON YOUR MARK,GET SET Clifford Clark		A TRS-80 renumbering program	
A diagnostic for the MK14	23	DARKINGONIC DEVAS O W. Redisere	
		PARKINSON'S REVAS D.W. Parkinson From object back to symbol	59
		1 Tolli object back to symbol	33
CHESS PROGRAMMING David Levy	25		
An international chess master's hints	25	MUGS AWAY Sheridan Williams	67
		Here's another excuse for going down to the pub	67
THE BUYER BITES BACK Brian W. Haines			200
PCW's Contribution to a sane dialogue between		STATPACK Colin Chatfield	70
seller and buyer	29		
		3D NOUGHTS AND CROSSES Steve Thomas	
THE SORCERER'S WAND Dr. R.J. Beynon		Another program for a very popular game	72
The wonderful wizard of Graph	31	Buzzwords and the Book Review page will appear	
		in the next issue.	
Editorial and Advertising Office:		Consultants	-
		John Coll, Mike Dennis, Neil Harrison, Charles Sweete	en
62A Westbourne Grove, London W2			
Phone: 01-229 5599 (Publisher)		Patrick Sutton, Michael James, R. W. Davy, David Hebo	arten
01-727 8758 (Editorial)		Sheridan Williams, Stephen Castell, Dr. D.J. Hand.	
01-229 5589 (Advertising & Subscriptions)			
Publisher:		Art: Sauveur Laurent Sant, Kathryn Hamme	
A Zgorelec		Secretarial:	
Editor:		Vanessa Blackburn Kiddle	
		Layout Consultant:	
Meyer N. Solomon		David G. McFarlane	
Editorial Assistant:			
David Bannister		PCW Photography: Yoshi Imamura, Peter McGee	
Policy Adviser:		Typesetting & Artwork: Gilfillan	
Peter Crofton-Sleigh, FRAS		Cover Photo: Kaveh Khan	

CONTRIBUTORS:

We welcome interesting articles written simply and clearly. You need not be a specialist to write for us. MS should not be more than 3000 words long, lines double spaced, with wide margins. Line drawings and photographs wherever possible. Enclose a stamped self-addressed envelope if you would like your article returned.

Manufacturers, suppliers and dealers are welcome to contribute technical articles, and send product information, but we are pledged to an independent viewpoint and will publish evaluations and reasoned criticism or praise, space permitting. Naturally there will be right of reply. Views expressed in articles are not necessarily those of Personal Computer World.

We may make arrangements to offer our readers products at special prices, for a limited period, in line withthe policy outlined above.

Published monthly by Intra Press, 62A Westbourne Grove, London W2. Phone 01-229 5599. Contents fully protected by copyright. All rights reserved. Subscription rates: Britain £8 for 12 issues. Prices include postage. USA — \$10 for six issues. \$20 for 12 issues. Continent and elsewhere £9.80 for twelve issues. Prices include postage. Printed by Keats Printing Limited, 12 Fouberts Place, London W1V 1HH. Sole UK Distributors Seymour Press Ltd., 334 Brixton Road, London S.W.9., England. Distribution to specialist shops by Intra Press.



Room PW

313 Kingston Road, Ilford, Essex, IG1 1PJ, England 01-553 1001

A COMPREHENSIVE SELECTION OF MICROCOMPUTER BOOKS AND MAGAZINES FOR THE HOBBYIST, EDUCATIONALIST, PROFESSIONAL AND RETAILER.

Introduction to Microcomputers:	
Vol 0: Beginners Book	£5.95
Vol 1: Basic Concepts	£6.30
Vol 2: Some Real Microprocessors (without binder)	£18.95
Vol 2: Some Real Microprocessors (with binder)	£24.70
Vol 3: Some Real Support Devices (without binder)	£11.95
Vol 3: Some Real Support Devices (with binder)	£17.70
Updating subscription (6 issues) for Vol 2	£18.95
Updating subscription (6 issues) for Vol 3	£18.95
Updating subscriptions for Vol 2 & 3	£30.00
1 Updating issue (specify for Vol 2 or 3)	£4.00
1 Binder (Specify for Vol 2 or 3)	£5.75

6800 Programming for Logic Design	£6.30
8080 Programming for Logic Design	£6.30
Z80 Programming for Logic Design	£6.30

	BASIC Computer Games	£5.50
,	What To Do After You Hit Return	£8.95
	8080 Galaxy Game	£7.95
	The Colossal Computer Cartoon Book	£3.95
	Computer Rage (A Board Game)	£6.95
	Artist and Computer	£3.95
	Games with a Pocket Calculator	£1.75
	Games, Tricks & Puzzles for a Hand Calculator	£2.49

Z80 Instruction Handbook	£2.95
8080 Programmers Pocket Guide	£1.95
8080 Hex Code Card	£1.95
8080 Octal Code Card	£1.95

Dr Dobbs Journal Vol 1	£10.00
Best of BYTE	£8.95
Scelbi BYTE Primer	£9.95
Best of Creative Computing Vol 1	£6.95
Best of Creative Computing Vol 2	£6.95
Best of MICRO	£5.50

8080A/8085 Assembly Language Programming	£6.45
6800 Assembly Language Programming	£6.45
8080 Software Gourmet Guide and Cookbook	£7.95
6800 Software Gourmet Guide and Cookbook	£7.95

Magazine Subscriptions:	UK	Overseas
	Price	Price
Subscriptions start within 3 weeks		1
MICRO-6502 Journal (12 issues)	£11.50	£12.50
Personal Computing (12 issues)	£16.00	£17.00
Interface Age (12 issues)	f20.00	£21.00
Dr Dobbs Journal (10 issues)	£13.00	£13.50
Computer Music Journal (4 issues)	£10.50	£11.00
People's Computers (6 issues)	£8.00	£8.50
BYTE (12 issues)	£21.00	£21.00
Creative Computing (12 issues)	£16.00	£16.50
Calculators and Computers (7 issues)	£10.00	£10.50
Kilobaud (12 issues)	£20.00	£21.00
73 (12 issues)	£20.00	£21.00

THIS LIST CANCELS ALL PREVIOUS PRICE LISTS: EFFECTIVE JANUARY 1979

Microprocessors from Chips to Systems	£7.95
Microprocessor Interfacing Techniques	£7.95
Z80 Microcomputer Handbook	£7.50
TV Typewriter Cookbook	£7.50
T.T.L. Cookbook	£7.50
CMOS Cookbook	£7.95
IC OP-AMP Cookbook	£9.50
RTL Cookbook	£4.25
IC Timer Cookbook	£7.50
The Cheap Video Cookbook	£4.30

Introduction to Personal and Business Computing	£4.95
Getting Involved with your Own Computer	£4.75
Your Home Computer	£5.95
How to Profit from Your Personal Computer	£5.50
Reference Book of Personal and Home Computing	£4.95
Hobby Computers are Here	£3.95
New Hobby Computers	£3.95
Understanding Microcomputers and Small Computer Systems	£7.95

Users Guide to North Star BASIC Instant BASIC	£10.00 £7.50
Basic BASIC	£6.50
Advanced BASIC	6.00
My Computer Likes Me When I Speak in BASIC	£2.75
Introduction to PASCAL	£3.95 £20.00
SCELBAL — High Level Language + Supplements	£20.00

£10.95
£10.95
£10.95

Basic Software Library:	
Vol 1: Business and Games Programs	£17.50
Vol 2: Maths, Engineering and Statistical Programs	£17.50
Vol 3: Advanced Business Programs	£26.95
Vol 4: General Purpose Programs	£7.95
Vol 5: Experimenters Programs	£7.95
Vol 6: Miniature Business System	£32.50
Vol 7: Chess/Medbil/Wdproc Programs	£26.95

Some Common BASIC Programs	£6.30
Computer Programs that Work (in BASIC)	£2.55
First Book Of KIM	£7.00

8080 Standard Monitor	£9.95
8080 Standard Editor	£9.95
8080 Standard Assembler	£9.95
Special Package: 8080 Assembler, Editor, Monitor	£20.00
Bar Code Loader for 6800, 8080, Z80 and 6502	£1.75
Tiny Assembler for 6800 Systems	£5.75

Magazine Back Issues:	
Micro-6502 Journal	£1.50
Personal Computing	£1.75
Interface Age	£2.25
ROM	£1.75
Dr Dobbs Journal	£1.75
Computer Music Journal	£2.75
People's Computers	£1.75
BYTE	£2.25
Creative Computing	£1.75
Calculators and Computers	£1.75
Kilobaud	£2.25
73	£2.25
Magazine Storage Box (Holds 12)	£1.25

DUE TO FLUCTUATIONS OF THE DOLLAR, PRICES SUBJECT TO CHANGE WITHOUT NOTICE.

HOW TO ORDER

Please note our prices include postage and packing, but not insurance, if wanted add 12p for every £10. of books ordered. Make cheques, PO's etc. payable to:-

L.P. Enterprises.

CREDIT CARDS accepted
BARCLAYCARD VISA / ACCESS DINERS CLUB / AMERICAN EXPRESS N.B. Diners Club orders cannot be accepted by telephone.

Phone: 01-553 1001 for Credit Card orders (24-hr answering service)

Send to address above All Orders must be Prepaid Indicate Payment Method: Total Enclosed £ My cheque, P.O., I.M.O. is enclosed in Sterling on U.K. Bank Charge to Barclaycard/Visa/Access/Diners/American Express Credit Card No Expiry Date POSTCODE

All publications are published in U.S.A. and shipped air-freight by L.P. Enterprises. In unusual cases, processing may exceed 30 days.

Prices subject to change without notice.

TRADE ENQUIRIES WELCOME

Editorial

Whose side are we on?

In our *Tidbits* and *Faces Behind the Places* pages, we put products and the people in the business in front of the reader's eye, to personalise and, quite frankly, to support and publicise computing in the home and small business.

In the Letters page, in articles on small business computing, and in articles like *The Buyer Bites Back*, we show that we do not wear rose-tinted spectacles.

Very plainly, we are on the highway of good sense and cooperation.

Acknowledgements, etc.

Photographs of those people at stands in "Faces Behind the Places" were taken at Microsystems '79, organised by *Iliffe Promotions*.

The article in **PCW**, January 1979, p.12, is by *Barry G. Woollard*, the one on p.19, same issue, by *Ron Wallace*.

Photographs of MK.17., p.25, **PCW** February 1979 is by

Photographs of MK.17., p.25, **PCW** February 1979 is by *Paul Bannon*. Also *Clifford Clark* has pointed out the following errors in the same article: Letter S = Figure 5 = 6D. Letter Z = Figure 2 = 5B, figure 2 (Diagnostic Program) — KEY DOWN 7F, BF, EF, DF.

In March (Vol. 1, No. 11). "Turning the Tables".Incorrect listing. Corrections: INT; =; STO 0; X; 12; +; 1; = ; int; STO1; INV SUBB

MINE FIELD listing March Issue line 650; end of line should read — 'goto 1070'

NORTH STAR COMPATIBLE SOFTWARE

BYTE SHOP OF WESTMINSTER

NORTHSHARE North Star BASIC time sharing package £37.00

The NORTHSHARE system allows you to make much better use of your 8080 or Z80 CPU by allowing you to connect two to four terminals to your system and running North Star BASIC in a timesharing mode. Each terminal shares the same copy of BASIC simultaneously; but independent of the other user(s). All book-keeping is done by a separate task supervisor.

ALLEN ASHLEY ENTERPRISES

PDS Program Development System for 8080 or Z80 computers . . £75.00 PDS is an exceptionally powerful assembly language development package. PDS includes a unified assembler/editor, a macro assembler with a relocating linking leader, a string-oriented text editor and trace debugger/disassembler. PDS supports full Z80 code favouring the Intel instruction mnemonics, treating the Z80 superset as a logical and syntactical extension.

NORTH STAR SOFTWARE EXCHANGE

NSSE1 Six games plus four utility programs £ 6.00
Games: Chomp, Lunar, Slots, Match, Startrek and Wumpus.
Utilities: Memory 16, Memory 24, Memory 32 and Defunct.

NSSE2 Assortment of utility programs £ 6.00
Utilities: File, Heaps, TST16K Compact, Hexdec, Memset, Filedit, Memrymap, Sort and Alphsort.

NSSE3 This disk is entirely devoted to the Guess game £ 6.00

Matrix Multiplication, Matrix Inversion and Gaussian Elimination.

NSSE5 Complete assembler source code for the PILOT system . . £ 6.00

The above programs have been certified by their contributors as being in the public domain. Neither North Star Computers Inc. or Interam Computer Systems Ltd. make any claim or offer any warranty that the programs are correct or suitable for any purpose. The set of eight diskettes containing software is priced at

Games: Othello, Zoo, Hamurabi, Gunner, CIBM, Trek 16K.

DIGITAL RESEARCH

CP/M* with Horizon customisation
CP/M is a proprietary general-purpose operating system for
Intel 8080 or Zilog Z-80 microcomputer systems. CP/M's
basic facilities include dynamic file management, a fast
assembler, a general purpose text editor and an advanced

The above software is supplied on 5.25" diskettes, Prices are exclusive of V.A.T. and postage. A 5% discount is applicable for cash with order.

Please enquire for details of other North Star compatible software available. 01-834 0261/2733

INTERAM Computer Systems Ltd. 59 Moreton St. Victoria, London SW1

INTERAM

£35.00

£90.00

FUBLISHER'S ETTER

Dear Reader.

We are thinking of taking a party of at least fifty people to visit one of the best American Shows - the National Computer Conference & Personal Computing Festival, being held in New York on June 4 - 7 this year. The plan is to charter a plane and hotel accommodation at a rate below that which an individual would have to pay. Everything depends on how many people respond, and how soon. If you're interested, send a letter to me at my office at 62A Westbourne Grove, London W2.

I did ask you to watch this space!

Subscriptions

When PCW started publication, we had a special six-issue offer. When these subscriptions expired, we sent out reminders.

The renewal rate was 70%!

PCW reader loyalty is becoming a byword in publishing. If you're having difficulty in obtaining PCW at your newsagent, take our subscription. You can find the details at the foot of P.3.

NORTH STAR HARDW	ARE	
	Ass.	Kit
HORIZON-0-0K	£ 650.00	£ 475.00
HORIZON-1-32K	£1445.00	£1125.00
HORIZON-2-16K	£1575.00	£1245.00
HORIZON-2-32K	£1755.00	£1375.00
Z80A Processor board	£ 175.00	£ 145.00
Hardware floating point board	£ 215.00	n/a
16K Dynamic RAM board (200ns access time)	£ 275.00	£ 225.00
32K Dynamic RAM board (200ns access time)	£ 425.00	£ 375.00
HRZ-S10 Serial port	£ 45.00	£ 29.00
HRZ-P10 Parallel port	£ 45.00	£ 29.00
north Star compatible diskettes	£ 3.00	n/a
OTHER MANUFACTURERS		
Cromemco TU-ART I/O card	£ 180.00	£ 130.00
Heuristics model 20S Speech recognition card	£ 145.00	n/a
Heuristics model 50 Speech recognition card	£ 225.00	n/a
George Morrow 8080A CPU/Front panel	£ 195.00	£ 175.00
Parasitic Engineering Equinox 100	£ 675.00	n/a
Parasitic Engineering Equinox	£ 495.00	n/a
Amp S-100 Bus compatible edge connectors	n/a	£ 3.25
All the above prices are exclusive of V.A.T. and	carriage, and a	re correct at

All the above prices are exclusive of V.A.T. and carriage, and are correct at time of going to press. A 5% discount is applicable for cash with order. Attractive OEM and Educational discounts available. Please send large S.A.E. for details.

PERSONAL COMPUTER SERVICE FROM INTERAM .

A repair service is available on most S-100 Bus compatible products. Please write or telephone detailing problem(s) and equipment, and we will try our best to repair your goods. Subject to availability of spare parts, documentation and sufficient time. Before carrying out any work we will give you an estimate for the cost of repair.

01-834 0261/2733

INTERAM Computer Systems Ltd. 59 Moreton St. Victoria, London SW1

INTERAM

IENTIFIC

Microcomputers from the world's largest full-line manufacturer



The C2-4P Mini Floppy

20K RAM Basic + Assembler Personal, Games, Small **Business & Educational Disks** 90K Mini Floppy Storage Printer Interface OS 65D V·30 Operating System Only £1595.00 Complete + VAT.

Economic expandable systems with good disk based software, available now.

> See your nearest dealer for full price list and catalogue.



Abacus Computers Limited

62 New Cavendish Street London W1 Tel: 01-580 8841

Mutek

Quarry Hill, Box Corsham Wiltshire SM4 9HT Tel: 0225-743289

Other systems available include the C3 OEM with 32K RAM, 512K of disk storage and BASIC as standard, £2950.00 + VAT. (FORTRAN and COBOL available as extras.) All dealer enquiries direct to Abacus Computers Limited.

Thames Personal Computers

13 Wilmot Way Camberley Surrey Tel: 0276-27860
Linn Products

235 Drakemire Drive Castlemilk Glasgow

G45 95Z Scotland Tel: 041-634 3860

U MicrocomputersPO Box 24 Northwich
Cheshire CW8 1RS Tel: 0606-75627

etters

PUZZLE DAZZLE — No. 3
My last puzzle (PCW Nov 78) was purely academic. This one is of important practical value and to some extent reveals a weakness of many microprocessor designs.

Using the 8080 for illustration, if one wishes to pass control to a label ALTB if the contents of the accumulator A are less than the contents of B where A and B contain unsigned numbers one merely writes

CMP B ; Compare A with B i.e. set the flags to the

result A-B

JC ALTB; ; Jump if A<B i.e. if carry flag set.

If however, A and B are regarded as signed numbers this does not The problem is: produce minimum code for an 8080 (or Z80 if it helps) that sets or resets one of the flags if and only if the contents of A are less than B, where A and B are signed numbers. A,B and all the other registers must keep their original values and only the stack memory may be used for temporary storage. My own solution, in 9 bytes, is enclosed.

David C. Broughton

38 Westbury Road, Northwood, Middlesex, HA6 3BX.

PCW Readers, send your solutions to David Broughton. First three correct solutions receive £5 each. Result of Puzzle Dazzle No. 2 in next issue PCW

The Tea-break to terminate further correspondence

With reference to Mr. I.W. Morrison's letter in the March issue of P.C.W., I find that my tea-break is a mere 26 seconds, just enough to stir my tea! Seriously, though, I have tackled the problem in what appears to be a different way. The program takes 48 steps on my PR 100, and takes, to find the square root of 99,999, just 26 seconds. This program also uses the Newton-Raphson method and is more accurate than my square root key! Stephen Gwilliam (14)

22 Manning Road, DROITWICH, Worcs.

The Case of the Missing N

In the Contents of your February 1979 issue, you announce an article "THE BYTE CONSERVER . . . 49", but on page 49 the article is headed "THE BYTE COSERVER." Well, I suppose that's one way of doing it.

On a more serious note, may we have a "Diary" feature in PCW - forthcoming exhibitions, conferences etc? I only know of the existence of Microsystems 79 because of a passing reference (with no dates) in the February "Publisher's Letter". Thanks to the helpfulness of your staff when I telephoned, I discovered it is actually on today. Otherwise I should almost certainly have missed it.

E.W. Huggins.

1 Hampden Close, Grays Park Road, Stoke Poges, Bucks. SL2 4JF PCW A large list of exhibitions will be published in the next issue. PCW

Will the computer of the future be made of Jello?

The front cover of the March issue (deliberately or by inadvertence?) produced a rather disconcerting optical illusion for the early-morning reader-in-bed: if you shake the magazine around a little in a dim light, the green letters "On The Line" seem to wiggle around on the page, like a bit of lime Jello – presumably the eyes fix on the black "unravelling" and blue "Minefield".

Langdon Proctor

Johannesvej 26, 2920 Charlottenlund, Danmark.

PCW The ultimate compliment to a magazine - bedtime reading.

A rash of designs?

I feel I must comment on Mr. B.A. Martin's letter in your February issue. In it Mr. Martin says that he would like to see a Z80 based system with an 80 characters per line TV modulated output. The bandwidth restriction when putting characters on a TV screen is not at the modulator (as suggested by Mr. Martin) but is instead at the i.f. stage. The simple solution to this is to obtain a second hand TV set and bypass the i.f. stage feeding the signal from the computer's display board directly into the video stage of the TV set. This can be dangerous due to the high voltages present in a TV set and therefore should only be carried out by someone with TV experience. Your local TV repair shop will probably be able to help with this modification.

The choice of the Z80 for a home system at this time is perhaps a little rash because of the range of 16 bit processors making their appearance. A better choice would probably be the Z8000 which is due to be available in the next few months. This processor has such features as sixteen general purpose 16 bit registers, 32 bit manipulations and calculations (including multiplication and division) and eight different addressing modes. Furthermore 8080 and Z80 programs are easily adapted

to work on the Z8000.

Perhaps the letters pages of PCW could act as the centre in which the specifications for a personal computer of the next

few years are drawn up by collating readers' personal opinions and suggestions.

P.F.T. Tilsley,

51, Atherstone Rd., Loughborough, Leics. LE11 2SH. PCW Good idea - but space is at a premium PCW

A micro mystery

I own a NASCOM 1 which has the B.BUG on board. Accidently I discovered that it was possible to store and retrieve text but, from a limited amount of memory.

Mr. K.S. Swainson.

9 Brayton Crescent, Highbury Vale Estate, Bulwell, Nottingham NG6 9DZ Telephone: (0602) 751742

PCW So far, the writer has been unable to unravel this mystery and appeals to readers for help PCW

And Babbage begat . .

Could I make an appeal for co-operation on a project through your magazine? I am, as an amateur genealogist, working in some of my spare time on transcribing and indexing source material. The indexing system which I have used involves copying the relevant information on to slips which are subsequently sorted into alphabetical order and then typed out. Clearly a laborious process in these days of personal computers! I am currently working on the surname index of the 1851 census of various North Devon parishes and the population of these places varies from a few hundred to about five thousand, although I do know of others who are working on indexes for cities which are clearly much larger.

Would any of your readers who have a microcomputer with sufficient storage and printing facilities be interested in helping? Clearly somebody living in or near West London would be most convenient, but I will answer any letters which are sent to me at

my address

David M. Squire, 6 Downside Crescent, London W13 0BQ.

FERMAT'S LAST THEOREM - YOU HAVE BEEN WARNED!

D.C. Chown refers to "the enormous problem of finding integral solutions of $x^n + y^n = c^n$ ", PCW March 1979. I hope that the following notes will prevent readers from many hours of fruitless experimentation.

Conjecture: $x^n + y^n = z^n$ has no solutions in integers other

than those for which xyz = 0.

It is shown in Chapter 29 of Diophantine Equations, L.J. Mordell, Academic Press 1970 that only prime values, p, of the exponent need be considered.

J.L. Selfridge, C.A. Nicol and H.S. Vandiver. Proc. Nat. Acad. U.S.A. 41(1955), 970-973 gave a proof for p < 4002; this was extended by J.L. Selfridge and B.W. Pollack, Notices Amer. Math. Soc. 11 (1967), 97 (Abstract 608-138) to p < 25000.

There have certainly been extensions of these theoretical results over the past twelve years, so experimentation is unlikely to be valuable.

M.R. Mudge, Lecturer — Department of Mathematics, The University of Aston in Birmingham.

Ah, the miseries of miskeying!

I have only recently been seduced into the computer sphere and therefore I am a little behind in my reading. An interesting article in the July '78 issue of PCW on Pseudo-Random Number generation by C. CLARK has prompted me to write concerning miskeying either within the infinite loop or within certain other programs after interruption.

Anyone using the Sinclair Cambridge Programmable for statistical calculations will know the anguish of miskeying that results in a blank display that refuses to reappear unless the calculator is turned off and on again. After many such errors on my part I decided to indulge in one of my many vices, to whit,

press every key in sight and see what happens!

Please find attached therefore a table containing some new interrupts to be used in event of miskeying after normal interruption. I say some new interrupts, because the more I play around with the calculator (and I can hear the purists yelling 'Press more than one key at a time?!!!') the more interrupts there appear to be. For example, if the interrupt (+) key followed by 1 is pressed, and the display goes blank, either (—) or (7,8 and + simultaneously) or (1,2, and — simultaneously) will restore the status quo — provided the correct keys are pressed subsequently, i.e., C/CE and whatever is instructed.

I have had great fun designing perfectly useless programs for my SCP, including one which enables long division to be carried out to the nth decimal place, and hope soon to own a simple

computing system, finances permitting.

Although much of what I read in PCW is above my head (Chris Ward, I know how you feel) I still enjoy what I can understand; roll on the publication of PCW's own dictionary!

The normal interrupt key is the division (+) key. If any key other than C/CE or O is then pressed, the display goes blank, and the program enters a loop which, in all but two cases, cannot be interrupted. The exceptions are marked 'unchanged' in the table; this means that the normal interrupt is still operative.

Key Pressed in Error	Alternative Interrupt		
0	Equivalent to pressing C/CE		
1	_		
2	Unchanged		
3	+		
4	x		
5	4,5 and x pressed simul-		
	taneously		
6	=		
7			
8	Unchanged		
9	+, but hold the key down		
	until display reappears		
*/EE/-	×		
	=		

More interrupts do exist, but they appear to become more complex; these are the simplest alternatives I can find.

Peter G.Q. Brooks

20, Brasenose Driftway, Cowley, Oxford OX4 2QX

An offer young people shouldn't refuse

I am a keen computer enthusiast and an avid reader of your fine magazine. I own a Science of Cambridge MK14 and I was wondering whether any other *young* computer hobbyists would like to get together with me in the hope of forming some kind of Organisation.

The organisation I had in mind would be run through the post and telephone and would be an exchange of ideas in both the hardware and software fields. I have access to adequate printing facilities and I know B.A.S.I.C.

Nigel Sutcliffe (Age 16)

1 Suncliffe Road, Higher Reedley, Near Burnley, Lancashire.

Texas Story

I find the letter from L.R. Carter (January '79) a little hard to believe. I ran a program for the "square roots by addition" algorithm on my TI 58 for square root 99999. It took only 4 min 21 sec to evaluate. Even at six digit level (square root 999999) run time is only 14 minutes.

Furthermore, since the loop of this program is traversed 317 times for square root 99999, his calculator is taking approximately 37 seconds per loop, which for a thirty step program is more than 1 second per step — hardly a practical running speed. If the timing given is correct perhaps someone could explain why there is such a disparity in the speeds of two programmables of the same make and approximately the same vintage.

On a different subject, TI 58/59 owners may be interested to know that the Dsz instruction may be used on any data registers, not just memories 0-9 as stated in the manual. To do this it is necessary to substitute whichever key or 2nd function has the same op-code as the required memory address. For those addresses for which there is no equivalent code, e.g. 21, it is necessary to use the sequence Dsz STO nn (where nn is the required address), then backstep to delete the STO.

Paul Kelly, 63 Corona Road, Lee, Lewisham, London, SE12 9LU

R.E.L. Ferguson replies

Several readers have written to comment on my article, 'An Agile Algorithm', which appeared in the November issue. I appreciate the humour in the letters of Mr. Carter and Mr. Morrison and the efficiency of Mr. Marsh's algorithm, but it

occurred to me that all three may have missed the point of the program. This was expressed in the first sentence which indicated that the only operation used throughout was addition, allowing an awkward calculation to be undertaken without multiplication and division sub-routines. Even the more logical approach of subtraction was rejected, as this required extra corrections of the 'decimal adjust' instruction for working in BCD.

Mr. Marsh's system (very similar to 'square root by long division', which used to be part of the arithmetic syllabus) requires subtraction and multiplication; the latter could of course be reduced to a 'shift' operation since it only involves powers of ten.

The program made no attempt to rival the Newton-Raphson iteration, which offers both speed and accuracy. Rather was it an exercise in 'applied maths', the idea originating some years ago in the School Computer Society. Using decade counters and some TTL gates a piece of hardware was built which produced (very slowly!) a two-digit root by subtracting the odd numbers. On acquiring our own micro it was suggested that the same method be tried, using software. We were all surprised to find how FAST it was!

R.E.L. Ferguson,

Cults Academy, Cults, Aberdeen AB1 9SA.

Square Roots

Concerning the square root algorithm given by Mr. Marsh in your March issue, you may be interested to know that it is essentially identical in the way which I was taught to find square roots using an abacus some 18 years ago. Although I don't remember the details, there is a similar method for finding cube roots, involving the use of another register. A good abacus instruction book may give the method.

R.F. Berthelsdorf,

59 Stoke Fields, Guildford, Surrey. GU1 4LT.

Making the Conserver Compatible

Your article, *The Byte Conserver*, by Graham Trott in the February issue, would have done well to point out that users of SWATBUG or SMARTBUG would need to modify the BADDR routine. Although this is MIKBUG compatible, at address E047, XHI is stored at A000 and XLOW at A0.0E. Unless line IC39 is changed to 'CE A0 0D', the start address will always be 'OONSB'.

Otherwise very good.

J.D. Mittell, Chemical Crystallography Laboratory, 9 Parks Road, Oxford OX1 3PD.

Every house should have one - but for what?

I have been reading your magazine since last Autumn. Writers keep using this expression "Home Computing", but no-one seems to have properly thought out what a home needs a computer for. A lot of what we are offered are either business applications, or else all those silly games.

May I suggest:

- a home computer should be designed to be left running all the time,
- ii) it should have a teletext decoder (could this be just software?)
- iii) there should be a range of cheap, sinple peripheral gadgets so that the computer can run the central heating, administer fire and burglar alarms, log the telephone calls and so on.

This way it can really be a home computer and not a toy computer.

D. Simpson

64 Cromwell Road, Stretford, Manchester 32.



TRS80 SPECIALISTS

BUSINESS SYSTEMS MAINTENANCE CONTRACTS Hardware Software

	£ p
TRS-80 Level 2 16K	665:00
Expansion Interface 16K	325:00
Expansion Interface 32K	435:00
TRS-80 Printer (friction)	790:00
Teletype 43 for Pet or TRS-80	875:00
RS-232-D Interface	45:00
Memory Expansion Kit	76.60
Electric Pencil	68.00

Prices exclude VAT and P&P





118 Wandsworth High Street, London SW18 Tel: 01-870 4805 Telex: 8813089 (Interprem) Send stamped addressed envelope for complete price list including discount books.

EGNINOX 300

A powerful multi-user multi-tasking multi-language

16-bit microcomputer time-sharing system

supporting

- * BASIC
- * LISP
- * PASCAL
- * Floppy discs
- * Hard discs

including a powerful Text Formatter, Assembly Language Development System and disc-based Sort utilities.

Priced from under £5,000

Write or phone for further information

EQUINOX COMPUTER SYSTEMS LTD 16 Anning Street,

> New Inn Yard London E.C.2. (Tel: 01-739 2387/8/9)

TRANDAM

The exciting new TRITON Personal Computer

BASIC IN ROM: a powerful 2k Tiny BASIC resident on board, makes Triton unique, easy to use and versatile.

GRAPHICS: 64 Graphic characters as well as full alpha numerics.

SINGLE BOARD: Holds up to 8k of memory, 4k RAM and 4k ROM, supplied with 3k ROM and 2k RAM.

MEMORY MAPPING: 2 mode VDU, I/O or memory mapped for animated graphics.

CASSETTE INTERFACE: crystal controlled Modem tape I/O with auto start/stop + "named" file search

UHF TV INTERFACE: On board uhf modulator, plugs into TV aerial socket.

Transam Components Ltd., 12 Chapel Street, London NW1. Tel: 01-402 8137

comes complete with keyboard, case, full power supply, quality through hole plated PCB. Full (118 page) instruction manual. A powerful 1k Monitor + 2k Tiny Basic in Eprom all IC sockets. All components can be bought separately, so you can start construction on a low budget. Full details of prices and discounts are shown in our new 1979 catalogue.

EXPANSION BOARDS

MOTHERBOARD - 8 Slot

A new 8 Slot Triton Motherboard is now available based on Eurobus. It allows easy expansion and has its own meaty power supply.

8K STATIC RAM

Eurocard Size (160 x 100mm) 8k Static Ram fully buffered, on board regulation & Decoding: uses 4K (1k x 4) Static Rams. Just plugs into Motherboard for memory expansion.

8K EPROM BOARD

Designed to take 8 x 2708 Eproms



on the Triton Bus. Don't forget our programming service!

TRITON KIT			£2	286
MOTHERBOARD KIT			£	50
8K RAM CARD			£	97
8K EPROM CARD KIT			£	97

All Prices Exclude VAT @ 8%. 118 page manual including p&p £5.70; full details in catalogue 30p + sae. Access & Barclaycard orders accepted.

Bits PRODUCTS COMPANY NEWS ..

Microdigital of Liverpool keeps making news. It has now announced Microdigital (Hire) Ltd., which has been set up to hire out Apples, Sorcerers, Pets, TRS-80s and (possibly) the

Microdigital found the best man to head the hire company in the person of Mike Maughan, who was once the NW technical representative of a large company. Mike has been given autonomy, makes his own decisions, and turned down a five figure salary to head the new division.



Mike Maughan of Microdigital (Hire) Ltd.

The hire company aims to serve an area within a fifty mile radius of Liverpool. The estimate is that "there's enough business to keep us busy for a while". For a one day hire or less, customers have to collect. For weekly hire, systems can be delivered.

One motive for hiring out machines was to give people a genuine chance for hands-on experience. Sales of systems might be delayed as a result, but Bruce Everiss, principal of Microdigital, feels that this is more than compensated for by long range customer satisfaction. "We aim to be as flexible as possible. We are offering a service, and that means the customer is always right".

Enquiries to:

Mike Maughan at Microdigital (Hire) Ltd., 25 Brunswick Street, Liverpool L2 0BJ. Tel: 051 236 0707.

Small Software House

Tridata Micros Limited specialises in low cost Commercial packages such as sales ledger and purchase ledger, payroll, stock control and any tailored software requirements for the small businessman. It states that, subject to the needs of individual clients, the average cost of these packages is £500.

Tridata also have an advisory service for intending users in the small business and technical applications field.

The staff at Tridata is fully engaged in the business - and includes three working Directors. Enquiries to:

TRIDATA Micros Ltd., 81 Grange Way, Rushden, Northants N10 9EW. Tel: (093 34) 53105/59678

Megapalm open to enquiries

New company Megapalm produces and sells software for the Pet. Its director is J.R. Mace, a qualified accountant and Senior Lecturer in the Department of Accounting and Finance at the University of Lancaster.

Packages are specialised for accounting and finance. Current offer is an Incomplete Records Accounting System for accounting firms in public practice. Enquiries to: J.R. Mace.

Downderry, Halton Road, Nether Kellet, Carnforth, Lancashire, LA6 1EU

Retailing the Microcomputer

An international study of the problems and opportunities in the retailing of microcomputers by non-specialist electrical retailers is being carried out by Allteck (Technology Initiatives) Ltd., of 55/58 Pall Mall, London S.W.1. Tel: 01-839 3143. The research is to be carried out in Japan, North America and the EEC countries including the United Kingdom.

Contact: Peter Matthews.

New Software House's payroll package

Compsoft Ltd., specialises in MITS Extended Basic running on 8080 and Z80 based processors. It has developed a "general purpose, comprehensive" payroll system. The eight main features listed are indeed impressive. Two of them are: payments may be accumulated by department, pay point, cost code and job; up to 26 adjustment codes may be supplied per payroll. These may be applied to the whole payroll, an individual until further notice, or to an individual for any one period. Reducing balances may be supplied and payment ceases on a zero balance.

The one off price for the package is £600 including payslip format modification. A £50 p.a. maintenance contract covers the user against statutory changes and brings, free, improvements in the basic system.

Full details from:

P.N. Horgan,

Compsoft Ltd., Old Manor Farm, Chilworth, Guildford, Surrey. Tel: (0483) 39665



This word processing machine, the TES 401, is to be marketed by British Olivetti through a selected dealer network. It is meant for the Secretary's desk, and is basically a microprocessor controlled programmable electronic typewriter. Prints at 350 words per minute, with changeable typeface. Stores 7,500 characters; above this storage is available on an erasable magnetic minidisk; there is a plasma display.

Full details from:

Jeremy Biggs.

British Olivetti Limited, 30 Berkeley Square, London W1. Tel: 01-629 8807 Ext. 121.

Fringe Benefits

Peripheral Hardware specialises, as its name implies, in peripherals. A recent press release emphasises the advantages it offers. and gains, through specialisation. It has come up with a combination of a dumb VDU (Lear Siegler ADM 3A, "rugged, convenient, compact") and the SCT High Speed Rotary Printer (output of 2200 characters/sec, "up to the standard of those costing ten times as much"). Price is £1395. The combination gets a full screen of data (24 lines x 80 characters) printed in under one second.

Full details from:

Keith Searle,

Peripheral Hardware, Link House, Pool Close, West Molesley, Surrey. Tel: 01-941 4806

A magnificent monitor manual

A.J. Harding of Bexhill offers a Monitor (Version 3) TRS-80 monitor program written by Hubert S. Howe Jr.

A free and exceptionally well written manual comes with the Monitor 3 TRS-80 monitor program. Details of the Monitor 3 program from:

A.J. Harding, 28 Collington Ave., Bexhill-on-Sea, East Sussex. Tel: 0424 220391

Intel Extends

Intel has well developed systems in its Intellec range. Now it has introduced a Disc Extended BASIC Interpreter for Intellec discbased systems of 48K read/write memory and the ISIS-11 operating system (Version 3.4 upward).

The Interpreter is known as BASIC-80 and has a list of features and a manual one would expect from a company of Intel's standing.

Full details from:

Intel Corporation (UK) Ltd.,

4 Between Towns Road, Cowley, Oxford OX4 3NB.

Tel: (0865) 771431 Telex: 837203

The right kind of GBH

GBH Data Services Ltd., has a highly experienced staff in data processing, strict professional control of its own work, and states that customer satisfaction is highly important to it. It can 'produce software packages suited to requirements, and on time". It quotes without cost or obligation.

Address is:


GBH Data Services Ltd.,

Dumfries Chambers, 91 St Mary Street, Cardiff, CF1 1JY

Tel: (0222) 561807

Microcomputers made to a new Image

Image Data, a British owned company, has opened headquarters and a manufacturing facility in Bristol. It has its own-design microcomputer, the Image Data 8, built around a modular processor based on the 114mm edge connector, a 43/86 way bus structure, and can be configured around a Motorola 6802 and Intel 8085 (capable of being co-resident). Other PCB boards offer features such as RAM in 4K and 8K byte units, CRT display, keyboard, teletype I/O cassette from 2400 to 300 bits/sec, lineprinter output.



Full details are available from: H.P. James, Image Data Products Ltd. 1-4 Portland Square, Bristol BS2 8RR. Tel: 0272-40248/9

(PCW The background to this press release is interesting. The fathers of the City of Bristol strained every nerve to obtain Image Data for their City. Their success is reflected in Image Data's satisfaction. Congratulations to the City Council's Industrial Development Unit **PCW**)

More about Etcetera

T & V Johnson (Microcomputers Etc. Ltd) say their trade has been increasing at 20% per month. Customers are educational establishments, hobbyists, scientific entrepreneurs, small busi-

nessmen, Industry etc.
Their range now includes the Sorcerer, ITT 2020, PET, Jade, Micropolis, Shugart . . . etc. Hardware developments include add-ons, and interfaces, designed by the Technical Director, Dr. R.V. King, for the Pet and TRS-80. Software includes accounts packages for the TRS-80 . . . etc.

Full details from:

TVJ Microcomputers Etc., 165 London Road, Camberley, Surrey. Tel: 0276 62506

DEC - Digital Education Courses!

Digital Equipment Company now states it is able to give courses for people in organisations who are "upgrading or purchasing a computer for the first time". Courses are for beginners as well as those with previous experience.


DEC recently opened a training centre in Manchester, and says courses are immediately available.

For full details, organisations should contact: Gerry Dabney, Training, DEC Ltd., Fountain House, The Bulls Centre, Reading, Berks.

Tel: (0734) 583555

Swedish System

The DataBoard 4680 is a microcomputer system for OEM (Original Equipment Manufacturers) and End-users. There are more than 60 boards available, of which 40 are interface boards. Boards are designed to accept, without modification, any one of the Z80, 8080, 2650 (from Signetics), 6502 and 6802 mpus.




Features are numerous, including Colour-Video RAM "fully Viewdata compatible" with support commands in BASIC. Can be expanded to a development system. Software is detailed and versatile. High Level Languages: A 24K, two-pass Basic, a true resident FORTRAN compiler, a PASCAL compiler.

Full details from: Bengt E.B. Svensson,

Sattco AB, Dal vagen 10, 171 36 Solna, Sweden. Phone 08-83 02 80. Telex: 11588

DIGITAL DESIGN GRAPHICS SYSTEM INCLUDES REFRESH MEMORY



The ALT-256**2, a 256 x 256 high resolution graphics device, plugs directly into Altair, Imsai or similar S-100 bus computers. The card contains all interface electronics, a TV sync generator and 65,536 x 1 bit refresh memory. Because of the built-in refresh memory, no CPU time is required to refresh the screen. The composite video signal output connects to any TV monitor or the video portion of a TV set. The ALT-256**2 board occupies a single S-100 bus slot and requires 4 output ports and 1 input port. Multiple ALT-256**2 cards combine to form graphic systems with grey scale or colour capability.

Graphics boards are also available for Intel SBC80, PDP11, LSI11, and Motorola Exorciser busses with resolutions up to 1024 points. For further details of these and many other Matrox display devices contact:

SHELTON INSTRUMENTS LTD.,

22/24 COPENHAGEN STREET, LONDON, N1 0HD.

Telephone: 01-278 6273

Newbear's New Bare Board: The Leader SS-50 8K RAM Board

NewBear Computing Store announce the availability of a new SS-50 bus compatible bare board. The board is thus designed to operate with the same bus architecture as that employed by the MSI-6800 or SWTP 6800 computer systems. This new product has gold plating not only on the edge connectors but over the entire board.

A complete 8K RAM kit based on this board will be available in the near future. The bare board is priced at £25 plus 8% VAT. Full details available from NewBear.

Contact: - Jon Day, NewBear Computing Store, 7 Bone Lane, Newbury, Berkshire RG14 5SH. Telephone: Newbury (0635) 49223



Interior of long established Byte Shop at Gants Hill, Ilford, Essex.



The new Byte Shop in Tottenham Court Road, London, with its first customer, John Andrews (Senior Course Tutor at the nearby London College of Data Processing).



Ithaca Audio products: among dealers in this country are Comp and Newbear Computing Store.



Over 60 stands have already been taken for The Great British Electronics Bazaar, due to take place at Alexandra Palace on June 28, 29 and 30th. A further 28 stands have been tentatively booked. Those already committed include both large and small companies and organisations. Personal Computer World will be there, at Stand 31.



The Northend Keyboard, by Northend Office Supplies,

end", Mill Lane, Kelveton Hatch, Nr. Brentwood, Essex. The QWERTY keyboard can be attached to the PET, requires no electrical modifications, and includes six Pet control keys with their related shift key. The control keys are in a contrasting colour.

You can bank on it

Micro-Computing in the Banking World has "finally arrived with the advent of the Micro-Currency Dealer".

Micro Software Systems of Stanford-le-hope, "being aware of the delays and frustration of main-frame data processing", have developed a real-time system to give same day results of foreign exchange dealings, "this giving the department Manager the information he requires to run his section efficiently'

After six months intensive trials in an International Swiss Bank Micro Software Systems feel satisfied that this suite of Programs along with its desk-top computer (the Compucorp 625) is now ready for release to the financial world.

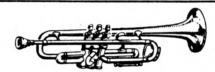
Contact: Micro Software Systems, 3, Stanhope House, Stanford High Street, Stanford-le-hope, Essex. Tel: 03756 - 41991/2

Maintaining a high profile

Rostronics, TRS-80 specialists, have grasped the simple but effective idea that business is generated and retained if customers are offered round-the-clock maintenance contracts. Beginners in small business computing have the option of seeing demonstrations "live" at the company's computer centre and receive advice. They are not only sold hardware but can order business packages "bespoke". Rostronics are at: 118 Wandsworth High Street, London SW18.

Tel: 01-870 4805. Telex: 8813089 (Interprem)

The 'Spelling B' electronic learning aid from Texas Instruments. This uses word/picture association techniques to help children progress in spelling.



TRUMPET, VOLUNTARY

Responding to TIDBITS information or an advertisement? Say you saw it in PCW Blow your own trumpet. Mention your magazine.



the Faces Behind the Places

Photographs by Yoshi Imamura



Richard Hinton (foreground) and David Goadby of SEED, a company of vast experience. Richard Hinton looks after marketing, and David Goadby contributes his years of experience at IBM and almost unrivalled hardware knowledge. He is a PCW author (Vol 1, No. 3), a speaker at the Conference at the PCW. Show, and has another article coming up in PCW. SEED deal in the Midwest Scientific Instruments (MSI) 6800 systems and are at Brownhills, Walsall. Tel: Brownhills 4321



John Lamb, Marketing Director of Comart. A shrewd and know-ledgeable man, who, together with David Broad (Managing Director), is taking Comart steadily upmarket. Comart's range of products on offer is very wide indeed. It deals in the Cromemco and the Sol. In line with the quality of the computers, the software is extensive and includes Fortran, and Cobol. Comart are at PO Box 2, St. Neots, Cambridgeshire, PE19 4NY. Tel: (0480) 215 005.



Mike Sterland of Personal Computers Limited with friends (his staff). Under Mike, the Apple II has turned into a star, with numerous TV appearances. The Apple II is perhaps the most colourful of small computers and must be one of the few status symbols with usefulness to match. Well supported by its distributor and dealers. Documentation is good and getting better. Personal Computers is at 194-200 Bishopsgate, London, EC2. Tel: 01-283 3391



From left to right, Alan Barton, Dr Roy King, Terry Johnson and Steven Johnson, the directors of T. & V. Johnson (Microcomputers Etc.) Ltd. Trading as TVJ MICROCOMPUTERS ETC, they are currently retailing a very wide range of microcomputer hardware and software from their new showrooms at 165 London Road, Camberley, Surrey.

In Dr. King, TVJ have a innovative designer who was formerly at Tandy. To be an entrepreneur means issuing orders to yourself to get in and do it. There are four entrepreneurs at TVJ.

■ apple IEM/MICRODIGITAL

JOIN THE MICROCOMPUTER REVOLUTION BY BUYING THE BEST APPLE PLUGS INTO A DOMESTIC TELEVISION AND CASSETTE RECORDER TO MAKE A POWERFUL, EASY TO USE COMPUTER SYSTEM



- A fast powerful integer BASIC is built into Apple II. The built-in assembler, disassembler and assembler, disassembler and monitor will be appreciated by advance programmers in search of more speed or flexibility than
- BASIC can provide.
 Fifteen colour standard graphics in a 1,880 Point array for
- in a 1,880 Point array for spectacular visual effects. High resolution graphics in a 54,000 point array for finely detailed display. Loudspeaker and sound capabilities that bring programs
- to life.
- Four hand control inputs for games and other human input applications.
- Internal memory capacity of 48K Bytes of RAM, 12K Bytes of ROM for big system performance in a small package
- Eight expansion slots to plug in cards that give your Apple even more power
- Superb. easy to follow documentation, so even a total beginner can use the machine.
- (1500 baud) cassette interface
- Proper typewriter style keyboard

Apple II prices With 16K of RAM Vat. Total 78.80 10 With 32K Bytes of RAM 00 94.80 12 985.00 1063.80 1185.00 1279.80 With 48K Bytes of RAM 00 104.40 1 1409.40 1305.00

Applesoft II Floating **Point BASIC**

An expanded version of Micro-An expanded version of Microsoft's popular floating point BASIC. Its 9 digit arithmetic and large library make it ideal for business and scientific programs. Applesoft II is supplied either with a cassette tape or a plug in ROM and The tape version in supplied. card. The tape version is supplied free with every Apple.

Apple II ROM card
110.00 8.80 118.80

Floppy Disk Subsystem

Gives your system immediate access to large quantities of data. The subsystem consists of an intelligent interface card, a powerful Disk Operating System and one or two mini-floppy drives. Features

- Storage capacity of 116
- Kilobytes/diskette.

 Data transfer rate 156K Bits/
- Individual file write protection.
- Powered directly from Apple II. Full disk capability with systems as little as 16K bytes of RAM.
- Fast access time 600 m sec (max) across 35 tracks. Powerful disk operating soft-
- Load and store files by name
- BASIC program chaining.

Random or sequential file access
Floppy disk subsystem 459 00 425.00 34.00

ond disk drive and connecting 30.00 375.00 405.00

Parallel Printer Interface Card

Allows you to connect almost any popular printer to your Apple, A BASIC program can produce hard-copy output as easily as it prints to the TV monitor screen. Command interpretation and printer control details are handled by the firmware built into the card, to eliminate

user programming requirements.

Parallel Printer Interface Card 110.00 8 80 118.80

Communications Interface Card

Allows your Apple to "talk" (though a modem) with other computers and terminals over ordinary telephone lines. Now you can load programs over the phone. messages to remote terminals or access your office computer from the comfort of your

Communication Interface Card 110.00 8.80 118.80

High Speed Serial Interface Card

Allows Apple to exchange data with printers, plotters and computers in serial format at up to

High Speed Serial Interface Card

Speechlab Voice **Recognition Card**

Allows the Apple to recognise a spoken vocabulary of up to 32 user-selected words. The computer can be programmed to perform any task desired upon recognition of a

Voice Recognition Card Nett

165.00 13.20 178.20

Prototyping Card

Provides the User with a means of building up experimental circuitry for the Apple computer. The 2¾ " x 7" double-sided board includes a hole pattern that accepts all conventional integrated circuits and passive components. Documentation includes a complete system bus description to aid the interface designer

Prototyping Card Total 18.00 1.44 19 44

Carrying Case

The Apple is truly portable and this padded vinyl, leather look case protects your Apple in transit and makes it easier to carry.

Carrying Case

Vat Total 25.00





accepted

Other Products

Apple maintains a 6 to 12 months technology lead over the competition. There is not sufficient space to give full details of all that is available, but the following is a sample to whet your appetite

Light pen Real time clock

Co-resident assembler on disk or

tape Programming aid ROM PROM Burner

Apple Hire

The Apple is one of many machines from Microdigital (Hire) Ltd. For details ring Mike Maughan on 051-227 2535

Software

We can supply application from programs number sources and advise you on your program requirements

Our own software department has developed a Trade Counter program which keeps a round pounds debtors ledger in real time and advises trade counter staff when credit limits are reached.

This program is tried, tested and proven and helps reduce debts

25.00 2.00 27.00 Trade Counter Program (integer basic, needs 32K of RAM and a single disk)

NEWS FLASH

ITT 2020 SYSTEM

We are now dealers for the ITT version of the Apple at the following prices.

	Nett	Vat	Total
With 4K Bytes of RAMWith 16K Bytes of RAMWith 32K Bytes of RAMWith 48K Bytes of RAM	827.00 950.00 1114.00	66.16 76.00 89.12 102.24	893.16 1026.00 1203.12 1380.24

PART EXCHANGE

Pet owners, trade up to an Apple at MICRODIGITAL. We can allow up to £300 for your old PET against the cost of a new

MICRODIGITAL


To provide a better service we have re-organised ourselves. The following remain the same:-

Our shop is at 25 Brunswick Street, Liverpool. Telephone order number

051-236 0707

The following are changed:-Mail order, software, engineering, accounts, etc., are now at :-

14 Castle Street, Liverpool. Telephone (except telephone orders) 051-227 2535/6/7.



An operator working at an input keyboard. Under the Mirror Group Newspapers system, all text is normally keyed directly into the computer via input keyboards. These replace the functions of both the linotype and ludlow operators. Photo: Daily Mirror

Imagine it. A newspaper office without paper.

Journalists abandon typewriters to write at VDU terminals; their electronic words are switched to editors' and sub-editors' terminals to be knocked into shape; pages are designed and made up on other VDUs. A parallel system looks after type for advertisements. Finally a computer-controlled laser beam "cuts" a plate ready to be bolted onto the presses.

Or why bother with plates? The computer could, instead, control electrostatic or ink jet presses, where fine jets of ink are squirted on just the right areas of paper as the newsprint rushes past.

Or why bother with presses, delivery vans, newsboys? It would be simplicity itself to send the computer's coded message by telephone or radio to a small ink jet or Xerox-type printer in the customer's home.

It is a journalist's dream and nightmare all rolled into one. But it is no crystal ball dream. Microprocessor technology makes almost all this possible today. Parts of it are already in use; the rest is not far behind.

All of which makes it rather surprising that Chris Ward (Personal Experience, PCW January 1979) says "editorial halls ... are without doubt among the most technologically conservative of places."

Like Chris Ward, I am a journalist fascinated by micros. I spend hours (too many, my wife says) poring over PCW and other computer mags, including the American ones. I yearn for the day when the pennies stretch far enough to have one of my own. I am even beginning to understand what makes them tick (if a few

million signals a second can be described as a tick).

The thought of them taking over the office both enthralls and appals me. And take over (yes, I believe those are the right words) they will, certainly within my working life.

But it is not technological conservatism that is holding up the process. It is a number of very real fears, mainly over the quality of the papers we produce and over job security. While journalists' jobs are not threatened directly — indeed more jobs could be created by the electronic revolution — thousands of print workers will no longer be needed.

The composing room, where copy is set into type and pages assembled, will vanish because computer-aided journalists are doing the job; electronic scanners will handle pictures and the platemaking, press room, publishing and distribution departments will be replaced by telephone lines and customers' "receiver presses".

The threat to composing room jobs was one of the factors which led to suspension of publication of The Times late last year. The Nottingham Evening Post's switchover to an electronic newsroom was accompanied by wide-ranging redundancies. Mirror Group Newspapers, which is using VDUs for its weekly paper Reveille, is using print workers to operate the equipment.

The Threat to Jobs

Already, computer-controlled typesetting has led to a loss of jobs in composing rooms throughout the country. Mainly this has been achieved through voluntary redundancy and natural wastage. But there are still

Publishing and the Damned

John Kemp

tragedies to be seen in any composing room . . . highly-skilled craftsmen too old for retraining on new equipment, passing the long days to retirement operating a photocopier (proofing press), drying off wet bromide paper on which the type has been set, pushing it through a waxer so the compositor making up the page can stick it to his paste-up. Skilled men, with a six-year apprenticeship and half a century of experience behind them doing tasks so menial they would be beneath many a school-leaver.

At least, on a fully electronic newspaper, these jobs would vanish. So would most others between the journalist and the reader.

Which is why there are fears, too, about the quality of newspapers.

Journalists are human; they make mistakes. Cynics would say it is all they make but that's another story. But with traditional newspapers and photo-set papers run on traditional lines, there are checks on the journalist's work which could vanish.

At present, a reporter's copy will be read (at least) by a news desk man and two, probably three, sub-editors. Hopefully, the copy should, by then, be perfect in accuracy, grammar, spelling, office style and with any legal snags ironed out.

On an electronic newspaper, all these stages would, presumably, continue in some form.

But the next series of checks would not. For the compositor who turns the words into type, the proof reader, the paste-up man (and the best do read the type they are sticking up) and an editorial man who oversees the make-up of the pages, all would vanish. Yet at each of those four stages, queries are raised, spellings

corrected, facts challenged. All of which leads to a better product for the reader. And all of which are threatened by electronics.

Of course it would be naive to pretend that errors were not sometimes introduced, too. It would be equally naive to pretend that there was never overmanning, pointless restrictive practices and other evils in the newspaper industry. Or any other industry.

But it must always be remembered that newspapers have, if they are to give the public the best possible service, to be geared up to handle late news breaks—their lifeblood—quickly and efficiently. And it is this need to cope with quite unpredictable production peaks that leads to at least part of the apparent overmanning.

Certainly an electronic newspaper, with printing in the customer's home, would be able to operate with much later deadlines. We might even beat radio or TV to a story! And in Nottingham, deadlines are quite impressive.

Is It Justified?

But generally, computer-controlled typesetting has led to earlier dead-

The Sorcerer Computer is a completely assembled and tested computer system ready to plug in and use. The standard configuration includes 63 key typewriter-style keyboard and 16 key numeric

pad dual cassettes I/O with remote computer control at 300 and 1200 baud data rates. RS232 serial I/O for communication, parallel port for direct Centronics printer attachment, Z80 processor, 4K ROM operating system, 8K Microsoft BASIC in separate plugin ROM PacTM cartridge, composite video of 64 chars x 30 lines, 128

ROM Pactive cartridge, composite video of 64 chars x 30 lines, 120 upper/lower case ASCII character set and a 128 user-defined graphic symbols, up to 32K on-board RAM memory, operators manual, BASIC programming manual and cassette/video cables, connection for \$100\$ bus expansion unit giving access to the spectrum of exciting and useful peripheral devices, such as Floppy disk drives,

voice recognition/synthesis battery back-up board in case of power failure, additional memory boards, E-PROM cards give you the facility to program and re-program your own ROM memories etc. This is the most useable and flexible system that's now available

to the home and business user at such a low price

lines and a loss of flexibility. For while computer typesetting is far less labour intensive, far more efficient in producing the newspaper as a whole, as long as copy reaches the composing room in a steady even flow, it is much slower than traditional methods when it comes to throwing Page One in the air at the last minute because of some late news break.

There are also problems in getting editorial changes made. Often a story will develop after the type has been set. And while proof readers' corrections have generally been done from a print-out while the text is still in the computer, the one or two lines a journalist changed on a proof seem to take an age to get through the system.

Another problem — this time with the software of the computer — is over what is known as hyphenation and justification. At its simplest, this involves varying the space between the words (and sometimes between letters, too) to make the right hand margin straight, as in this magazine, and not "ragged" as on a typewriter. Sometimes computers will put a ludicrous amount of space between letters of a word just to fill out the line. The result wastes space and jars on the reader.

What it should do, and often does badly, is break the next word between two lines, with a hyphen at the end of the first line. There are rules on how to do this which can be incorporated in the software. But the English language is notorious for exceptions to the rules. Which is why you can now see such beauties in newspapers as new-spapers, che-que or unu-sual. Irritating. But there are hidden dangers too. Think about hyphenating the South Yorkshire town of Penistone.

It is these problems, not technological conservatism, that make journalists wary of the so-called new technology.

Electronic newsrooms could revolutionise the economics of newspapers. Labour costs could be cut, newsprint bills — and they are really frightening — eliminated, deadlines improved by several hours. Indeed, many towns and cities with just one paper now could support several with the drastically reduced cost of production and improved news service.

There are an awful lot of problems to be ironed out before changes are made. But made they will be. With the right safeguards, it could be an exciting time.

Except for the printers in the dole queues.



LOOK AT THESE FEATURES

16K £760

32K £859

add 8% VAT

- * WORD PROCESSING, COBOL, FORTRAN etc.
 - PLUG IN ROM CARTRIDGES
 - * WORKS WITH NORMAL TV
 - * S100 EXPANSION UNIT
 - * CASSETTE INTERFACE
 - * Z80 CPU
 - * 32K RAM ON BOARD
 - * A REAL BUSINESS MACHINE

please make cheques and postal orders payable to JADE phone your order quoting ACCESS or VISA number for technical information or advice phone 0736 66565

Supplied by - Factor One Computers

JA DE 17 Market Place, Penzance, Cornwall.



Mervyn J. Axson

Computing for the Small Organisation

Small and relatively inexpensive computers are now a reality and a number of different makes have appeared on the market, Apple, Heathkit, PET and Tandy to name a few. Most are advertised as being suitable for hobby, personal and small business use. It was the last that caught my attention. Could a system of this type really be used to perform some of the many routine tasks inherent in all organisations, and particularly troublesome in the very small where there are few staff? You must have read of the problems that VAT has caused to small businesses for example, and there are many other such tasks to be performed.

These tasks all basically consist of storing, sorting, retrieving and presenting information of various kinds. Whilst to a lot of people computers are devices that do complicated sums at very high speed, and some in fact do this, most of the world's computers are engaged in the more mundane task of data processing, so it

would seem that small computers might be the answer to the small organisation's prayer.

A few enquiries were made, but the replies were not promising. Data handling needs memory and memory is expensive, so small systems do not have much of it. More can be bought but at a price which may equal the initial cost of the basic system. Even then, external memory will be needed and this will have to be of random access type e.g. disc drives etc. which are very expensive, and so the cost has rapidly escalated from under £1,000 to £4,000 or even more, which is way beyond the budget. Even worse, to have a tailor made system would require special, expensive, software, and then maintenance of the system would need considerable skill and expert knowledge.

Computer data processing is beyond the reach of the very small organisation, and the small computers are condemned to play games and operate very general standardised programs unless in the hands of an expert. But the thought intruded that the people who had given the answers undoubtedly knew a lot about computers, but probably very little about small organisations. Were they perhaps adopting totally different standards to those required in this instance? To one who knows quite a lot about small organisations and a little about computers, it seemed that they might be.

In the large system time is vital. Computer time is costly and there are many conflicting demands on the system, so programmes must operate very quickly. It is worth spending a lot of man hours on programming in order to save computer minutes (or seconds). In the small system the converse is true. Computer time is cheap and man time is expensive in the sense that there are a limited number of hours available in which to perform the tasks. Suppose that without a computer a routine task takes one hour for the man to perform. If the provision of a simple computer enables him to set it working in five minutes, then he has saved

55 minutes in which he can carry on with some of his many other tasks. It does not even matter if the computer is no quicker than him, since the important fact is that the task has been done *for* and not by him.

Again in the large system, many people are involved at both the design and operating stages. Much effort has to be expended to meet this situation. For instance, documentation of programs for the benefit of other programmers, extensive data checks and verification since many people are concerned in providing and listing data, providing instructions for operators who actually run the programs, etc., etc. In the very small system one person will carry out these tasks. It does seem that different standards can be adopted.

Let me lay down some principles.

a) The prime judgement of any program will be "Does it work within an acceptable time?" and the second "Is it reasonably simple?"

b) I will not try to produce a whole system at once but will start with a very small part and make it work as simply as possible. This can be expanded slightly to include some further part, and so the system will be built-up gradually. No doubt, in the process, new ideas will emerge, but I can always go back and alter some earlier procedure, and the outcome, hopefully, will be a system tailored exactly to my needs! Moreover, since I have been concerned at every stage, I shall understand it thoroughly and so be my own expert when problems arise, as they surely will.

A Typical Situation

This seems alright so far, but will it work in practice? Let us do a case study of a typical situation. Consider the hon. secretary of a fairly small golf club. There are 430 members in two main categories, men and ladies.

These are further sub-divided into playing, social and junior members.

Men of 65+ and ladies of 60+ pay half the normal subscription.

The club has a number of lockers in which members may store their clubs, etc. and these may be rented at an annual fee.

This will suffice for our example, since it will give fourteen different categories of membership, viz:—

- 1. Male playing with locker
- 2. Male playing with locker pensioner
- 3. Male playing no locker
- 4. Male playing no locker pensioner
- 5. Male social
- 6 Male social pensioner
- 7. Lady playing with locker
- 8. Lady playing with locker pensioner
- 9. Lady playing no locker

- 10. Lady playing no locker pensioner
- 11. Lady social
- 12. Lady social pensioner
- 13. Junior with locker
- 14. Junior no locker

All of this data will be stored in a membership register, together with the member's address, telephone no. etc. This register may be in the form of loose leaf pages, cards, a bound book divided into sections, etc. However it is stored, an individual member's record will be something like this:—

Name Mr. A. N. Other,

Address "Dormy Cottage"
27 Acacia Avenue,
Anytown,
Some County.

Phone Anytown 1234
Category Male playing, locker,
pensioner

Once the register has been set up, the hon. sec's task would not appear to be very difficult. He only has to keep it up to date by recording such matters as change of address, adding new members and deleting those who resign, etc.

But let us think a little further. During the course of any year there will be many calls for the data in the register. Sometimes all of it will be required, at other times only part.

Some requests (or commands!) will be:—

- a) The steward is to be provided with a list of all the members so that he may check on those people using the club. Addresses are not needed, but 'phone nos. would be useful. Junior members should be noted so that they may be kept out of the bar.
- b) Address labels are required for all playing members so that a letter may be sent to them.
- c) The ladies section want a list of all lady members.
- d) The annual horror! All members to be advised that subscriptions are now due and reminded of the total sum that they should remit. This will be one of fourteen different amounts according to their category!

It is easy to see how the hon. sec. manipulates the data. One example, that of a case a), the steward's list, will show this. He examines the data record for the first member and writes/types the first data item "NAME". He ignores the "ADDRESS" data, and then writes/types "PHONE NO". He now checks on the membership category and if it is "JUNIOR" he writes/types JUNIOR. He then repeats this another 429 times and he has produced the list. Very simple, but awfully time consuming! And just the sort of oper-

ation that a small computer can easily handle.

We provide the computer with a list of the four data items for each member, and tell it what to do.

"Look at data for first member. Write his/her name. Write his/her 'phone no. If category "JUNIOR" write JUNIOR. Proceed to second member. And so on until all members have been dealt with"

Expanding

This is simple and should work. Let us expand a little. We can obtain the answers to the four problems posed earlier by the manipulation of just four data items, but is this sufficient for all our requirements? The more the data is sub-divided, the more we can manipulate it. A simple example is the member's name. We have taken it as a single data item, e.g. "NAME" = "MR A N OTHER". We can only instruct the computer to output it in this form. Let us suppose that it is traditional in the club to personalise letters, and that one starting "DEAR MR A N OTHER" will bring immediate protests from pedantic members who will insist that the form should be "DEAR MR OTHER". We can meet this requirement by dividing "NAME" into three data items "STYLE", "INITIALS" and "SURNAME". Now in this case the computer can be instructed to write DEAR followed by the first and third data items, which will produce the desired result.

Just how far this sub-division of data should be carried is a matter for the individual hon. sec. to decide, but he should be aware of the danger inherent in going too far, for he may end up with a system that is too cumbersome to be of much use. Compromise must be the keynote. If the hon. sec. thinks about how he uses the data he will soon be able to sort out the key items. He may not know much about computers, but he is an expert on the manual system!

There is no need for us to go through this process in detail. Let us assume that the decision has been made to store the data for each member in ten data items, which is a reasonable number to handle.

Data item	1
Α	STYLE
В	INITIALS OR FORENAME
C	SURNAME
D	
E	4 LINES FOR
F	ADDRESS
G	
Н	PHONE NO.
1	CATEGORY
J	ANY OTHER MEMBER RELATED?

The first nine items are straightforward, but why has the hon. sec. seen fit to add a tenth, labelled "relationship"? This arises from experience. As you have probably guessed, I was once the hon, sec, of just such a golf club, and in pre-microcomputer days, I set up a small addressing machine system. Each member's name and address was recorded on a plate and these were kept in alphabetical sequence of men, followed by ladies, then juniors and finally social members. This was fine up to a point, but if a general circular was to be sent out it meant that quite often two or more letters were sent to one address where husband and wife were both members, with possible child or children as junior members. This immediately produces complaints that the hon. sec. is wasting club funds on postage, etc. Hence data item J in the system.

We now have the membership data arranged in a form so that the computer will produce many different kinds of output when given suitable instructions. Obviously, all the tasks previously mentioned can be performed, but so can many others that haven't been considered. One example will make the point. We have seen how to satisfy the pedants by writing "DEAR MR OTHER",

but suppose we have a member who is titled; e.g. SIR JOHN SMITH. On the instructions we have the computer will write "DEAR SIR SMITH" and the pedants will have a field day! But thanks to the way the data has been arranged, they can be forestalled by a further simple instruction — "If STYLE is SIR write DEAR followed by first data item and second data item" — the result will be "DEAR SIR JOHN". The system seems flexible.

From Paper to Program

At this stage I was, and I hope you are, convinced that it has possibilities. But this is just about as far as we can go on paper. We must try to put these ideas into practice on a microcomputer. Since I had also reached the same stage with a number of other projects connected with my business, the decision was taken to buy a Commodore PET.

How can we use Pet to implement "Membership"? The data can be stored on a cassette tape using the built-in recorder. Programs can then be written into PET's internal memory by typing them in through the

keyboard and then used to arrange and output the data stored on the cassette. These operating programs can themselves be stored on other cassettes, so once they have been tested, they can be simply loaded in a few seconds as required.

In the same way that I am using a special language, English, to communicate to you, we use a special language to communicate to computers. Just as there are many human languages, so there are many computer languages. Like most small systems, PET's language is BASIC. This is fairly easy to understand, and it will only take a little study to gain mastery of it at the level which our simple system requires. One warning is required. Just as human languages have 'dialects', so do computer languages. For instance "I am" is standard English but in some dialects this becomes "I be" (or even "oi be") whilst in others it is "I are". Since I am using a PET my dialect of Basic will be "Pet Basic" which although very similar to other Basics will have some minor differences. Bear this in mind if you want to use the programs on some other computer.

In the next article we will write the actual programs required to operate "Membership" on PET.

Computer Centre

	Kit	Ass.
8K bytes ECONORAM II (450n.s.)	£ 79	£ 94.00
16K bytes ECONORAM IV	£175	£199.00
8080A CPU with vector interrupt	£ 69	£104.00
SBC 100 Z80A, serial + parallel I/O		
1K RAM, ROM sockets	£155	£230.00
104 2 Serial/Parallel	£ 89	£124.00
VDB-8024 Video (80chts x 24 lines)	£185	£244.00
MB8A EPROM Kit (w/o PROMS)	£ 64	£ 94.00
MOTHERBOARD MT3 11 slot Board	-	£ 19.00
PIS 100 Edge connectors	-	£ 3.50
S100 Prototype Board	-	£ 19.00
TARBELL Disc Controller	£125	£160.00
VERSAFLOPPY Disc Controller	£ 99	£140.00
SA400 MINIFLOPPY Disc Drive	-	£190.00
DRI 7100 single sided 8" Drive		£295.00
DRI 7200 Double sided 8" Drive		£349.00
Z80 Starter Kit	£155	£238.00

SPECIAL OFFER: TRS 80 16K upgrade kit £69

Ring 0792 460023 for full catalogue

Telex: 48638

Mail Order Address: 9 De La Beche Street, Swansea,

W. Glamorgan

THE DISCOUNT MICRO STORE

S100 Hardware — CP/M Software COMPUTER CENTRE MINI-DISC KIT £786

S100, Z80 micro, 16K bytes memory, MINIFLOPPY drive, programmable baud rate serial I/O, parallel PROM monitor and boot, CP/M operating system, cables, connectors, 10 manuals.

COMPUTER CENTRE MAXI KIT £886

As above but with DRI 7100 8" drive instead of MINI-FLOPPY. Optional extras: power supply kit £79; N.L. VDU £479

CP/M Disc Operating System

+ 6 manuals + BASIC E £64 CP/M U.S. User Group Library FREE with *8" floppy disc 34 volumes) media £4.50 ea.

Also available for CP/M: Microsoft BASIC FORTRAN and COBOL

All items currently in stock Add 2% postage (min. 25p). Add 8% V.A.T.




comart

We've come a long way since the quill pen
microcomputers are now taking the drudgery
out of office life

providing safe and constant control of industrial processes

helping further our knowledge by monitoring scientific experiments and well you may have yet another application.





Comart specialise in microcomputers —
from single-card computers to multiuser systems.
Analogue interfaces, floppy discs, digital, VDU
and printer interfaces are all in our range.
Software from Assembler, Basic, Fortran, Cobol
to Word Processing and Data Base Management.

Why not discover the Comart Catalogue of Computers — NOW

Contact us at :-

COMART LTD., P.O. Box 2, St. Neots, Cambridgeshire. PE19 4NY. Tel: Huntingdon (0480) 215005.

Telex: 32514.

Comart Computers are also available from regional dealers :-

Microcomputermart Ltd., Manchester. Tel: 061 832 2269

The Byte Shop, Ilford, Essex. Tel: 01 554 2177

Cambridge Computer Store, Cambridge. Tel: 0223 68155

New Bear Computing Store, Newbury, Berks. Tel: 0635 49223

Holdene Ltd., Leeds. Tel: 0532 459459

ON YOUR MARK, GET SET.

~MIS14. Diagnostic Program

Clifford Clark

The Diagnostic

Programs written to examine or check the action of an electronic data processing system are generally called "diagnostic" programs. Diagnosis is specifically the art or act of recognising disease from its symptoms. In computer jargon this has come to mean looking for "bugs" in a "sick" system or checking out a "healthy" system. The diagnostic program is loaded and run. From the results obtained, indications are given of the section in the equipment of a fault or malfunction.

The simple program shown in Figure 1 checks the key action and address locations. It is of use in two ways:—

- 1. It checks the key action and associated circuitry. (Diagnostic program)
- 2. It enables one to understand the programming of key actions for the MK14 system. (Routine appreciation program)

Program Action - How it Works

The first six bytes (OF12-OF17) load the display address "ODOO" into the pointer register No. 1. The next two bytes (OF18+OF19) give the option of loading a single address to each of the display and key locations which are in the range "ODOO-ODO7" (eight separate memory address locations). Byte "OF19" is the location in the program which is changed as required from "00" to "07". This number is put into the extension register by the instruction at "OF1A" ready for use as the displacement to be added to the address in pointer register No. 1. Bytes "OF1B" and "OF1C" load the contents of pointer register No. 1. plus the displacement from the extension register into the accumulator (ODOO plus 00 equals ODOO). "OF1D" and "OF1E" the instruction at these locations connects the bits of the byte

in the accumulator to the first display LED unit.

		OGRAM TO CHECK KEY ND ADDRESS LOCATIONS
0F12	C4)	
0F13	OD	
0F14	35	LOADS DISPLAY ADD- RESS "ODOO"
0F15	C4	INTO POINTER REGISTER #1.
0F16	00	
0F17	31)	
0F18	C4	LOADS DATA "00"
0F19	00)	INTO ACCUMULATOR
0F1A	01	TRANSFERS "00" TO
		EXTENSION REGISTER
0F1B	C1)	LOADS CONTENTS OF PTR #1 PLUS
0F1C	80	CONTENTS OF EXTEN-
0	00,	SION REGISTER, INTO AC
0F1D	C9)	STORE CONTENTS OF AC.
	1	INTO ADDRESS
OF1E	80)	CONTAINED IN PTR. #1 (DISPLAY)
0F1F	90)	JUMP TO 0F11 & START PROGRAM
0F20	F1)	AGAIN AT OF12 TO LOOP.

Figure 1

If the bits are set (1) the appropriate segment is illuminated. If the bits are not set (0) the segment remains unlit. The relationship between the byte and the seven segments plus the decimal point was illustrated in the previous MK14 article (PCW Vol 1, No. 11). At this point in the program with the display instruction the computer is made to "look inside itself". In other words, it is being instructed to show what bits are set in its own display memory location. These locations are in the "read only memory" (ROM). The last two bytes of the program (OF1F-OF20) are the essential loop instructions to effect the display continuously.

Running the program

On running the program as shown in Figure 1 with location "OF19" containing "00" the first display unit of the MK14 (first on the right hand) will show all seven segments and the decimal point illuminated. This indicates that all eight bits of the byte are set (1). On pressing key "0" the decimal point will be switched off. This means that key "0" in the down or

closed position switches the most significant bit (MSB) of memory location "ODOO" from set (1) to not set or off (0). Looking at this action as a complete byte of memory in hexadecimal notation it means that in this case key up or off gives "FF" and key down or on gives "7F". The table at Figure 2 gives the relationship between address, key action and effect on byte in ROM. This information is essential to be able to control programs by the various keys.

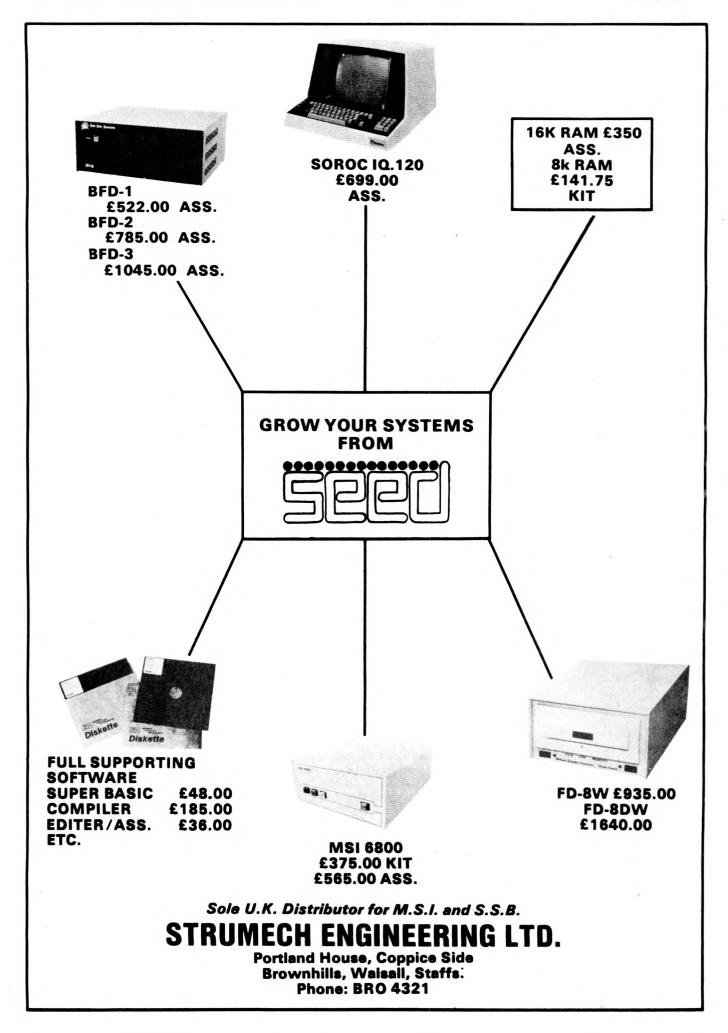
LED DISPLAY		0.	9.	3.	
KEY DOWN	7F	BF	EF	DF	
0D07	7		F	TERM	
0D06	6		E		
0D05	5				
0D04	4			ABORT	
0D03	3		D	MEM	
0D02	2		С	GO	
0D01	1	9	В		
0D00	0	8	А		
MEMORY LOCATION ROM	KEYS				



Figure 2

This program demonstrates that the display units and the control keys share common addresses in ROM but each key or display unit has its own single address.

In writing programs that require key actions it is necessary to include in the program instruction sequence a "sensing" of the state of the particular memory location related to the key or keys that are required for control. There are various ways of doing this and they will be explained in future articles on the MK14 microcomputer.



Chess Programming Before You Begin

David Levy

Until comparatively recently one essential prerequisite for any budding chess programmer was the odd £million or so needed to pick up a suitable mainframe. Nowadays it is possible for any home computer enthusiast to write his/her own program for a microprocessor based system costing less than £1,000.

Indeed, so many personal computer users are becoming interested in this field that I thought it worthwhile to pen a few pages of advice and warning so that PCW readers can be steered along the right track. The potential of micro-programs can be judged from the fact that at the 9th ACM chess championships, held in Washington last December, two such programs performed very creditably alongside many of the world's strongest mainframe programs: SAR-GON (written by Kathy and Dan Spracklen) scored $2\frac{1}{2}$ out of 4 and

MIKE (Mike Johnson) scored 1½. (Also see my article in November 78 PCW).

The Game of Chess

Chess is an extremely complex game to play yet its rules are clearly defined, and the way that the pieces move can be learned within a few minutes. Despite this, many programmers do not take the trouble to program all the rules properly. En passant captures and some of the rules pertaining to castling are often overlooked, even in commercially available chess machines costing up to £200. There is no excuse for such sloppy programming and I would therefore suggest that before you write so much as one instruction of code, do make sure that you know all the moves of chess and the circumstances under which the special moves can be made. This information is readily available in some elementary textbooks on the game but it would do no harm to consult the official rules of chess, published by Pitman in Britain and by David McKay in the USA.

Once you are confident that you know the moves and their rules, it is time to learn something about the game itself. If you are an inexperienced player you could do with some help, so try to get some hints on the basic principles of the game from a player who knows his onions. You can learn a certain amount from books but a few evenings at the local chess club will pay greater dividends and besides, the club can always do with your membership fee. Remember, if you do not possess some understanding of the problem (i.e. what chess is about) you will never be able to solve it (i.e. write a strong program).

Computer Chess Literature

There exists a wealth of literature on the subject, mostly papers in learned journals and in books on artificial intelligence. Before you rush off and invent the wheel again it will be worthwhile to study some of the more important items in the literature. As an optional introductory paper, and certainly one of great historic interest, I suggest Claude Shannon's "Programming a Computer for Playing Chess", Philosophical Magazine volume 41 (7th series), pp. 256-275.

Certainly more readily available are three useful books on the subject. "Chess and Computers" by David Levy, published in Britain by Batsford and in the USA by Computer Science Press, is an elementary introduction to the subject. "Chess Skill in Man



Chess Challenger

and Machine", edited by Peter Frey (Springer Verlag) is an outstanding work at a more advanced level. "Computer Chess" by Monroe Newborn (Academic Press) lies somewhere between the two. The first two titles contain extensive bibliographies.

Where to Begin Programming?

This is not an appropriate place to describe in detail how chess programs work. Suffice it to say that the three key items in all chess programs are: (i) A move generator which lists the legal moves from any position and which can generate a tree structure representing the possible variations in play.

(ii) A position evaluator which assesses the merit of positions in the tree. (iii) A tree searching mechanism which determines optimal play for both sides and thereby selects the move which the program makes.

Since the tree of possibilities in chess is enormous it is necessary to use various "tricks" to speed up the search process. By far the most powerful trick is a device known as the alpha-beta algorithm which can plough through a tree with N terminal nodes (or positions), and select a move after evaluating something of the order of 6 x N positions (optimally 2 x N but optimality in chess is a pipe-dream). Since the tree is enormous, so is the saving achieved by employing the alpha-beta algorithm.

This algorithm is described in many parts of the literature but possibly the best description, which comes complete with an Algol-like version of the algorithm, is that found in an article by Knuth and Moore, "An analysis of alpha-beta pruning", in "Artificial Intelligence", volume 6 (1975), pp. 293-326. Do not worry about overflowing memory during the tree search. The alpha-beta algorithm needs only to retain one node at each level of the tree.

Of crucial importance in tree searching is your choice of the quiescence criteria. Prune off too few moves and the combinatorial effects on the growth of the tree will cause your program to think forever over its moves. Prune off too many and it will overlook some important tactical possibilities. Most programs perform an exhaustive search to some fixed depth then a selective search along tactical paths, but why not try to grow intelligent trees, just as strong human players do?

Your position evaluator may be primitive sophisticated or as desired, but remember that there is a trade off between sophisticated evaluation (which takes a lot of time) and the reduction in the size of the tree that can be examined (because of the time taken to evaluate each node). It has yet to be determined whether sophisticated evaluation and a small tree search is better than a primitive evaluation function and a larger search. You should experiment before making your final decision begin with an evaluation function containing only one or two terms (material and mobility are the most important) and build it up from there until you are satisfied with the results. Remember, your position evaluator is the most frequently used part of the program so it must execute quickly.

One useful device in the evaluation mechanism is what Donald Michie calls "swap-off". This is described incorrectly on pages 45-47 of "Chess and Computers", the errors having been copied over from Michie's original article on the subject which was published in 1966. I am indebted to Helmut Richter of Hamburg for the following, more accurate, description.

Swapoff Values

The swapoff value of a square is the material gain that can be expected if

The Videomaster Chess Champion

the side on the move makes the most of a capturing or exchanging sequence on that square. The purpose of using swapoff values is to decide whether or not a particular capture is worthwhile without the necessity for lookahead. It can also determine the safety of a square.

The basis for calculating swapoff values is that the side on the move should either make no capture on a particular square or should capture with his least valuable unit so that any recapture by his opponent will have minimal value.

Swapoff values are calculated in the following way. Assume that a black piece of value v_0 is defended by n black pieces of values $v_1, v_2, \ldots v_n$ in ascending order of value, and attacked by N white pieces of values $u_1, u_2, \ldots u_N$ in ascending order of value.

$$(w = white; b = black)$$

$$w_1 = v_0$$

$$w_2 = v_0 \cdot u_1 + v_1$$

$$w_3 = v_0 \cdot u_1 + v_1 \cdot u_2 + v_2$$

$$w_4 = v_0 \cdot u_1 + v_1 \cdot u_2 + v_2 \cdot u_3 + v_3 \text{ etc.}$$
and
$$b_1 = v_0 \cdot u_1$$

$$b_2 = v_0 \cdot u_1 + v_1 \cdot u_2$$

$$b_3 = v_0 \cdot u_1 + v_1 \cdot u_2 + v_2 \cdot u_3$$

$$b_4 = v_0 \cdot u_1 + v_1 \cdot u_2 + v_2 \cdot u_3 + v_3 \cdot u_4 \text{ etc.}$$

These two series are calculated until one side or the other runs out of pieces with which to capture on the square occupied by v_0 .

Let us assume that:

$$w_1 = 2$$
 $b_1 = 0$
 $w_2 = 4$ $b_2 = 10$
 $w_3 = -12$ $b_3 = 10$
 $w_4 = -10$ $(b_4 = 13) \dots$ which is

ignored, since the last player to capture does not lose the capturing piece.

These are placed in a one-dimensional array: 2, 0, -4, 10, -12, 10, -10.

(Values of white and black alternately)

There are two reasons for stopping the sequence. One side may not capture when it is possible to do so; or both sides capture until no more captures are possible. White may stop after the even indexed elements of the array (after Black has captured) and Black can stop after the odd-indexed elements. In order not to treat the last value as a special case a zero is added to the array and it is repeated, so both sides have the same last value: 2, 0, -4, 10, -12, 10, -10, 0.0 ... (1).

White is trying to reach the maximum of the even-indexed elements and Black the minimum of the odd ones in array (1).



BORIS – Chess Computer from Optimisation

Max (0, 10, 10, 0) = 10 index = 6 Min (2, -4, -12, -10, 0) = -12 index = 5

(Index is the position of max or min element in array (1)).

Black cannot continue after -12, Therefore the sequence after -12 must be pruned off, leaving the new array:

2, 0, -4, 10, -12, -12 (this last value is a copy)

White now tries to find a new maximum and Black tries to find a new minimum. The process is repeated until White's maximum = Black's minimum. Here:

Max (0, 10, -12) = 10 index = 4 Min (2 -4 -12) = -12 index = 5

Min (2, -4, -12) = -12 index = 5

New array is 2, 0, -4, 10, 10 (copied)

Max (0, 10) = 10 index = 4

Min (2, -4, 10) = -4 index = 3 New array is 2, 0, -4, -4 (copied)

Max (0, -4) = 0 index = 2 Min (2, -4) = -4 index = 3

New array is 2, 0, 0 (copied)

Max (0) = 0Min (2,0) = 0. Finally we have:

Maximum = Minimum = value of exchanging sequence = 0.

Therefore white neither profits nor loses by making a capture on that square.

Swapoff values can be used to determine whether or not it is safe to move a piece to a particular (vacant) square. Simply make the first element of the array 0 (and remember that the piece which moves to this square no longer attacks it).

The purpose of using swap-off is to look out (without looking ahead!) for possibilities of gaining material by successively capturing on a particular square. The method used does not take into account pins, but I feel that it is still an extremely useful tool. A chess program which detected all elementary exchanging and capturing situations would already be a stronger player than 50% of the world's chess playing population.

Move generation should be carefully thought out. When 64-bit processors are readily available, move generation and position evaluation will become easier to code and quicker to execute (thank God chess is not played on a 9 x 9 board). Speed in move generation is almost as crucial as speed in position evaluation so any time that you invest in optimising these routines will be usefully spent.

The Three Phases of Chess

Chess is conventionally divided into the opening, the middle-game and the endgame. In the opening both sides seek to develop their pieces on sensible squares. A vast amount has been written about the openings but programmers should be wary of storing dozens or hundreds of opening moves as they will be useless against an opponent who chooses to follow a different variation. It is far better to teach your program some basic principles of opening play, such as encouraging it to develop its pieces and to castle.

The middle-game is usually witness to most of the cut and thrust fighting

that goes on on the chess board. A good tactical analyzer is very useful here, so try to grow your trees in an intelligent way so that most CPU time is spent in looking at the critical variations. Use obvious heuristics to cut down the growth of your tree; for example, do not spend much time looking at moves that allow the opponent an immediate gain of material.

The endgame has always been and will always be the hardest part of chess to program. It is the part of the game that best sorts out the masters from the lesser mortals. Read the final two pages of Reuben Fine's "Basic Chess Endings" (Bell and Hyman) and try to implement some of his rules. In particular, your program should know about advancing passed pawns — an extra queen never did anybody any harm.

Since you are obviously interested in computer chess you should join the International Computer Chess Association. This organization publishes a news bulletin a few times each year and it will help you to keep up with latest trends. To join ICCA send \$5 (US) to: Professor B. Mittman, Vogelback Computer Center, 2129 Sheridan Road, Evanston, I1, USA 60201.

Good luck in your programming, and if you write the first program that wins a match against me you will collect the \$5,000 Levy/OMNI prize.

P.S. I regret that pressure of work prevents me from dealing with correspondence on this subject.

PCW David Levy is setting up a company to develop intelligent software for sophisticated microprocessor applications. Any readers interested in writing assembler programs on a contract basis please write to David Levy, Box 123, Personal Computer World, 62a Westbourne Grove, London W2.

Anyone actively interested in speech recognition, music composition or robotics is also invited to apply.

PCW

Microscop ork Architecture Structural (nical Electrical Con Exam marking Teaching onal research The Bit Pad computer digitizer converts graphic Bit Pad interfaces with almost any micro Measuring ment Military Menus Market r Geographical information into digital form for direct entry into a computer. Cartographic Archeologica Town Planning computer. By touching a pen like stylus or a Bit Pad consists of a 15" sq. digitizer tablet Orthodontics Design Geo ics Traffic cursor, to any position on a drawing, diagram, Radiology Microscopy Artw (11" sq. active area), a stylus, and a controller Structural Civil M. photograph, or other graphic presentation, the cabinet. Process Control Gra Bit Pad costs only £450 (excluding VAT). position co-ordinates are converted to digital Teaching Game Measuring Biology equivalents. Fill in the coupon and we will send you full Menus Market research information and details Archeologicai Ag Terminal Display Systems Ltd. Hillside. Whitebirk Industrial Estate Blackburn BB1 5SM. Lancs. England Design Geolog Send to: Department CPPC, Terminal Display Systems Ltd., Hillside, Whitebirk Industrial Estate, Blackburn BBI 5SM, Lancs, England Address

low.Cosp PCC 2000 **Business Computer**



Features

- 8085 CPU
- 64K Bytes RAM
- 4 Channel DMA
- Vectored interrupt handling
- 1.2 megabytes of disk storage
- Built-in CRT
- Detached, typewriter-like keyboard
- Powerful Disk BASIC operating system
 - CP/M
- BASIC
- FORTRAN
- COBOL

SELIES I

low.cosp BUSINESS/SCIENTIFIC COMPUTI



£2,400



HARDWARE

- CPU: Z80 microprocessor, 4 MHz
- RAM: 64 kilobytes
- ROM: 1 kilobyte
- DISC: 0.5M 4M bytes
- DRIVES: Shugart, two 8 inch, single or double sided
- I/O: 2 RS232, 1 Parallel
- DMA: Z80 [optional]
- FPP: AMD 9511 floating point processor [optional]

Sole agents

SOFTWARE

- CP/M Disc Operating System
- CBASIC [extended BASIC]
- FORTRAN IV [compiler]
- PASCAL
- COBOL
- Macro Assembler [Z80]
- Business and word processing

packages available



alitair agents

14-15 BERNERS STREET, LONDON W1P 3DE Telephone 01-636 1392 (4 lines)

The Buyer Bites Back



An occasional look at the law

Brian W. Haines

At a recent personal computing conference there were passing comments by several speakers about the hazards of purchasing for the amateur. Overdue deliveries, faulty components and poor service manuals were amongst the most prevalent troubles. One man complained that he had been supplied with a circuit diagram for a self-build kit that was so poor as to be unreadable, and in the event turned out to be wrong anyway! Other people had similar trouble. He had gone back to the supplier only to be told that the board was really only in the development stage; not a very happy explanation for him as his expertise did not extend to finishing the development, nor did he want to; he was looking to save himself a few pennies. With the shop some hundred miles away he wasted a lot of time and money getting the thing put right — he also had the worry and inconvenience of a board that did not work.

The problem is that the few shops dealing in computers are under heavy pressure to get items to the public often before they have been properly tested; the demand is for something publicised in an overseas journal; and everyone is caught up in an industry that is developing at a tremendous speed. Materials are liable to become obsolete even before they have left the shelves with buyers crying out for the latest designs, yet willing to take what is available.

In such an atmosphere the door is wide open to the cowboys, the 'in and out' traders who will advise on things they have not got, or 'equivalents' or near copies. They were in Central heating, double-glazing, Hi-fi and they will be in Computers. The keen amateur, prepared to forgive the pioneer traders who are often keen amateurs themselves, is liable to loose a lot of money unless he keeps his legal rights in mind now the market is expanding.

Now what are those legal rights and do they protect?.

In the main, consumer protection is based upon the Sale of Goods Act 1893. There are three main rules, as it were, that apply to anything you buy from a shop. If the goods don't conform to the rules you have the legal right to compensation and damages. This means in effect you can get your money back if what you buy is no good, or if it does not comply with its' description or it is not fit for the purpose for which it is sold. And you can claim for any

inconvenience or damage you may have suffered. Thus the man with the poor assembly kit could have returned it and asked for his money back and the costs he incurred in buying and sending it back.

As a rule not many people bother with the relatively trifling cost of inconvenience. However if the firm refuses to do anything the only alternative is a Court action when such sums should be included. The other alternative is to ask for a replacement which does work, or a rebate on the price; these are a matter of negotiation with the shop and not a legal remedy or right.

But what about the matter of overdue delivery? Well, all you have to do is to stipulate a reasonable date after which the goods are unacceptable, if that date passes with no goods in sight then you are entitled to your money back if you have paid any, or no liability for payment if you have not. It is worth remembering with all goods sent by mail order that they are yours the moment they are appropriated to you, or in general terms the moment they are packed and sent.

The rights you have as a consumer may not be taken away by any notice of disclaimer but if you get goods at a trader's discount you could lose that protection as you have become a trader. It is often as well with expensive equipment to resist the temptation to 'get a bit off' and deal only with established outlets who will give after sales service.

Exercising legal rights takes time if recourse has to be made to the Courts. The best method is prevention, with the firm knowledge that the Courts will back you if you have taken the trouble to look after your own interests. The law is based mainly on common-sense behaviour between the buyer and seller, things often go wrong because either one party or the other hasn't taken a reasonable precaution. The advice given to avoid expensive mistakes seems so obvious many people overlook it:

If you are dealing by mail-order double check your order is correctly addressed and your own address is enclosed. Check as far as you can that the trader has an established business and is more than an address and telephone number. Of course people have to start sometime, if the firm is a new one telephone them and get a name of someone who can vouch for them.

Never part with any money against unspecified future dealing dates, ask if the dealer has the article in stock, there is no need to subsidise a firm while it buys abroad or anywhere else.

Be sure you know what you want before buying and if there is an acceptable substitute, do not be persuaded you need something else if the item is out of stock or is said to be obsolete.

If you are in a store, check off each item as it is given to you and examine all documentation to see it is properly printed and complete with pages running consecutively; a sealed plastic container means nothing! If you sign for anything without checking, it is difficult to contend later that you did not examine it first.

The final piece of advice has been given time and again, and although not legal is quite the most important. Never spend more than you can afford to lose, the law moves very slowly and is not proof against people who disappear.

When things go wrong the first step is to contact the trader, find out the name of the manager, tell him in person if possible what the problem is. Do this at once, never wait around getting advice from friends or complaining to everyone you meet. Most traders want satisfied customers, they know they are primarily liable. You can try the manufacturer if the trader proves obdurate and even overseas ones will sometimes be very co-operative.

A last resort is a writ in the County Court, the procedure is neither difficult or expensive, it just takes a long time. Far better to keep out of the hands of the lawyers and the Court by starting your last letter 'I hope we can resolve this without going to Court', then making it plain you know your legal rights under the Sale of Goods Act.

PCW This is sound advice. The overwhelming majority of people in the business want to stay in business and are sometimes more sinned against than sinning. Patience and cooperation across the counter! PCW



Hail to the Chieftan!

Chieftan 1 £1897

Two 5.25" minifloppies Two serial I/O ports

32k static ram 2Mhz 6800 CPU

Expandable to 64k & 2Mb floppy Fully tested and burned in Random file DOS, Basic & Monitor

Chieftan 1.5 As above with two double sided £2157 minifloppies'

Chieftan 2

As above with two 8" drives

£2554

Chieftan 3 As above with two double sided 8" £2846

All Chieftans are housed in stylish leather grained cabinets with built in fan & regulated power supply.

Also available S50 system boards . . . A/D, K.C. Cassette, Video, Printer drive, S10, P10, PROM Programmer, etc.

Software . . . Many languages are supported in several operating systems. Peripherals . . . Soroc 120 terminals, Anadex 80 col. Printers, etc. Write for catalogue.

WINDRUSH MICRO DESIGNS SUPPORT THE \$50 BUS 6800 SYSTEM!

Write, phone, or Telex Windrush Micro Designs, Gaymers Way, North Welsham, Norfolk. Tel: 069 24 5189 Telex:

HP Terms & Credit Cards. Dealer Enquiries Welcome

00000000000000000

Micro Software **Systems**

DESK TOP COMPUTERS

Find it difficult to make a choice?

Utilise our experience to make the right decision. Micro Software Systems Supply:

> **HORIZON** RAIR BLACK BOX **EQUINOX 300 COMPUCORP 600 SERIES**

COMPACT 400 MODATA

COMMA V.03 and other LSI BASED SYSTEMS

A complete range of peripherals compliments this 🗖 selection.

> Application Software available: Packaged or Bespoke.

> > Prices from £35

Quantity Discounts can be arranged.

Call or write and we will be happy to discuss your problems.

> Micro Software Systems, Stanhope House Stanford-le-Hope ESSEX

Tel: STANFORD-LE-HOPE (03756) 41991/2

Need A Scientific Computer?

then you need a VECTOR GRAPHIC MZ from ALMARC

why?

BECAUSE

The MZ uses a fast 4 MHz Z80A processor.

BECAUSE

The MZ uses the S-100 bus.

BECAUSE

At £2300.00 the MZ gives you more bytes for your money. Discounts are available too.

Almarc give you complete systems. For example "OPT" our own graphics package, has been designed to reside at the end of Basic and works with the HIGH RESOLUTION GRAPHICS BOARD. OPT provides, for point, line and shape plotting, and also has an alpha-numeric character generator. All mathematical functions are completely independent of the DOS.

BECAUSE

Almarc offers a complete range of system software. As well as MDOS, MBASIC, and a Z80 Assembler supplied with the system, CP/M* is also available. Check the list opposite for details.

*Trademark of Digital Research.

Vector Graphics MK & 82K of RAM + two 315K BYTE Disk CP/M* Software on the MZ


CBASIC Compiled basic **COBOL** Subset of ANSI

FORTRAN Runs in 24K; also has an assembler and a linker. Plus Macro assemblers, linkers, text editors etc.

the Almarc of quality

ALMARC DATA SYSTEMS LTD. 29 Chesterfield Drive, Burton Joyce, Nottingham. Tel: 0602 248565





Dr. R. J. Beynon
Department of Biochemistry, The University of Liverpool

In addition to business and home applications, a major use for the microcomputer is in the scientific or educational environment. Many systems fail in such a context because of their limited ability to present data in a graphical form. A stream of numbers appearing on a VDU screen or on a line printer are restricted in the immediacy of information that they provide, requiring close scrutiny or plotting on paper. In all scientific journals data is presented in graphical form wherever possible, the information thus conveyed is considerably superior to a table of numbers. A trend in a sequence of data is often far more easily observed by studying a pictorial representation; this argument applies equally well to scientific or educational fields.

The graphics facility of a microcomputer may be defined by a) the resolution, and b) the degree of software or firmware support. Thus, the PET has a screen size of 25 lines of 40 characters, with no inbuilt facility for addressing points on a X = 0 to 40, Y = 0 to 25 'map' of the screen. The Research Machines 380Z is superior to the PET - using 24 lines of 40 characters it provides software routines allowing X, Y addressing at a resolution of 48 x 80. This improvement at a resolution is achieved by the "quarter square" method - described in more detail later in this article. The Sorcerer provides 30 lines of 64 characters with no X, Y addressing support, and so on. The facilities on some machines are shown in Table 1.

It is a relatively simple matter to write BASIC routines that allow each character space on the screen to be addressed in an X, Y mode — by the judicious use of POKE commands.

This provides a simple graph plotting facility that has a resolving power equal to the number of character spaces on the screen (e.g. for the PET [40 x 25] the resolution is 2.5% by 4%). Any attempt to introduce axes, or scale labelling, or to leave room on the screen for commands or data results in a further reduction in effective resolution. A graph drawn with points consisting of 2.5% of the height and 4% of the width of the graph produces an unsatisfactory

'stepped' curve, especially if large characters such as a whole white square are used.

There are some tricks that may be used to improve the smoothness of the plot in a subjective fashion. The simplest to implement is the replacement of a full white square by a smaller character such as a ".".

Although the effect is one of improved smoothness the resolution is unchanged. The second approach is to write routines that sense when a series of characters are printed adjacent to one another on the same line. In this case the program would eliminate all but the central character, as it is reasonable to assume that this character represents the curve best.

These routines will reduce the number of characters plotted on the

Table 1

Graph plotting facilities on some small systems							
Microcomputer	Screen size (lines x char/line)	Resolution without software enhancement (X, Y)	Firmware support	User defined graphics			
PET	25 x 40	40,25	NO	NO			
APPLE	24 x 48	240,192	YES	YES			
TRS 80	16 x 64	128,48	YES	NO			
RM 380Z	24 x 40	80,48	YES	NO			
SORCERER	30 x 64	64,30	NO	YES			
CHALLENGER 2P	32 x 64	64,32	NO	NO			

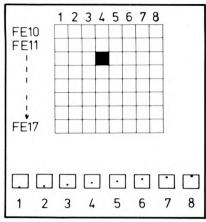


Fig. 1. The characters matrix of the Sorcerer. Column 4 is used in this program. The memory locations for the graphic character corresponding to key '3' are indicated on the left. The decimal equivalents of a 2 character key code are POKE'ed into these locations to define character 6 in the lower part of the diagram.

screen, so care must be taken with lines of shallow gradient — a line parallel to the x-axis would otherwise be represented by a single point! A further note of caution — the decimal point that is used in some commercially available routines is not located at the centre of the character space, which has the effect of introducing a permanent bias into the plotted line. It might be preferable to use a "+" or a "*" character, as these are more central in the dot matrix composing the character.

Despite the subjective improvement that such modifications provide, there remains a need for a genuine improvement in resolution from the limitations of a (number of lines) by (number of character/line) system. The high resolution potential of many microcomputers is never realised because of character-space plotting restrictions. The effective maximum resolution that represents the "impossible dream" on many systems is defined as (number of dots across the screen) by (number of dots down the screen) - for PET this would be (40 x 5) by (25 x 7). Such an effective resolution facility is only proved on the Apple system allowing points to be plotted on a matrix of 192 x

The Apple is currently the only micro-based system that provides true high resolution graphics facilities—the diagrams of three dimensional plots in their literature attest to the superiority of their graphics offerings.

The "Quarter Square" method

However, there are other ways to 'tune up' your VDU display to provide higher resolution. The first of these methods is well known and uses the "quarter square" approach. Most microcomputers that offer a graphics facility allow the user to

draw a "quarter square" type of character (four in all). By including appropriate routines to select which of these four quarter squares is best fitted to the current plotting requirements a 2-fold enhancement of resolution may be achieved in both the Y and X axes. Such a routine in the PET for example would increase the number of points to 80 x 50 providing a resolution of 1.25% by 2%. The doubling of resolving power is a step in the right direction, but is still far from the theoretical maximum. The application of a quarter square method to the Sorcerer VDU would give an effective resolution of 0.8% by 1.3%; better, but still not good.

An approach to high resolution graphs on the Sorcerer

The rest of this article describes methods that I am developing to allow full use to be made of the resolving power of the Sorcerer's screen.

The method is applicable to any microcomputer that allows the user to define his own graphic characters. With the Sorcerer it is possible to define, either through the monitor or in BASIC, 128 graphic characters. Each character is defined as a pattern of dots within an 8 x 8 matrix (the character space of the Sorcerer).

Briefly, the method is as follows:

- Define 8 graphics characters as displaying one dot out of 64 possible. Each character differs from the 7 others in the position of the dot in a vertical line, the vertical line being in this case column 4 out of the 8 (Fig. 1).
- The Y values of a function are calculated (or input) for a specified position along the X axis.
- The value of Y INT(Y) defines which of the 8 graphics characters is to be plotted at the position specified by INT(Y).
- The selected graphic character is plotted using POKE statements.
- The whole process from 2. is repeated for a new position along the X axis.




Fig. 2a. The product of a curve plotting routine for the Sorcerer as listed in Fig. 3. Note that although the tail of the lower curve overwrote the X-axis a routine was incorporated to re-establish axes after plotting.

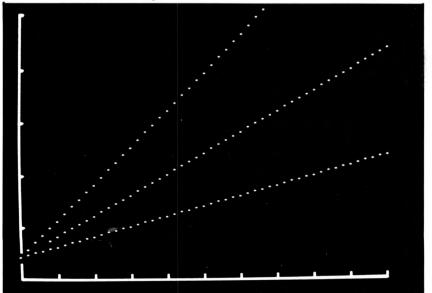


Fig. 2b. The straight line capabilities of this approach produced by plotting a different equation (not listed) in line 70.

To illustrate this method Figure 2 shows a plot of a series of concave curves representing the radio-isotope decay. The program that produced this series of curves is listed in Figure 3. A line by line breakdown is given below:

line 7 — Sorcerer's way of clearing the screen.

lines 10 - 50 — Draw the axes and indentations. Note that the axes are not drawn to occupy the whole screen. 10 columns to the left of the Y axis, are retained for scale labelling and prompts. Similarly, two lines are left below the X axis. Blank lines are deliberately left to the top of the graph to prevent accidental data loss due to scrolling up.

line 51 — After switching on, Sorcerer's user — definable graphics are not blank, but filled with random gibberish. This line clears out that rubbish.

line 52 — Defines the 8 graphics characters that are used by specifying which dot to light up in each.

line 57 — Nothing to do with the plotting routines, just inputs a constant for equation in line 70.

line 70 — The equation that defines the curves described here.

line 80 — Selects which graphic character to plot.

line 100 — Plots the selected graphic character at INT(X), INT(Y).

lines 130 - 145 - Restores X axis.

line 150 — Permits a new curve to be plotted.

This simple program has several notable features. Firstly it is important to note that the lines are not continuous — as only 1 in 8 dots is plotted. The software needed to achieve plotting of every line would be much more extensive and would slow the program down considerably. As it is presented here this routine takes about two seconds to draw a line across the screen. The tradeoff of speed for continuous lines is probably not worthwhile. Secondly, more than one curve may be plotted on the screen (Figure 2). However, if the second curve to be plotted uses the same character spaces as the first then the first dots will be overwritten. This is apparent in the top left hand corner of Figure 2a. Finally, the axes may be overwritten by dots on the curve, so lines are included to restore these at the end of the run.

Whilst it is appreciated that this approach is not applicable to every microcomputer system, the recent appearance of models such as the Sorcerer that allow user-defined graphics may indicate a trend in the provision of a new feature. One use of this feature has been illustrated above. It is realised that the routines are far from complete; axis labelling, tests for off-scale values, etc., have all been omitted. The program listed here occupies approximately 0.8K and may form a useful subroutine in more extensive programs such as

interactive curve fitting or simulation programs. A LEM program that shows height as a continuous func-

tion of descent time? Each of these could themselves occupy a whole article.

```
LIST
1 REM THIS PROG DRAWS A HIGH RESOLUTION LINE(200*400)
2 REM PLOTS THE FIRST ORDER DECAY FROM Ø TO 50 FOR
3 REM A GIVEN RATE CONSTANT
  REM RECORDED AT 0VU AND 300 BAUD
7 PRINT CHR$(12)
10 FORA=1T050:POKE(-2166+A), 151:NEXT
20 FORB=1T025: POKE(-2166-(B*64)), 162: NEXT
30 FORC=1T050STEP5:POKE(-2167+C),178:NEXT
40 FORD=1T025STEP5:POKE(-2166-(64*(D-1))), 180:NEXT
50 POKE-2116, 191: POKE-3766, 188: POKE-2166, 190
51 FORL1=1T064:POKE-512+(L1-1),00:NEXT
52 FORL2=7T056STEP7:P0KE(-512+L2), 16:NEXTL2
   INPUT"K="; K
60 FORX=1T051
   Y=25*EXP(-K*(X-1))
80 Z=INT((Y-INT(Y))/. 125)
105 CH=192+Z
110 POKE -2166-(INT(Y)*64)+INT(X-1), CH
120 NEXT X
130 FORE=1T050:POKE(-2166+E), 151:NEXT
140 FORF=1T050STEP5:POKE(-2167+F), 178:NEXT
145 POKE-2166, 190: POKE-2116, 191: POKE-3766, 188
150 GOT057
READY
CSAVE PLEXS
READY
```

Fig. 3. The curve plotting routine for the Sorcerer. A line by line breakdown of the program is given in the text.

STOP PRESS! £1,500 CASH – FIRST PRIZE Second PCW Microprocessor Chess Tournament Following the success of the first **PCW Chess Tournament** last year, we are pleased to announce that our second tournament will take place at the PCW show in London, November 2nd - 4th 1979. It is hoped that some financial support may be available for private entrants from outside the U.K., to defray travelling expenses, and there will be at least one cash prize. The highest placed programs will be eligible to compete in the first World Microprocessor Championships which will be held at the 1980 PCW Show. Detailed rules and entry forms will be available in due course. Prospective entrants are requested to write to David Levy (c/o Personal Computer World, 62a, Westbourne Grove, London W2) who will be acting as commentator and tournament manager.



I BUYMY LIGHT READING AT MICRODIGITAL

Fundamental Algorithms. Knuth. £9.50.
Fundamental alogrithms is the first volume of D. E. Knuth's classic series on computer programming. Prof. Knuth writes with styled and wit (among many memorable quotes is one from McCall's Cookbook!). The book begins with a through discussion of the mathematics used in computer programming, followed by a treatment of information structures, stacks, arrays, linked lists, dynamic storage allocation and trees. This classic work belongs on the reference shelf of everyone seriously interested in computer science. Fundamental Algorithms, Knuth, £9.50.

Software Tools. Kemighan and Plaugher. \$7.20.

"Good programming is not learned from generalities, but by seeing how significant programs can be made clean, easy to read, easy to maintain, and modify, human-engineered, efficient and reliable, by the application of commonsense and good programming practices. Careful study and imitation of good programs leads to better writing".....Introduction. With the same style and clarity that characterizes their highly acclaimed book. The Elements of Programming Style, the authors have written Software Tools to teach how to write good programs that make good tools. The programs contained in the book are not artificial, but are actual programs — tools such as a text editor, macro-processor, text formatter, etc.

macro-processor, text formatter, etc.

Program Design, B. W. Liffick, £4.50.
This is the first title in BYTE 'magazines much herald series on programming techniques. The text introduces the subject of program design. The most critical part of developing a program is the design phase. Here most fatal errors are introduced and program specifications forgotten. It is also during this phase that errors are least costly to fix (both in terms of money and time), specifications are easiest to change, and program integrity simplest to insure. Structured programming techniques, decision lables and hashing techniques mean that, not only does the program stand a better chance of running first time, but programming becomes more fun.

running first time, but programming becomes more fun.

A Microprogrammed APL implementation. R. Zaks. £14.75. This book presents the compilet theory and design of an interpreter for APL. One of its essential characteristics is to be implemented within 2K of ROM. This was made possible by an in-depth analysis of the intrinsic syntatic characteristics of the language. This analysis resulted in such a terse interpreter. Additional RAM memory is needed to store least frequently used APL operators, which are implemented as APL functions. The original implementation was for a DISC Meta 4, complete listings of the interpreter with control words for the META 4, a Snobol version and ALGOL models of the Parser, are included. In addition the author claims the program can be transcoded into any "standard" instruction set, such as an 8080,6800, or other, with reasonable ease. In addition, the reader should gain a thorough understanding of the conceptual and practical problems associated with the parsing, interpretation and execution of a powerful lambda language such as APL.

Z-80 Programming for Logic Design. A. Osborne et al. £5.95

Here's the book we've all been waiting for! It's third in the series of Osborne's programming for logic design books. Written for both programmers and logic designes was assembly language program can replace non-programmable logic devices — with direct reference to the Z-80.

Programming proverbs. H. F. Ledgard. £5.56.

Programming proverbs. H. F. Ledgard. 85.56. "Programmers can and should write programs that work first time." This statement may sound idealistic to those accustomed to long hours of debugging. Yet it's the theme of this book.— a unique collection of "proverbs," or rules and guidelines for writing more accurate, error-free programs. And like all proverbs, they are compact gems of truth.

Microprocessor Systems Design, E. Klingman, £14.00.

Outstanding for its information on real microprocessors, this text is both an introduction and a detailed reference source freating over a dozer processors, including new third generation devices.

Microcomputer Primer. M. Waite, £6.35.
Here's a microprocessor jutorial for readers have some electonics background. Microcomputer primer concentrates on the hardware of microcomputers (although there are sections dealing with software).

How to profit form your personal computer. T. Lewis. 26.36.
If you have ever felt you need some help planning programming techniques for common business applications, this book is for you. Enjoyable and readable, it contains suggestions for accounting, payrolf handling, inventory management, and sorting inailing lists. Many terms and notations are explained. Sample programes in BASIC, the use of blueprints to design program structure, and a full glossary of terms are a tew of this book's special features.

Basic with business applications. R. W. Lott. £8.40.

This book focuses on the BASIC language and its application to specific business problems. Topics include interest rate calculation, break-even analysis, loan rates and depreciation.

How to program microcomputers, W. Barden, £7.00. Here is a guide to assembly language programming of the Intel 8080. Motorola MG6800, and IMOS 6502 microprocessors. It is written especially for beginning programmers with hobbyist microcomputers based on one of these three chips.

Game playing with BASIC. D. Spencer. £5.56.

You'll enjoy the challenge of competing with your own computer. Games described include. (3D Tic Tac Toe, Nim, Roulette, Slot machines, Magic squares, Keno, etc. The stylis non-technical, and each section gives complete rules for the game, how it works, illustrative tlowcharts, and example output for each program.

Computer lib/dream machines. T. Nelson. £5.95.
Written for the layman — the person who is intelligent and inquisitive about computers. It is written and self published by a philosopher who is also a self confessed computer fan and an excellent teacher of basic concepts. (For those who have not yet heard, ivory towers are constructed out of real and substantial white bricks). Computer Lib/Dream machines is must reading for the beginner, and is also a refreshing self examination for the old hands at programming and systems work.

erwumpus. J. Emmerichs. £4.80.
erwumpus is an exciting computer game, programmed in both BASIC and 6800 assembly language.
only addictively fun, Superwumpus is also an excellent tutorial on setting up unusual data structures
tunnel and cave system of Superwumpus forms a dodecahedron).

Small Computer Systems Handbook. S. Libes. £5.10.

One of the best introductory texts we have seen Small Computer systems handbook provides the necessary background in digital logic fundamentals, number systems, and computer hardware and software basics. Only a minimal knowledge of electronics is required. Further, the book offers an introduction to programming on the machine level and with high level languages such as BASIC.

A Dictionary of Microcomputing. P. Burton. £10.00.
This is one of the best designed and executed dictionaries of computer related terms yet seen on the market.

Computer resource book — algebra. T. A. Dwyer. £4.16.

A new way to learn about algebra with a compputer. The book uses the Basic language and includes listings of over 60 programs for such things as straight-line graphs, polynomial equations, random number generation.

e computers: a beginners glossary and guide. M. K. Miller and C. J. Sipple. £4.95 leral introduction to the personal computer, complete with a comprehensive glo

Computer Science — A first course. Forsythe et al. £14.60.
This is one of the most complete computer science texts we have seen. An ideal book for the serious experimenter who wants a definitive treatment of evey aspect of software design and developement.

Computer Science — Projects and study problems. Forsyth et al. £7.80. A companion text to the above, problems include graph plotting, s queens problem, etc., etc. simultaneous equations, the eight

Consumers guide to personal computing. S. Freiberger and P. Chew. £4.80.

Computer power and purchasing power come together in this valuable consumer's guide to the new world of the personal computer. Here are two valuable books in one: an introduction to the principles of microcomputers, and a review of 64 microcomputer products.

Finite State fantasies, £2.00.

strating computer concepts.

The new hobby computers. £3.95.

introduction to home computers, with the aim "to present articles which will be of This book is a new introduction to home chelp to the neophyte as well as the old-timer

Hobby computers are here. £3.95.

With over five thousand copies sold this book is a classic introduction to the microcomputer

How you can learn to live with computers. h. Kleinberg. £7.16.
The perfect book for the laymen, a lively account of these machines and their role in present society.

Mondeb. D. Peters. £4.00

Mondeb. D. Peters. £4.00.
Another in the series of Byte Books, an advanced M6800 Monitor-debugger incorporates all the general features of Motorola's MIKBUG monitor as well as numerous other capabilities. While extremely versatile, ease of use was a prime design consideration. The other primary goal was minimum memory requirements while retaining maximum memory versatility. The entire monitor is less than 3K in size, command capabilities include the display and alteration of registers/memory, inerrupt setting for debugging, memory testing, searching for a specified string, memory move, etc., etc.

Scelbi "8080" Gourmet Guide and cookbook. £7.95.

A complete guide to programming the 8080 cpu, complete with listings of general purpose routin floating point arithmatic, with 23 bit signed mantissa and 7 bit signed exponent, random n generation, input/output processing, numeric conversion routines, etc., etc. A mine of hard to find information.

Basic Computer Games. Ahl et al. £5.50.

games written in BASIC, complete with source listings, descritpion

Cheap Video cookbook, D. Lancaster, £5.10.

Here is a brand new, super low cost tway to get words, pictures, and op-code out of a computer and onto an ordinary set with minimum modifications to either. You will find complete do-it-yourself nuts and bolts construction details with thoroughly documented and debugged software.

Microprocessor interfacing techniques. R. Zaks. £7.95. Interfacing is no longer an art, but a set of techniques of components. This book will teach you how to interconnect a complete system, and interface it to all the usual peripherals. It covers hardware and software skills and techniques, including the use and design of model buses such as the IEEE 488 or \$100.

Programming a microcomputer: 6502. C. H. Foster. £7.96.
This informal, well-written book may be just what you need to enter the world of microcomputers. Foster uses the 6502 microprocessor (used in the Acorn. Apple. iTT 2020, KIM-1. PET. etc.) as a basis for discussing the techniques of writing programs, although the principles covered apply to all computers.

The classic reference work, published by Texas instruments, on TTL. The method of finding out about the little beasties, with mysterious numbers on top



To provide a better service we have re-organised ourselves.
The following remain the same:—
Our shop is at 25 Brunswick Street, Liverpool.
Telephone order number 051-236 0707

The following are changed:

Mail order, software, engineering, accounts, etc., are now at :—

14 Castle Street, Liverpool.

Telephone (except telephone orders) 051-227 2535/6/7.

SMART 1

How to make a combined buffer and SK RAM board for the NASCOM without really trying

Mike Dennis

Introduction

NASCOM are now offering their expansion kits. You need to buy their buffer board before buying the memory or I/O expansion boards. This buffer board converts the 43 NASCOM expansion socket into the 78 was NASBUS. NASBUS uses an identical connector to the 77-68 kit that Newbear market, is readily available from either and consists of a 80 way socket on a 0.1" pitch — the two end pins not used. The actual mother board that carries extra expansion sockets for other boards is mounted vertically and the buffer board plugs in at one end. The mother board can be nothing more fancy than an 8" wide strip of Veroboard. Figure 1 should give you a rough idea of one way that it could all hang together.

I feel a separate buffer board effectively wastes potentially valuable square inches in the system. I also question the need for any EPROM sockets as you already have one spare on the NASCOM board; and I hear it on the grapevine that a cheap board that will take up to 8 EPROMs on one board is just around

the corner. It's almost as cheap and simple to interface to, and decode, eight EPROM's as it is one and, in any case, do you really want all that dedicated software at this stage?

As a result, SMART 1 was born, is NASBUS compatible and consists

of a combined 8" x 8" buffer board that provides all of the functions plus the added bonus of up to 32K of dynamic RAM (if your wallet can stand the strain!). At the time that this article is being written (Oct. 78), kits and a PCB are well under way

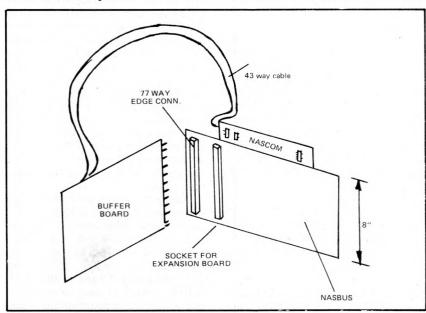


Fig. 1

and should be ready by the time that you read this article — more details of that later. First, we'll take a look at the basic concepts behind the final design.

Buffers

In its naked state, the NASCOM 1 board is completely unbuffered. In fact, there are so many ic's hung across some of the signal lines from the CPU etc., that there's not much drive capability left to play with. It is possible to interface to the NASCOM but some care needs to be taken in the designs as buffers are normally dead easy to implement in an original design. If you already have a design with on-board memory and/or I/O then you need to be able to disable these devices whenever you don't want to use them. The basic gating signal required can be a combination of MREQ and IORQ plus some address decoding so let us look at the memory expansion first.

Memory Expansion

The NASCOM provides Link 5 to facilitate this and when it is in the MEMEXT position, then a '0' on pin 40 on the NASCOM Expansion socket will enable the decoder (N36a)* to the on-board ROM and RAM. The memory map for the NASCOM is shown in Figure 2.

0000 | NASBUG 03FF | Space for extra EPROM 07FF | VDU RAM 0C00 | User RAM

Fig. 2

It would appear, then, that as long as we only take MEMEXT low whenever address 0xxx (where x represents an indeterminate hex number) occurs then this should satisfy our requirements and the simple circuit of Fig. 3 will achieve this. It is not as simple as that, however, due to the apparently little known fact that during refresh, the contents of the I register (used during interrupt handling) appears on the top eight lines of the address bus. If it happens to be Ox, then our simple decoder will think that N36a should be enabled and with certain combinations of 'x' will confuse the VDU and result in a scrambled display.

* to discriminate between SMART 1 and NASCOM, all NASCOM ic's are prefixed by 'N'.

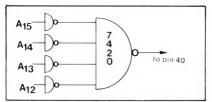


Fig. 3

The trick is to gate the signal to pin 40 with RFSH. In SMART 1, this decoding is done by IC13, 3/10 (IC3 pin 10) and 14/4. Links are provided on the inputs to IC13 to enable the necessary rejigging of the address decoding if you decide to put in 16K dynamics at a later date.

I/O expansion

Although NASCO have provided a link on pin 39 for gating with an external signal (IOEXT), if you want to expand the I/O you have to remove the PIO from the NASCOM board to prevent conflicts on the bus. This even applies whether or not you use NASCO's own expansion board. You will end up with one less PIO position than you thought you had. The reason for this is that there is a connection on the NASCOM board from N45a/1 to N46a/2 and is either a '0' for ports 0 to 3 or a '1' for ports 4 to 7 (the PIO). This is the same connection that will be used for IOEXT. The basic idea should have been similar to MEMEXT in that a '0' enabled the on-board ic's and a '1' disabled them. Unfortunately, a '1' on pin 39 will therefore also enable the onboard PIO and so this line cannot be used exclusively to decode the onboard ports whilst still retaining the facility of the PIO. I did contemplate transferring the PIO onto SMART 1 but in the end decided against it due to lack of space.

What else do we need to consider? For a start, we need to buffer all the outgoing control signals such as $\overline{RD},\overline{WR}$ etc., and the address lines ${\rm A_{0}}$ – ${\rm A_{15}}$. These are all unidirectional and could be buffered with ordinary low-powered Schottky TTL. However, we might want to disconnect the NASCOM signals from the bus at a later date and, as it is a relatively simple matter, we can put these signals through tri-state buffers, IC24, 33 and 34. The data buffers need to be bidirectional and so two tri-state buffers (IC 11 and 12) are connected back-to-back.

Normally, the NASCOM will talk to the world and so IC12 is enabled unless some other device wishes to talk to the NASCOM. The device must signal its wish to talk to the NASCOM by pulling \overline{DBDR} low which disables IC12 and enables IC11. \overline{DBDR} is made an open collector line and so any other boards plugged into NASBUS can use this line.

All five buffers are disabled when BUSAK goes low indicating that the NASCOM CPU has relinquished control of the bus. All the outputs from the buffers are fed onto the NASBUS and certain control lines are used by the on-board memory. As a result, where necessary, additional buffer gates are used to minimise the loading on the bus by the memory and IC5/12 and 10 in the \overline{WR} line are an example of this. The actual buffer chips used in SMART 1 are 81LS95 or 97's and have worked perfectly satisfactorily with all the NASCOM boards that I have tried. In the unlikely event of there not being sufficient drive available on your particular NASCOM then you will have to insert some National 8836's between NASCOM and SMART 1. I have not made any provision for this, apart from some links in the lines to IC12, as you will need eight packages to do the lot, which will take up a lot of room. I found that I didn't need them. That just about completes the buffering.

Next we'll have a look at the memory available in SMART 1 and see how that's done.

Dynamics are cheap

As I mentioned in a previous article, dynamic memory doesn't knock a hole either in your pocket (at least, not for 4k RAM's) or your power supply. There are various devices around but the most logical type is the 4027 which is in the format of 4k x 1. This is virtually compatible with 4116's which are 16k x 1 and so, providing the original design caters for the slight address changes necessary, the upgrade can be made quite painlessly apart from the cost! How do dynamic memories of this type work?

To address 4k of memory will require 12 pins for the address and four more are needed for the power supply feeds (+12, +5, -5 and Ov). This doesn't leave us with many pins left to get data in and out, etc., if we use the 16 pin package that industry prefers. Fortunately, these memory chips have been designed into an array of 64 rows by 64 columns. If we first of all feed in a 6 bit row address and latch it inside the chip then we can use the same pins to feed in the 6 bit column address and leave the chip to combine the two addresses into the required 12 bit address. Selection for the row address or column address is performed by IC1 and 2 but we still need to generate two negative going clocks to latch in the two halves of the address. These two clocks are called \overline{RAS} and CAS and need careful implementation.

If we send just RAS and the row

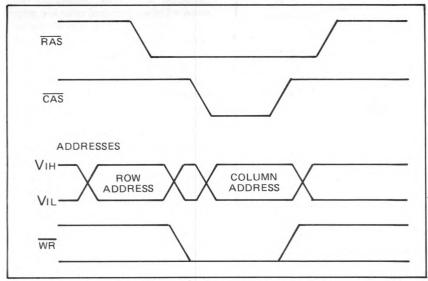


Fig. 4

address, then the chip will perform a refresh cycle and keep the data inside the chip valid. We still need to cycle through all the combinations of row address but thankfully the Z80 automatically does this for us. Sending just CAS will tri-state the on-chip data output latch and so present a high O/P impedance enabling us to connect several blocks of 4k bytes of memory together. If we send RAS then CAS, we will access the specified bit and, depending on the status of the WR pin, perform a read or a write and enable the output latch. The basic waveforms are given in Figure 4. This completes a very cursory look at the internal workings of the RAM and I suggest that you get hold of some data sheets for any further bed-time reading that you may wish to do!

I have deliberately ignored one pin (CS) until now. This is because in the 4116 chip, this pin is used for the seventh address line (remember that a 14 line address is now required). If we allow a combination of RAS and CAS to occur for a valid address. then we can dispense with CS completely and permanently tie it low. However, we must remember to allow for expansion to 16k and link E does just that. The other links from F to L are there to accommodate the changes necessary to the address lines incoming to IC1 and 2 for the 16k upgrade - see 7b.

We need to always allow a CAS through as soon as possible after a valid memory read or write in order to disable the data output latch. A suitable signal would be \overline{MREQ} but it is rather too long for our requirements. Instead, we clock it through a latch about one clock cycle later on and use \overline{MREQ} again to clear the latch down so that \overline{CAS} will disappear at the correct time — see Figure 5. This also gives us the appropriate delay requirement after \overline{RAS} for whenever we really do want to access the chip.

However, we must inhibit \overline{CAS} during \overline{RFSH} and so there is some further gating necessary. The generation of \overline{CAS} is provided in SMART 1 by IC5/2, 4a, 9/6, 8/1 and 9/8. This signal is in fact used to switch over the address multiplexer (normally switched to the row address) and one of the spare inputs to this multiplexer is used as the actual \overline{CAS} strobe to allow for any timing delays as the multiplexers changeover. \overline{CAS} is further buffered by a normal TTL gate $-\overline{IC14/6}$.

RAS is needed either during refresh or whenever a valid address has been recognised. Since we are designing for two blocks of memory, there are two RAS signals required. The actual gating is performed by IC6, 3/4 and 1. IC3 is a standard TTL device in order to provide adequate drive to the inputs on the chips.

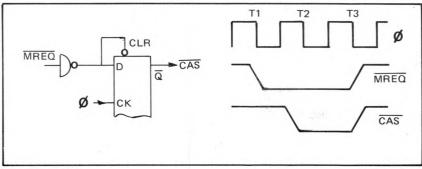


Fig. 5

Since we've gone to the trouble of buffering the bus, we really ought to do the job properly and buffer the output of the RAM. This is not done to prevent bus conflicts, since CAS will tri-state the RAM's anyway, but is done to provide sufficient drive for future expansion. We're going to do this job properly, right? We need to enable the buffer whenever either valid address is present together with RD and MREQ. This is done with IC6/13, 3/13 and 9/4. We also must remember to take DBDR low and that is done with IC14/2. There are just three minor points left to explain.

The first is that the line labelled RAM DISABLE can be used to access a ROM instead of RAM when they both live at the same address. The line is open collector and is pulled down low to disable RAM. If wish to use this facility on SMART 1, then simply connect link M. The second point is that the address bus is not guaranteed to be valid past the rising edge of MREQ on an Op Code Fetch. The trick is to latch the four important address lines (A₁₂ to A₁₅) while MREQ is high. This will then prevent any spurious decoding of valid addresses occurring at the wrong time which would cause a 'glitch' on the RAS lines and possibly destroy one row of data. The latch is IC10. One added bonus of doing this is that the 7475(IC10) has complementary outputs which is just what we need on other boards for decoding other addresses. You could use some of the spare lines on NASBUS to carry the latched address lines.

The final minor point is to modify the Reset line due to the use of dynamic RAM. Since these chips need continual refreshing which is done by the CPU, any ham-fisted use of the normal reset line will suspend all operation within the CPU and hence there will be no refresh. We use the reset key to trigger a monostable having a short time constant. The triggering must be synchronised to M1 to prevent spurious operation of MREQ, just after reset, upsetting our RAM. This reset is achieved using IC's 5/4, 4b, 15 and 9/12. Power-on reset must also be automatically provided for since there are no M1 cycles available on switch on. The reset line to NASCOM pin 12 on SK1 must be disconnected from the NAS-COM board and taken to NASBUS pin 10 instead. This enables you to use the Reset button on the keyboard. Alternatively, you can use a separate reset switch connected to NASBUS pin 10 and use the keyboard Reset as well if you aren't worried about corrupting your data in dynamic RAM - see 7c.

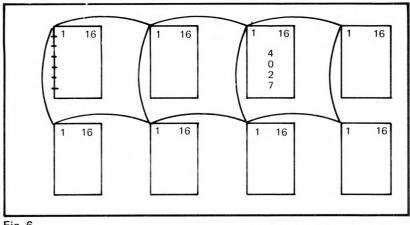


Fig. 6

Constructional details

The only critical layout is for the dynamic RAM. The power lines should be gridded - Figure 6 shows what I mean by that. The reason is that most of the energy during operation of the dynamic RAM is supplied by the decoupling capacitors in the form of a very short burst of some 60mA per chip. The actual drain on the power supply is minimal and I measured a current drain of 200mA from the +5 supply and only 10mA from the +12v rail. The latter was only an average reading but still indicates that your existing power supply should hardly notice the addition of this board.

A 0.1uF capacitor should be connected between +12v and ground every other device; and a 0.1uF between -5v and ground alternately with the previous capacitors. A 10uF

tantalum should be connected between +12v and ground near the array and perhaps a 3.3uF could be put between -5v and ground. The +5v rail should be decoupled with a few 0.1uF capacitors but is not nearly so critical as that required for the other two rails.

Figures 7a-d shows complete circuit diagram and Figure 8 ties up the loose ends! A printed circuit board and/or kit is being made but at the time this article was being written, the final price had not yet been assessed. However, a conservative estimate puts the total cost for buffer board, ic's and 8k of RAM at under £90.

PCW For more details write only, with an sae, to the author at Black-berries, Sherriffs Lench, Evesham, Worcs. PCW.

SMART 1 I.C No's. 1 - 74LS157 6 -74LS02 11 -81LS95 7 - 81LS95 12 - 81LS95 3 - 74028 – 74LS02 13 -74LS155 4 - 74LS74 9 — 7414 14 -7405 5 - 74LS04 10 -74LS75 15 - 7412116-23 = 4027 24 = 81LS97 or 81LS95 ALL POWER SUPPLIES ARE PIN 7 = 0v PIN 14 = +5v25–32 = 4027 33–34 = 81LS97 or 81LS95 APART FROM:-+5v +12 20 81LS95/97 10 74LS75 12 5 8 74LS155/157 16 16 9 8

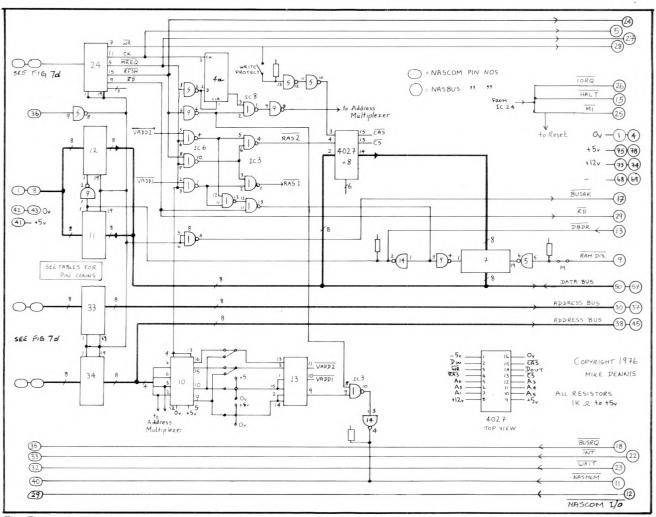


Fig. 7a

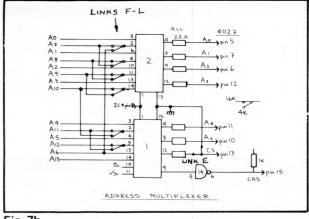


Fig. 7b

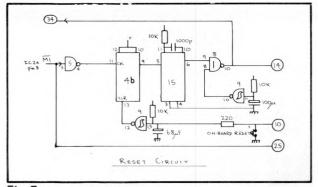


Fig. 7c

	+5v = Pin 20	MEMORY C	ONTROL
	Ov = Pin 10	I I I I I I I I I I I I I I I I I I I	ONTHOL
Pin 30 —	16 15	24 RFS	
27-	4 5	► 27 MRE	
28	12 11 8 24 9	5 CLO	CR
26	8 24 9	29 RD	
28	2 3	25 MI	
31	14 13	15 HALT	
29	18 17	26 IORQ	
	19 919	Las long	
	ICI and 2		
A0 - A7	33	NASBUS ADDRESS BUS	
	_	/	
	1 19		
NASCOM PIN	9 9		
NO's AND BUSSES	* *	—	
003060	1 19 ^		
BUSAK A8 - A15	34	NASBUS ADDRESS BUS	
	-	J NASBOS ADDRESS GOS	
_5		5 5 6	
Pin 36 9 08		i,jö	17 BAG
7 III 30		6 0	
LINK	;	ON-BOARD RAM I/P's - Pin 2	
	5) 12	& BUFFER (IC7)	
	4 2		
	0 0	<u></u>	
	9 2 4	NASBUS DAT	A BUS
DATA	21		
	+		7
	1 19		
	7 11		
		1	
			from 14/2
			DBDR
Pin 35 —		18	
		BUSHQ	
Pin 33 ————	-	22 INT	
01 00		23 WAIT	
Pin 32 —		23 WAII	

Fig. 7d

DESIGNATION	PIN NO.	Reserved A16 - A19?	46 - 49	- 12v	70 - 71
	1 - 4	Reserved D8 – D16?	58 – 65	Kevwav	72
0v Spare	6 – 8	Unused	66 – 67	+ 12v	73 – 74

Fig. 8

Situations Vacant

PCW is read by a vast number of the most intelligent and upwardly mobile people in Britain. Advertise your job and staff vacancies here.

EXPAINSION



The Specialists in Micro Computers — in larger premises — have created exciting opportunities for Computer Professionals living in the Cambs/Herts/Beds area.

- Test Engineer Printed Circuit Boards and Systems
- Software Support Experience of Assembler and High Level Languages
- Design Engineer To work on our future products.

Phone or write, stating experience, for descriptions of current vacancies and application form. Contact:

Comart, P.O. Box 2, St. Neots, Cambs. PE19 Tel: Huntingdon (0480) 215005

NATIONAL SALES EXECUTIVE

We are diversifying our activities into the Electronic Letter and Parcel Scale market with exciting, brand new products. The selling effort will initially be directed into the United Kingdom, but once established we would then wish to explore the full potential of this product in Europe, Middle East, etc. The successful applicant should ideally be knowledgeable of Microprocessors and be marketing oriented. Company Car. Pension and fringe benefits plus good salary. Based in North West Kent. Apply in confidence to Box 51.

EB EB

OHIO SUPERBOARD II NEW-ON DEMO

For electronic buffs. Fully assembled and tested. Requires +5V at 3 Amps and a video monitor or TV with RF converter to be up and STANDARD FEATURES running.

Uses the ultra powerful 6502 microprocessor

8K Microsoft BASIC-in-ROM Full feature BASIC runs faster than currently available personal computers and all 8080-based business computers

4K static RAM on board expandable to 8K Full 53-keyboard with upper/lower case and user programmability

Kansas City standard audio cassette interface for high reliability

Full machine code monitor and I/O utilities in ROM

Direct access video display has 1K of dedicated memory (besides 4K user memory), features upper case, lower case, graphics and gaming characters for an effective screen resolution of up to 256 by 256 points. Normal TV's with overscan display about 24 rows of 24 characters; without overscan up to 30 x 30 characters.

EX-STOCK — £263

Please phone to check availability or send £10 to reserve one and pay the balance on delivery

INTERESTED IN HOME

FREE B BUG valued at £23.00 plus 10 x C12 cassettes valued at £4.00 Standard Modulator valued at £2.25 WITH EVERY NASCOM

£60

Start now and don't get left behind THE NASCOM 1

is here Ex-stock with full technical services Plus the opportunity to join the fastest moving club of personal

computer users enabling you to get the most our of your computer. You can OBTAIN and EXCHANGE programs and other software - many now available.

The Powerful Z80 Microprocessor Professional Keyboard 1 Kbyte Monitor in EPROM 2 Kbyte RAM (expandable) Audio Cassette interface Plugs into your domestic TV Easy construction from straightforward instructions

no drilling or special tools

 Just neat soldering required.

Only £197.50 + 8% VAT (includes p & p + insurance) 2.95

6.90

2.95

2.95

Manuals seperately Z80 programming Manual Z80 Technical Manual PIO Technical Manual (All prices add 8% VAT)

NEW LOW PRICE £165

Power supply suitable for NASCOM 19.90

NASCOM AD ONS - Nascom improved monitor B Bug (2K) *Four times tape speed *Direct text*entry without featuring -ASCII *Extended keyboard facility *Additional useful subroutines £23.00

Nascom Vero Case £22.50

Nascom Music Box Kit £9.90 (write your own tunes and play them on your Nascom Complete with full documentation).

Nascom Joy Stick Kit £14.90

GRAPHICS ADD ON BOARD £9.90 Complete kit to upgrade your NASCOM for graphics capability includes full documentation and demonstration program.

MODULATORS UHF Channel 36

Standard 6 meg band width £2.25 High Quality 8 meg band width £4.90

SHORT C12 CASSETTES 10 for £4.00 FOR COMPUTER PROGRAMMES

KEY BOARD

756 GEORGE RISK

Brand new professional ASCII keyboards (USA) Full technical details

included. RRP £60.00 Only £49.90 +8% VAT

Ready built, tested and quaranteed.



TRS 80 SOFTWARE NEW £39.00 100 MIXED PROGRAMMES on cassette

Educational Games, Graphics, Finance, etc. on 5 cassettes plus Full Documentation.

COMP PRO Mixer

Professional audio

mixer that you can build yourself and save over £100.



6 into 2 with full equalization and echo, eve and pan controls.

All you need for your own recording studio is a stereo tape or cassette recorder.

This superb mixer kit has slider faders, level meters and additional auxilliary inputs

Only £99.90 plus 8% VAT for complete kit Plus FREE power supply valued at £25.00

DISCOS STAGE MIXING **HOME STUDIOS** AND MANY OTHER APPLICATIONS



Orders over £5 post and packing free otherwise add 20p. Please make cheques and postal orders payable to COMP, or phone your order quoting BARCLAYCARD or ACCESS number.

OPEN — 10am to 7pm — Monday to Saturday CONTINUOUS DEMONSTRATIONS







can define.

280 Based computer.

32K of RAM on booker-on 4K Monitor

Excellent bit-mapped graphics (512 x 240 point

esolution)
full 79 key dp keyboard including 16 key numeric pad ull ASCII)

g-in ROM facility (e.g. 8K BASIC, (supplied),
sembler/editor, word processing etc.) so that you
n change your language or utility by simply pluggi
the one you want.

DISK SYSTEM as shown
MICROPOLIS \$100 disks — 315 K bytes per drive
Drive 1 (includes \$100 controller,
Micropolis M DOS and BASIC software) £649
Additional 315 K bytes drives (up to 4 per controll
Cables and regulators for 2 disk system £41

PRINTER as shown ANADEX DP8000

BOOK SHELF
LOW PRICES FAST SERVICE!
Vol 0 The Beginner's Book......
Vol 1 Basic Concepts +
Vol 2 Some Real Products (June 1977)

1977).
Microprocessor series, by Rodney
Zaks C201 From Chips to Systems .
C207 Interfacing Techniques
Microprocessor Systems Design by

8080 Software Guide & Cookbook

8080 A/8085 Assembly Language

Programming £6.50
6800 Software Guide & Cookbook from Scelbi

EXIDY SORCERER 32K RAM computer (Add £9 for UHF output)16K RAM computer €69 £210

ADDITIONAL SOFTWARE FOR

Z80 Microcomputer Handbook by William Barden


William Barden
Structured Programming & Problem
Solving with Pascal
ISBN 0-138-54889-2 (1978) 385 pages
by Kieburtz "When will your
microcomputer speak Pascal"
BASIC Computer Games
Microcomputer delition
Best of BYTE Vol 1 (1977) 376 pages

Best of CREATIVE COMPUTING
Vol 1 (1977) 326 pages
Vol 2 (1977) 326

on NASCOM 1 cassette......
MOI MINO PILOT powerful text editor and interpreter in ½ KB!

POLIS STOCK CONTROL (INVENTORY)
PAYROLL
ACCOUNTS RECEIVABLE
LEGGER
PERSONNEL

THE TRS-80 (SPECIAL SCOOP) Low Priced, Ready to Go!



Level-II with 4K RAM

Improved graphics, print formatting, and a faster cassette transfer rate are features of Level-II BASIC.

Level-II with 16K RAM

A combination of 16K RAM and the powerful Level-II BASIC produces a system capable of handling most demands.

PLUGS INTO YOUR OWN TV

£499

KEY BOARD ONLY

COMPLETE WITH UHF MODULATOR

UK POWER SUPPLY - £9.90 + VAT

ATTENTION! SAVE £90 TRS 80 & APPLE II USERS

16K UP HALF NORMAL £99 only a screw-driver is required.

Simple to fit-

LIFETIME **GRADE KIT** PRICE **GUARANTEE**

ITHACA AUDIO

Z-80 cpu board. Featuring

On board 2708 EPROM.
Power on jump. ★ Selectable wait states.
8080 or Z-80 I/O addressing modes.

★ 2.0 MHz or 4MHz. ★ DMA. ★ 2.0 MHz or 4MHz. ★ DMA. ★ Power: 8v 1 Amp, +16v 100mA, -16v 50mA. Bare printed circuit board £26.25 Assembled and tested 2 MHz £130.00 Assembled and tested 4 MHz £150.00

S-100 bus products from the experts.

8K Static RAM board

**Selectable wait states. ★ Two independent 4K halves. ★ Fully buffered.

** Selectable wait states. ★ Two independent 4K halves. ★ Fully buffered.

** Uses 2102L-1. ★ Power requirements: + 8volts 1.4 Amps.

Bare printed circuit board £17.90

Assembled and tested (450nS) £110.00

Assembled and tested (250Ns) £130.00

ATARI VIDEO SYSTEM The Best 200 Games plus REDUCED TO £139

£9.90

£7.90

£7.90

SAVE

Cartridges £13.90 each

£5.90

£7.20

€6.90

£2.00

€5.00

PET COSTS LESS AT COMP and it's a pedigree (RRP £550)

The No. 1 Personal Computer in the U.K. £499 SAVE

£50 for the first time user and the professional check out the PET, the world's most popular personal computer.



NASCOM IMMEDIATE **EXPANSION S100 from COMP** -strongly recommended

The only available S100 motherboard kit (fully buffered) that plugs directly into your Nascom. Designed for the insertion of \$100 boards (e.g. Static RAM, EPROM and discs etc.).

S100 Motherboard/Buffer (Complete kit + documentation)

Suitable 8K Static RAM Memory 2125 £110 (fully assembled tested and quaranteed)

Motherboard comes complete with 2K Tiny Basic On cassette.



For technical and sales literature send SAE to: COMP COMPUTER COMPONENTS (Exidy UK Sales), Freepost, 14 Station Road, New Barnet, Herts. Tel: 01-441 2922 (Sales) 01-449 6596 Telex: 298755

TAKE ADVANTAGE OF OUR SHORT DELIVERY TIME.

All prices exclusive of VAT ADD £6.00 FOR SPECIAL DELIVERY ON LARGE ITEMS



Tyrone Crudis

PCW Readers should refer to Vol. 1, No. 2 for the first PET Review by our Consultant John Coll. We were waiting for just such a brilliantly written article before presenting a devotee's account of the PET. This acolyte prefers to remain anonymous: his pen name is from the Latin "Tyro nec Crudis"; a free translation gives, "a newcomer but not without experience". PCW

I selected PET over all available competitors by making a list of desired features, present and future, and then drawing up a matrix of vendors vs. specs to determine who offered how much of what I wanted and at what price. The matrix was constructed in October 1977, so don't ask me for a copy: it's hopelessly outdated by dropouts and new additions. Decisions made, finances shuffled, and wife mortgaged, I took delivery in late April, '78, so that by mid-June, when John Coll's rather curt review of PET was published, I already had many happy flying hours under my belt.

I'm sorry Mr. Coll couldn't get a PET for long enough to please him, and I'm sorry that, as a reader later pointed out, it seemed to show in the tone he took. Can anyone tell me what computer he was comparing it with that can be had for £695 including keyboard, VDU, cassette, monitor, 6K operating system and 8K

BASIC in ROM, power-on jump start, lower case, 63 graphic symbols, and VAT? You have to purchase APPLE-SAUCE or CANDY LEVEL II "extra cost options" to get the Basic that is standard with PET. And ask your friendly computer dealer if Brand X can retrieve named files. That is, when you print LOAD "PONTOON" will the computer search the cassette, rejecting all other programs, until it reaches and loads the one you have selected? Ask him whether you can intermix characters and graphics on the screen. Ask what extra cards you have to buy before you can communicate with the outside world! Ask him if you get more than one array or more than 26 variables!

The author goes for a ramble with his PET

Well, I, who have no connection with the manufacturer or related industries, feel that an injustice has been done to PET (did you guess?) and I propose to ramble for 3000 words or so to try to correct that situation. Some of the time I'll be agreeing with Mr. Coll and emphasizing some of the positive points he makes. Elsewhere I'll be disagreeing with him, taking issue without, I hope, giving umbrage. And now and then I'll be

bringing up a few facts that have developed in the time since he wrote.

It might be well to start with that last category. Documentation is vastly improved from the early days. Here is a list of what I have on hand, all but one available from Commodore, UK.

1.) "An Introduction To Your New PET": 38pp typeset with many illustrations; a good head-start for the totally uninitiated new owner and a handy reference for PET's BASIC vocabulary.

2.) "PET Communication With The Outside World": 53pp, matching format to the above: describes the IEEE-488 interface, parallel user port, etc., how tape files are recorded, how to patch a few bugs in the tape handling section of ROM, and other I/O information. (PCW But see PCW Vol. 1, No. 11 article "Unravelling the PET Bus") 3.) "Commodore PET Users' Handbook": 134pp mimeographed, evidently generated by Commodore UK in a hurry to fill the gap. Far from perfect, it nevertheless is full of useful information. Some samples are: A discussion of error messages which the computer generates. There are over 30, many identifying the program line number in which the programmer has erred. Space hints, speed hints, and hints on converting programs written in other dialects of BASIC. Discussion of the USR function, which allows the programmer to create a machine-language subroutine callable from RASIC

4.) "MCS 6500 Microcomputer Family Hardware Manual": 165pp spiral-bound fully detailed descriptions of the MCS 6508 CPU and its support chips.

5.) "MCS 6500 Microcomputer Programming Manual": 240pp, format matching the above, Xerographic reproduction of photographically-reduced typescript. Complete explanation of machine-language operations.

6.) "Condensed Description of the Hewlett-Packard Interface Bus": this is an H-P publication, also available from Commodore, which in 18 printed pages with diagrams gives concise details of what is now almost universally referred to as the IEEE-488 Bus.

7.) Four issues of the (UK) "Commodore PET Users' club Newsletter": each issue has been full of useful data, programs, ads for other vendors' programs and add-on devices, and listings of Commodore's program library (nearly 100 items at present, including disassembler, machine language monitor, machine code handler, and hex editor and loader.) A nice renumbering program, not listed here, is available elsewhere and a desirable addition to anyone's formulary. The current issue of the CPUCN is 41pp, well-reproduced from typewritten material.

8.) Six issues of the (USA, non-vendorrelated) "PET User Notes": everyone should have these! An airmail subscription is \$12 from PET User Group, Box 371, Montgomeryville, PA, 18936, USA. They're full of inside information on the manufacturer's plans, games, users' hints, utility programs, ads, and a library now numbering over 90 contributed programs available at \$2.00 for the first program plus \$1.00 each for each additional program up to four per tape, or free in exchange for donated original programs of quality. The current issue is 16pp of small print, well-printed, and much denser than CPUCN. Features in this issue alone include an article on optimizing tape head alignment, a program which indexes the tape for storing multiple programs by timing in fast forward, another on changing BASIC statements while a program is running, a schematic for a game console with two joysticks, two pushbuttons, and a loudspeaker, and many others. I am taking the liberty of reproducing elsewhere here a fascinating and really testing four-line game, also included in this one typical issue

I did not find any of Commodore's advertising material misleading, with one exception: they refer to multidimensional arrays as 'matrices', and I had therefore expected to find matrix commands in BASIC.

The author's PET is pretty

What are some of the things which John didn't mention or didn't emphasize sufficiently in my prejudiced opinion? Let me talk about the video display. I don't know what bandwidth the monitor provides, but it's far above what you can get from any unmodified home TV, and the effect is electrifying if you've never seen anything but an RF-modulatordriven home idiot box. "Crisp" isn't a strong-enough word. In REVERSE mode, with white screen and dark characters and graphics, it is even more effective, as the normal spot bloom works to make lines even thinner and sharper. You can select NORMAL or REVERSE mode character-by-character. Let me give you a feel for the display by explaining that it contains 40 X 24 = 1000 "pixels" or picture elements, each with its dedicated memory byte, any one of which can be read and changed with PEEK or POKE. Each picture element consists of an 8 X 8 contiguous dot matrix. There are no forced spaces or columns as in some micros, so that the 63 special graphics available in SHIFT mode can be connected together to form continuous lines and complex pictures. (see Figure 1).

Compare this with what you can do with Brand X and six squares per pixel! Those who lust after color, incidentally, should be reminded of some facts of life: color TV resolution is inherently worse than B & W TV resolution. Professional color monitors are great, but very expensive. On top of the poorer resolution there are further restrictions on the number of color changes per inch, due to bandwidth problems as the effective bandwidth per color is $\frac{1}{3}$ of the total for a three-color screen, so pure color thin vertical lines are not possible.

Have you heard that Commodore has already delivered over 5000 units in the UK alone? That they are now to be built here, initially at the rate of 500 per month? This kind of market response in a few months in the face of Commodore's exceedingly low-key advertising bodes well for a tremendous body of dedicated users which will make moot the questions of tape-exchange compatibility with other manufacturers' machines raised by J.C.

CUTS is no more a universal standard for cassette tape recording than several others he does not mention. I think Commodore have done well to go their own way with a tape recording technique that uses a full redundancy check for highest reliability. (Yes, each program is written twice on the tape, and readout is not passed unless the two versions are identical.) Of the many sources with which I have exchanged tapes so far, not one "foreign" tape has failed to read on my machine the first time. To be fair, I have heard of others who have had a problem; this invariably is solvable by a very slight adjustment of the tape head alignment.

The author jiffies around the Clock

John (I'm beginning to feel like an old friend) criticizes the pseudo-random number generator because it is not truly random. That's like requiring the Thermos Bottle Company to call it a pseudo-vacuum flask! Every micro BASIC RANDOM function I'm aware of is equally "pseudo", and this fact is well known. PET's RND(X) has the useful special features that the choice of a plus or minus argument determines whether you will always get the same number for a given argument (useful for testing) or a series of differing numbers (a different series for each argument). For a given positive argument or seed the same series will always be generated, starting with the same number.

I overcome this where it is a problem by using PET's clock to run off a number of terms in the series corresponding to the time in jiffies since startup, before entering the series in the program. PET's clock? Nobody told you that the firmware includes a real-time clock? It counts jiffies (units of 1/60 second) since startup, non-resettable, always accessible as the dedicated variable TI. It counts clock time, six digits of hours, minutes, and seconds, resettable to real time and accessible as TI\$. There are also 1 µsec and 250 µsec clocks, and two which step at about 4-sec and 18-min periods respectively. This whole subject is treated exhaustively in the article, "Measuring time on the PET and Other Microcomputers" by Larry Tesler in the magazine "People's Computers", Vol. 6 No. 5. p48, no doubt available from advertisers in PCW.

The very same issue contains a listing for a program called DRAW 8K, which gives you repeat keys in eight directions! Select a graphic, hold down the proper key, and draw a line of symbols on any horizontal, vertical, or diagonal! A great timesaver. If you get as good as I am, you, too can draw Fig. 1. The program also saves your drawing either as a data file or as a BASIC program on tape and includes a mode which the four-squares-to-a-pixel graphics (16 of them, count 'em, including REVERSE field of the first eight, see Fig. 2) to draw with a resolution of 76 across by 48 down. Perhaps if there's enough interest the editor will seek permission to reprint this article. If he does, I will volunteer to fix all the devious spots which gave me a week of work before I had the program up and running. This four-square-per-pixel mode makes PET highly suitable for display of the famous game of LIFE. Those of you

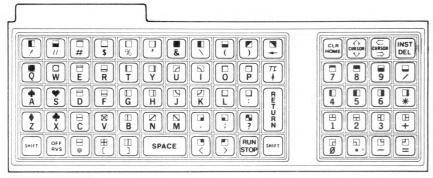
who don't know what LIFE is have only the editor to complain to.

For the inner circle, let me just say that Frank Covitz in the USA has developed for PET a machine-language LIFE program, 64 X 64 elements, large enough to display all but the monstrous growth patterns at a rate of better than two generations per second! How chagrined I was when my 24 X 40 Life, written in BASIC and taking up to two minutes per generation, became obsolete. The new program is available from PET User Notes in the USA aforesaid. I don't mind giving them the free advertising since they're a non-profit society. Why don't you drooling PET lovers out there buy £4.50 worth of international postal thingummies and send them \$7.00 (\$5.00 plus \$2.00 for airmail) asking for LIFE 64 X 64, QUBIC, 24-SEC. ELIZA, and STARTREK IV? 24-SEC. QUBIC is three-dimensional Noughts and Crosses, 4 X 4 X 4, in high-speed machine language.

ELIZA is a micro version of the famous full-scale program, an amusing attempt to portray the computer as a psychologist. STARTREK IV uses every byte in the box and extensive compression techniques to give you all the standard features of the famous game as seen on many much larger computers plus the advantage of PET graphics for a continuallyrefreshed display. STARTREK IV is another program the editor might be interested in getting reprint approval for. Apparently it's numbered IV because it is three generations ahead of other commercially-offered games with things called Klingons and Enterprises in them. I assure you that when you load it and write PRINT FRE(E), the number you'll get will be less than 400 bytes, and you'd better leave them available in case the program decides to open a new array in midgame. (The dedicated function FRE (X) gives you the number of bytes of available unused memory at any time, another unsung PET extra.)

The author cannot resist crowing

A few more goodies to crow about: on power-up start, a checkerboard pattern is written and read back to check the entire memory, and an all -OK message is displayed. Other diagnostic routines are also built into the ROM and are useable by any authorized PET dealer who simply plugs into the user port and runs a complete diagnosis a la VW without opening the case. The famous MOS 6522 Versatile Interface Adaptor is the power-behind-the-throne of the IEEE-488 bus provisions. It would take another article the size of this to detail its many functions. Let me



The keyboard

whet your appetite by stating that Commodore list over 128 IEEE—488 compatible devices from various manufacturers, and that the bus is fundamentally a 16-line cable which goes in parallel to up to 15 such instruments. One at a time may be the controller, one a talker, and up to 14 may be simultaneous listeners.

A network of PETs! Eight lines transmit serial bytes and eight lines are used for timing and control. Seven-bit ASCII code is used, with the eighth bit available for parity check or other uses. It accommodates asynchronous communication over a wide range of data rates. Eventually, in my 'umble hopinion, IEEE-488 will be the standard for printers, display devices, and the vast family of controllable scientific instruments and data logging devices. I understand that it is also under consideration by the IEC as an international standard.

The 6522 VIA can also be used to generate complex timing patterns, service external interrupts in a burglar or fire alarm system, generate fixed-duration solenoid-driver pulses, interrupt the main program to display time of day at desired intervals, generate pulse-width-modulated signals for radio control of robots or remote devices, synthesize waveforms for sound effects or game controls, and many other mind-boggling applications. Get the chip spec from Commodore if you don't believe me!

The user port contains an eight-bit parallel input-output register in which each bit can be individually programmed as an input or an output, plus TV video and TV horizontal and vertical sync for external displays. Why don't they tell you all this? They're afraid you'll overload, crash, or abort under the impact of it all! Ekshluh, I think they wrongly visualize their market as the top income level of the group which buys TV games, and they hope they'll sell you first and get you to learn BASIC second. Perhaps we shouldn't disillusion them!

The PET printer is promised for any day now, and may have been seen by the time this is in print. I am told that the original version has been scrapped and that the new version will use the C. Itoh mechanism and will be available in roller and tractor form feed options. The specs are expected to include upper and lower case, double-width characters, complete graphics, a programmable character, and special formatting such as left, right, or decimal point alignment and others, apparently under the control of an on-board chip. Memories of FORTRAN!

The author does a Schweppes

You-know-who objected to the keyboard, saying that the keys were too small to use comfortably at speed. For your information, in case you haven't been able to scrounge some hands-on time, they are on 1/2" spacing. My typewriter keys are on 34" spacing, but the significant difference to touch-typists is that typewriter keys are offset row to row, where PET keys are all in straight columns. You will probably not be able to touch-type on your PET. By the same token, you will probably not have two-key rollover on your typewriter or be able to insert characters or delete them, with the line opening up or closing down in length accordingly. I find the speed which I achieved after a few days' practice to be highly satisfactory, and consider that the criticism is a quibble.

On the other hand, it is a major defect that the keys are marked with an anodized aluminium stick-on label instead of the industry-standard twoshot moulding wherein the character goes through the full depth of the key and cannot be worn out. In an attempt to keep prices down, Commodore has settled for a key label which wears away in a few months to be almost illegible on the most-used keys. True, you have learned the keyboard by heart by that time, but what about your nubile young friend of the opposite sex whom you want to impress? What about the cosmetic effect? Speak, PET, and tell us what you plan to do about it!

The author fulfills a promise


Oh, yes! Here's that four-line game I promised.

It's by Andy Fraley of Reading, PA, USA. The object is to move yourself ("*") through the maze to the "\$" within the allotted time, using the key "5" to go down, "4" to go diagonally left and down, "6" to go diagonally right and down, and "9" to go to the right.

SHORTMAZE

- 10 PRINT "clr": FORI=32808TO33765: POKEI,INT((3*RND(10))+1)*32: NEXTI
- 20 TI\$="000000":A=32768:POKE80,0: POKE84,39:POKE86,41:POKE89,1: POKE85,40
- 30 GETS:A\$=STR\$(PEEK(S+80)):A= A+VAL(A\$):IFPEEK(A)=64ORTI\$ ="000100"THEN10
- 40 POKE33767,36:POKEA,42:PRINT "h"SPC(12)TI\$:GOTO30

I'll leave it to your imagination to add instructions and win-lose readouts.



SIRTON PRODUCTS We specialise in the S.100 Bus System with 8080 or Z.80 CPU'S. MAINFRAMES 790 Starter Kit featuring on board knubbard 2K Manitar, 1K

MAINFRAMES	-	780 Starter Kit featurin	ng on board	keyboard, 2K Monitor	11	K RAN
Desk Top, with power supply, motherboard & fan etc.		2 x 8 bit I/O Ports, Pro				5.00
Desk Top, with cut outs for Minifloppy Disk Drives	£255.00	BARE BOARDS				
SIRTON VDU Self Contained Unit		Z80 CPU Board	£26.50	8080 CPU Board	c	25.5
16 lines 64 characters, 1K RAM, case, power supply and	b	8K RAM Board	£19.75	Proto-Type Board		13.5
UHF modulator, with Reverse Video and Flash etc.	£ 97.50	EPROM Board	£22.50	Video Board (50 Hz)		
Serial Interface 110 Baud Crystal Controlled	£ 16.75	Extender Board	£18.75	Video Board (50 Hz)	L	22.5
Serial Interface 75-1200 Baud Crystal Controlled	£ 26.75		110.75			
KEYBOARDS		FLOPPY DISKS		Lindo o		
56 key - George Risk ASCII output - built	£ 49.90	SHUGART SA400 F	loppy 5¼"	(built)	£1	190.0
56 key - George Risk ASCII output - built, in case	£ 64.50	HARDWARE				
Sirton touch type ASCII output, with case - kit Down	to £32.50	S100 edge connectors	s solder tail		£	2.45
SIRTON touch-type ASCII output, with		S100 edge connectors			£	3.45
additional features	£ 50.00	Transformer Pri 110/	240v; sec. 8	8v @ 10A and 25v		
Keyboard case, without cut-out (SIRTON case)	£ 19.75	CT @ 2 Amp				12.7
BOARD KITS		Bridge Rectifier 25 A	mp		£	3.7
Z80 CPU Board 2 MHz, 2708 Monitor, power-on-jump	£ 94.50	INTEGRATED CIRC	CUITS			
Z80 CPU Board 4 MHz, 2708 Monitor, power-on-jump	£ 99.50	21L02 RAM 1K x 1			£	1.20
8080 CPU Board with Vector Interrupt Circuit	£ 72.50	21L02 RAM 1K x 1			£	1.4
8080 CPU Board with jump-on-reset	£ 95.50	2708 EPROM 1K x 8	8 Bit 450 n	Sec (INTEL)	£	9.00
8K RAM Board low power 450 n Sec. (21L02-1)	£ 94.50	COETWARE	for descile			
8K RAM Board low power 250 n Sec. (21 L02-1)	£119.50	SOFTWARE – apply	for details			
16K RAM Board low power 250 n Sec. static,						
built & tested	£260.00	Apply for prices of re	andy built a	nd tested items. Please	ad-	
2708 EPROM (16K) for 2708 or 2716 EPROMS	£ 47.00					VAT
2708 EPROM Board with programmer (8K)	£ 96.50	WRITE OR PHONE		SI CATALOGUE.	0/0	, , , , ,
Serial/Parallel I/O Board, 2 Serial/1 Parallel 'Kansas City Interface		SIRTON PRODUCTS		000 055		
Cassette Interface (with Monitor) — built & tested	£ 94.50 £105.00	13 Warwick Road, Co Tel: 01-660 5617	buisdon, Su	rrey CR3 2EF.		
Motherboard (13 slot with four edge connectors)	£ 48.50					
Video Interface, 16 lines, 64 characters, for 50 frames	L 40.50	Insured Post & Pack	ing			
built/tested	£125.00	Kits: £1.00 Transformer/Keyboa	ordo/VDII:	C1 20 anah		
70975707		Hardware/IC's: 30p		LI.20 each		

PETALECT ELECTRONIC SERVICES LTD

PET 2001/8 Micro – Computer

WHY BUY A MICRO COMPUTER FROM US? BECAUSE:

- 1) Established Company trading since 1971
- 2) Electronic servicing is our speciality
- 3) We have in house programmers/systems analysts
- 4) We have our own service engineers
- 5) We will demonstrate the PET at your
- 6) We can customise the PET to your requirements
- 7) We can arrange finance
- 8) We offer, after the three month warranty, an annual service contract from £69.50
- 9) You benefit from our experience of having sold over 150 Micro Computers to industrial, educational and business, personal users.

VISIT OUR SHOWROOM AT: 34, Chertsey Road, Woking, Surrey.

We supply the full range of C.B.M. PET Microcomputers. We also supply:

Dual Floppy Disks f820.00 24K Memory Boards £320.00 All types of Printers from £450.00

All types of Printer Interfaces Electronic balance Interfaces

Programs from C.B.M., Petsoft, Gemsoft. We also offer a full consultancy and programming service. We are developing a number of our own business packages for all applications. Books on Basic, Programming, Interfacing etc.

Full range of KIM's available. Tandy & ITT 2020 available. Maintenance, Hire purchase facilities as well as ACCESS and BARCLAY-CARD available

FACTORY: TELEPHONE WOKING 69032/68497/20727

SHOP: **TELEPHONE WOKING 23637**

SPECIAL OFFER! from THE **LONDON PET CENTRE**

at **Charing Cross**

80% List Price for Perfect 2001 8Ks Against firm orders now for the new 16K + 32K keyboard models with Commodore printer & Floppy Disc unit when available. 90% for 8Ks purchased from us after 1 April 79.

LIMITED OFFER

Write or telephone Catherine Donne for details quickly, now.

Full range of software & PET compatible hardware on display conveniently alongside Charing Cross main line station.

> TLC WORLD TRADING LTD., 34 CRAVEN STREET **LONDON WC2**

(Tel: 01-839 3894)

(HP Available)


00000000000000000

WHICH BRITISH SYSTEM CAN OFFER THE FOLLOWING

- COLOUR Aerial input, Alphanumeric and Graphics
- **CEEFAX** B.B.C. Television Teletext service
- ORACLE I.B.A. Television Teletext service
- ROM Resident interpreter BASIC
- MONITOR Motorola 6800 Machine Code.
- VIEWDATA Instant information service.

T.E.C.S.

TECHNALOGICS EXPANDABLE COMPUTER **SYSTEM**



PRICES START FROM AROUND £360 RACK MOUNTED AND TABLETOP VERSIONS (illustrated)

THE LOGICAL DEVELOPMENT EVERYONE HAS BEEN WAITING FOR.

Please send large S.A.E. for details to:

(Dept. PCW) 8 EGERTON STREET, LIVERPOOL L8 7LY



David Hebditch

ON THE LINE

5. Communications Interfaces

Last month we established that we need some kind of *modem* (modulation/demodulator) to get data bits from one end of a dialled telephone line to another. Start-stop timing enables us to do this on a character-by-character basis. Even though it is most convenient for us to think of data being transmitted on a character-by-character, it must be remembered that the modem only deals with individual bits.

This means that the characters we want to transmit need to be converted from the 8-bit parallel form in which we conventionally store and manipulate them in our computer to bit-serial form for transmission (and, of course, the other way round for reception). This serialization and deserialization is done on our interface board, something that will be considered in more detail in a later article.

But once we have a stream of bits to transmit how do we get these across to the modem? Our line controller board will be connected to the modem using a standard interface arrangement (see Figure 1). Such communications standards are established by the International Consultative Committee for Telegraph and Telephone (the CCITT) which is part of the International Telecommunications Union (a UN body).

The standards which relate to the use of the existing telephone network are called the V-Series. The V24 Interface Recommendation comprises a list of 36 possible interchange circuits for data transmission and reception. This is why you will see many items of equipment described as being 'V24 compatible' or 'RS-232 compatible' the latter being the equivalent US standard.

This is somewhat inaccurate in the sense that there is no such thing as a 'V24 interface'. The actual interfaces are subsets of the available leads specified by V24. For low-speed asynchronous (start-stop) transmission of the sort that we are interested in, the relevant interface is V21 and the interchange circuits used are shown in Figure 2. Signalling between the interface board and the modem is as follows:

+6 volts (represents "0" or "ON")
-6 volts (represents "1" or "OF")

The voltages are nominal (in the range 5 to 25 volts) and are with ref-

erence to the Signal Common Return circuit on P in 7.

The first two leads, TRANS-MITTED DATA and RECEIVED DATA are used to transfer data bits between the interface board and the modem. The next four leads (105, 106, 107 and 109) are used to control the transmission of data.

The procedure for transmitting is as follows:

- 1. Set REQUEST TO SEND (105) ON
 - This causes the modem to start transmitting the carrier frequency.
- 2. Wait for READY FOR SENDING (106) to come ON. The delay is caused by the time it takes for the carrier to become stabilized and should not normally exceed milliseconds.
- 3. Start transmitting data on the TRANSMIT DATA (103) circuit. Note that in asynchronous transmission the timing needs to be provided by the interface board.

The procedure for receiving data is as follows:

- 1. Wait for the DATA CARRIER DETECTOR (109) circuit to change to the ON state.
- 2. Start sampling the incoming signal on the RECEIVED DATA (104) circuit. The lead will normally be at -6 volts (binary 1) and the first change to +6 volts (binary 0) will indicate a character start bit.

Because the circuit is FULL DUPLEX (capable of simultaneous bothway transmission) the above send and receive functions need to be able to operate in parallel. However, the detailed operation of the interface is usually a function of the interface board and need not concern the user

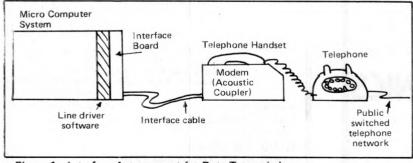


Figure 1: Interface Arrangement for Data Transmission

CCITT V24 CIRCUIT NUMBER	CONNECTOR PIN NUMBER	FROM MODEM	TO MODEM	CIRCUIT NAME	
103 104	2 3	×	х	TRANSMITTED DATA RECEIVED DATA	DATA
105 106 109	4 5 8	×	×	REQUEST TO SEND READY FOR SENDING DATA CARRIER DETECTOR	
125 108/1 107	22 20 6	×	×	CALLING INDICATOR CONNECT DATA SET (MODEM) TO LINE DATA SET (MODEM) READY	CONTROL
102	7			SIGNAL COMMON RETURN	GROUND

Figure 2: Interchange Circuit Designations for the V21 Interface

too much. The above explanation is provided to help in subsequent 'debugging' of the interface.

The remaining three circuits shown in Figure 2 (125, 108/1 and 107) are only used for modems which are 'hard-wired' to the telephone line. It is not possible to employ them with the acoustic-coupler type of modem we shall be playing with in later articles. Their use en-

ables the computer to automatically connect to an incoming call on the public telephone network. Operation is as follows:

- 1. Wait for CALLING INDICATOR (125) to come ON. This is the equivalent to hearing a telephone ring out.
- If the computer is able to accept the call it should set the CONNECT

MODEM TO LINE (108/1) circuit ON. This is equivalent to lifting the handset from the receiver.

3. Wait for the MODEM READY (107) lead to come ON, indicating that it is OK to start transmission or reception.

Hopefully, the Post Office will before long make it possible for low-cost modems supplied by themselves or by the industry to be jack-plug connected to exchange lines for automatic call-reception. There are no major technical reasons why this cannot be done.

The 25-way D-type connector plug and sockets are used as standard for the V-series interface arrangements. (The actual cable used need have only enough leads for interface being used at least 6 or 9 in the case of V21). Unfortunately, what is not standard is which component should have the male and which the female connectors. Even in these days of Gay Liberation, it is pretty difficult to get a male connector into another male connector (and the same with the female ones). I bet we have this problem when we start plugging things together with the D-type connectors, that is!

Next month: Interface boards and the ubiquitous UART.

V. & T. ELECTRONICS

CPU CONTROLLED CASSETTE DECK

Connects to any 8 bit IO port & UART, full CPU control of fast forward, reverse, read and write, searches tape under software control for named files at up to 50 inches per second (Z80 software supplied) includes high speed CUTS interface — 2400 baud i.e. 1K bytes in 4.2 seconds. One 060 tape holds 860K bytes, ideal for NASCOM 1. Supplied with mechanics ready built, electronics as easy to build kit, includes a.c. mains power supply.

Please call for demonstration

FULLY Relocatable assembler for NASCOM 1 (easily converted to other systems) supports pseudo-ops + all Z80 opcodes, includes powerful text editor, uses approx. 3½K memory, all work areas programmable. Supplied on tape. £10+8% VAT

Fully relocatable comprehensive 8K BASIC for NASCOM 1 (easily converted for other systems). Supplied on tape.
£30 + 8% VAT

Fully relocatable 2K BASIC for NASCOM 1, includes line editor. Supplied on tape. £7.50 + 8% VAT

We are usually open 7 days a week until very late, please phone first before calling. Please add 40p p&p.

V. & T. ELECTRONICS

82 CHESTER ROAD, LONDON N19 01-263 2643

Complete Computer Systems

(CCS Microsales)

Specialists in Computer Graphics

COLOUR GRAPHICS

Apple II 16K Ram: 40 by 48 resolution with 15 colours or 280 by 192 with 4 colours ...£970.00

Compucolor II 8K Ram mini-floppy and colour CRT: 8 colours 64 by 32 lines Graphics 128 by 128 plus vectors ...£1370.00

B & W Graphics

Exidy Sorcerer 16K Ram: Plug ROM Cartridges with BASIC, FORTRAN and COBOL: 16 Key numeric keypad: 64 by 30 line display: 512 by 240 Graphics ...£750.00

Commodore Pet 13K Rom: 64 Special Graphics Keys plus 64 standard ASCII: numeric keypad: 9" VDU: 40 by 25 display. 4K RAM £460.00

32K RAM £795.00

SORD M100 16K Ram: S-100 Bus, Kansas City tape interface: Centronics Printer interface: Rs232C interface: P10: 2 Analog inputs: 18 Special Keys. 128 by 120 Graphics ... from £950.00*

All prices ex. VAT

Available from:CCS MICROSALES

22 WESTSIDE 68 FORTIS GREEN

LONDON N2 Tel: 01-444 7739

PCW OPEN PAGE



THE AMATEUR VIEW

Mike Lord

The North Kent Amateur Computer Club has now established itself with regular meetings being held on the second Tuesday of each month, usually at Charles Darwin School in Jail Lane, Biggin Hill, although occasionally alternative arrangements have to be made, and their meetings are typically attended by 30 members. Recent meetings have featured, among other speakers, Bill Strong of the SIRA Institute and a Z-80 evening proved very popular. NKACC secretary Barry Biddles has made the worthwhile suggestion that local groups who have discovered members within their ranks who can give an interesting talk or demonstration should 'trade' them with other groups. This would spread knowledge and go some way to solving the Club secretary's perennial problem of thinking of new Club activities. Anyone wishing to take Barry up on his suggestion, or to find out more about the NKACC should ring him at Biggin Hill 71742.

The East London ACC is also holding regular meetings — on the third Tuesday of each month — in the Meeting Room of the Harrow Green Library in Cathall Road, Leytonstone from 7 to 10 p.m. Their membership is very varied, including hobbyists, professionals and academics, so there is always a useful exchange of ideas and experience. One of their planned future meetings will be a 'members only' evening at a local personal computer shop; this sounds like a good idea that could usefully be copied by other groups. So; those PCW readers who live within reach of Leytonstone, and who haven't already joined the ELACC, are urged to go along to the next meeting, or to contact Jim Turner at 63 Millais Road, London E11.

Another London group which has just been formed is the South East London Microcomputer Club, who held an inaugural event in February at the South East London College, SE4. Gil Gilhespie of 50 Lzane Road, Bexleyheath (01-303 4968) will be pleased to supply further details of forthcoming events.

Several of the larger groups are now producing their own newsletters, and in some cases to a very high standard indeed, as for example that produced by the Scottish Amateur Computer Club (ring Stewart Stevenson on Linlithgow 2657 for details of SACC activities in Edinburgh and Glasgow). But surely the best I've seen so far was sent by the Netherlands Hobby Computer Club. Unfortunately — from my point of view — it is not produced in english, but 42 A5 size pages containing articles on subjects as diverse as LISP, APL, model railway control, and a 6800 based floppy disc controller show a healthy interest in personal computing in Holland and Belgium (there are ten local groups in these two countries), and those interested are invited to write to "HCC ENQUETE, p/a POSTBUS149, 2550 AC VOORSCHOTEN, NEDERLAND.

Three enthusiasts have called recently to say that they would like to help start up local groups in their areas. They were Mr. R. Buttery of 55 Northumberland Road., Kettering, Northants (tel. 0536 3154), Mr. M. Brough of 11 Beech Drive, Kidsgrove, Stoke on Trent (07816 4387), and for those living at the end (or is it the start?) of the District line, Bob Forster (01-892 1873) would like to start a South West London Group based on Richmond.

Which is a good point to say that if you wish to start a local group, or to publicise an existing organisation, then drop a line to Mike Lord at 7 Dordells, Basildon, Essex or 'phone him on 0628 411125.

POP SHOP

The PCW Open Page Service for amateurs. Buy, sell, exchange — One-off advertisements only accepted. Not more than 50 words.

"Newbear 4K RAM/Prototyping Double Eurocard, unused, £5. Vero S100 Prototyping Card (2 available), £10 each.

Motorola D2 system, built and tested, manuals and special connector, unused — best cash offer or trade for V.D.U., S100 cards or anything of interest.

J.D. Millne, 38 Front Street West, Bedlington, Northumberland, NE22 5UB.

MK14 — Built and working with power supply. Also tape interface (assembled but not yet tested). £45 Tel. Steve 01-359 2578.

TRS-80 LOWERCASE

Get the Lowercase that is hiding in your TRS-80. Full instructions and cassette software, and all parts.

Takes only 70 bytes of memory only £10 (level II only)

CHRIS CAIN Eng. Wing, RAF West Drayton, Middlesex

For Sale:

77-68, CPU Card, Built working in case with PSU, front panel leds + switches, backplane + 2 edge connectors (with room for many more). Also copy of SCELBI 6800 Software Gourmet Guide. Buyer can also have Hex Keyboard and Proto PCB. Tel. Bob Buttery 0536 3154 Price £60 o.n.o.

NASCOM 1 Z80 MICROCOMPUTER

With B-Bug 2K monitor. 8A power supply for maximum expansion, Scientific calculator and keyboard all in purpose built case. Ideal for expansion to 8K BASIC. Genuine reason for sale.

£295 o.n.o.
With or without 12" Video monitor /UHF TV. £43
Nottingham (0602) 877037 Steve.

For Sale

MK 14 Standard Micro Assembled £40.00

Telephone John Taylor 01-866 0646 (Harrow)

For Sale:

Principles of Interactive Computer Graphics, authors Newman/ Sproull, publisher McGraw-Hill, Hardback, Mint Condition.

Half-price £6

Peter Hayden
33 Broadacres, Hatfield, Herts, AL10 9LE.

SECOND-HAND PET FOR SALE

Selling to upgrade. Complete with sound effects and light-pen. Price £590 o.n.o. Includes over £200 worth of programs.

Phone 01-997 8319.

Anyone in the Chorley/Preston area of Lancashire interested in personal computers please ring Chris on Chorley 78376 with a view to exchanging ideas, etc.

NASCOM 1 FOR SALE

Put together by profesionals and working. Included is 1K RAM, 1K ROM, keyboard, heavy duty power supply, made-up NASCOM, 10 data tapes, Aztec TV modulator, bleep bit, all the manuals

Warrington 65897

J. ASTLEY

I am very much interested in forming a Computer Club (local) in Nottingham. Anyone interested. I would be pleased if they would contact me at the address below or telephone after 6.30pm. Tue-Fri. Any time SAT. & SUN.

KEITH S. SWAINSON (20), 9 BRAYTON CRESCENT, HIGHBURY VALE ESTATE, BULWELL, NOTTINGHAM (0602) 751742.

FOR SALE

High Speed 8 Channel Paper Tape Punch £40 Phone: 01-680 6915

TRITON Computer, Tiny Basic, graphics, 3K, cassette, uses standard TV. £400.00.

Mr. R. Singh. 21 Balcaskie Road, Eltham, SE9

EMU MK3870 Unused Single Board Microcomputer. One Chip F8, MK2870 Simulator, this Board contains a Clock, Programmable Counter/Timers, 64 bytes RAM, Sockets for 2 x 2708 ROM, 4 Fully Latched I/O Ports. Complete with Manuals. Any reasonable offer, or swop for RAM etc.

M. Ibison, 108 Cedar Road, Portswood, Southampton.

FOR SALE: ELF II, Built and Shop Tested, plus Power Supply and Manuals, nearly new £90.

Dave Climie, 91 Moss Park Ave., Glasgow G52 1LQ

FOR SALE: NM based MICROS, factory built; 1K Monitor, 2K RAM; with CED Number Cruncher & Literature; Editor & Assembler £285

Enquiries (0662) 2109, Omagh, Co. Tyrone, N. Ireland

Beat the MK14 queue. I have a Science of Cambridge MK14, with extra memory, up and running but will sell at cost as I am moving on to bigger things £47.50. B.V. Mantell, 'Ardoram' Broadway, Charing, Ashford, Kent.

For sale excellent power supply by Coutant ideal for Micro-Computers. 5 volt 7 amp regulated DC, 24 volt 5 amp unregulated DC, and 12 volt. AC. 5 Volt supply fully protected. Circuit diagram and specification included. £30 plus carriage.

Contact: J. van Someren

01-283 8566 during office hours.

FOR SALE: 6800 D2 MICROPROCESSOR SYSTEM

Extras include: 512 Bytes of on-board RAM, D/A Convertor, Power Supply Unit, Motorola's Applications Manual, Some Software. Kit built and in full working order: £150.00 o.n.o.

David Roberts, Pen-y-maes, 23 Underley Avenue, Kendal, Cumbria, LA9 5EU.

FOR SALE

Model KB756 George Risk ASCII Encoded Keyboard - Full Data £48.

System-68 CPU, VDU + B - All Socketed + Wired. All three for £12 [no chips]

2111 — A4 RAMS bought for Triton but unused **£2** each + 5v 6a, + 12v 1a, —5v 1a PSU housed **£45**

B. Mistry, 75 St. Margaret's Road, Bradford, W. Yorks.



TRUMPET, VOLUNTARY

Responding to TIDBITS information or an advertisement? Say you saw it in PCW

Blow your own trumpet.

Mention your magazine.

You want software why not D.I.Y.?

ELEMENTARY, INTERMEDIATE, **ADVANCED COURSES CONDUCTED BY** SHERIDAN WILLIAMS, WHO IS A QUALIFIED LECTURER IN **COMPUTER SCIENCES**

THESE ARE HELD AT OUR OFFICES IN THE CITY AND ARE SUPPORTED BY GOVERNMENT DEPTS., BANKS, INSURANCE, MED. RESEARCH, COMMERCIAL AND INDUSTRIAL ORGANISATIONS.

CURRENT COURSES ARE FULL. **BUT RESERVATIONS ARE NOW BEING ACCEPTED FOR COURSES STARTING** IN APRIL, MAY, JUNE AND JULY.

THESE ARE LIMITED TO 12 STUDENTS PER COURSE AND TUITION IS GIVEN ON 'PET' COMPUTERS.

PHONE FOR DETAILS.

SUMLOCK BONDAIN 01-253 2447/8



MICROS and SMALL BUSINESSES

D. R. Worsley

School of Rural Economics and Related Studies, Wye College, University of London

PCW. It is not part of our outlook to shrink from reality. The author will make many readers pause, and think, and think again. However, we believe that this and similar articles will in the end increase the use of small business systems. Forewarned is forearmed, for both the prospective Customer and the Seller. More and more software is now being written for the small businessman. PCW.

Will this future arrive?

No one can fail to be struck with the progress that has been made in miniaturisation, reductions in cost, and innovation which has made the micro computer available to anyone who can afford the price of a car—new or secondhand. Billed as suitable for personal, home or business use, they are portrayed as "an answer" and "the future". Peter Walker is quoted as saying that micros will mean the end of drudgery, and there have been many articles and programs in all the media concerning their development.

Of all the questions raised, three stand out, of particular interest to people connected with the micro industry:

- (i) are micros yet ready to help small businesses?
- (ii) are small businesses anything like ready to use them?
- (iii) what will be the generation gap in, say ten years' time, when most children will leave

school with some computer background?

I went to the Personal Computer World Exhibition in the hope of answering at least the first of these questions.

A busy exhibition, noted especially for its enthusiasm, both from the visitors and the exhibitors. Quite an amount of equipment was sold, including larger packages to businessmen. Perhaps this fact alone answers the question — unfortunately not. For the people who were at the exhibition were part of a special group of people and not representative of businessmen in general.

Sociologists in various fields have known for some time that when a new product is introduced to a market, the people in that market who buy do so according to a set pattern of behaviour. This pattern identifies behaviour ranging from those who are keen on all new things and will try and buy anything new (innovators), through to those who will never buy until they are forced to by some legislation (laggards).

This behaviour was in evidence at the exhibition where the visiting businessmen were clearly "sold" before they arrived, and were ready to buy whichever equipment met their needs best. They so obviously met the definition of "innovators in the market" in that they were prepared to go much more than halfway towards the new technology; to cut through or learn the jargon; to discover for themselves the benefits of operating a micro-computer; and even to act as guinea pigs.

Running out of steam?

However, the number of these innovators is really quite small (about 2½ per cent of the overall market), and does not represent the remainder of the market. The initial rush of the businessmen and enthusiastic hobbyists who are willing—even anxious—to buy, will keep the industry busy for just so long. After that, sales will become progressively harder to achieve, and the microindustry will have to change its sales tactics.

The speed with which the new product will spread through to the remainder of the market has also been studied, and this speed depends upon "visibility" of the product both to the eye and to the "mind's eye".

Large items such as new combine harvesters, the latest range of car, are easily visible to the market and these are soon bought by the average buyers. A micro-computer however, is much less visible, for it will be hidden in the general office, and business associates, customers and



The Rair Black Box

suppliers may be quite unaware of its existence.

The Jargon Hunters

In some ways there are similarities between the micro market and Hi-Fi. This went through the same stage of extreme enthusiasm, preoccupation with response rates and specifications. ugly equipment with open chassis and wires everywhere, and an excess of jargon. As the market awoke to the benefits of Hi-Fi, the multinational companies stepped in, and catered for the average person in the market; notably making the product acceptable to the wife in the house by paying careful attention to the design of the equipment. They then exposed the product by sophisticated marketing so that it became not only visible to the average buyer, but appealed to him as a piece of furniture to grace any living-room. The biggest step came, however by removing the excess of jargon so that the average householder who has no knowledge of sound recording, electronics and the like, could understand enough about the controls, and be able to operate the equipment, without fear of damaging his records or of embarrassment before his friends.

Presented to him in a way that encapsulated the high technology within a simple array of controls, the equipment became visible to the "mind's eye" of the buyer. The result is now that few homes have either the bastard marriage of equipment so prevalent at one stage, or are without a Music-Centre altogether.

But here all the similarity between the two markets ends. Unlike record players, which scarcely anyone does not know how to use, or what benefits can be expected from their operation, few small businessmen know how to use a computer or what benefits can be gained. Neither can the few software houses producing application programs (from which the benefits of computer operation will be gained) be compared with the multi-million pound industry devoted to the production and sale of records.

At exhibitions, not only do the exhibitors display the latest technology but also their knowledge and understanding of the market through their representation. An analysis of the products and their representation at the PCW Exhibition will show whether the micro-computer industry is yet ready to sell to the small businessman.

Games

It was interesting that the main benefit shown by the exhibitors was



The Equinox 300

the fun of pitting one's wits against the machine in various games, presumably because this is easily demonstrated. The systems analysis design, and the programming of a game, can be done by individuals in isolation and spare moments. Worthwhile domestic applications—for example, the effective control of hot water and central heating systems—require research, trials and special equipment, and being therefore more costly to produce, no such systems were demonstrated.

In sharp contrast to the games, no one offered the benefits likely to accrue from the operation of a microcomputer in a business. Some business systems were demonstrated, but they were either incomplete, contained bugs, or were demonstrated by someone with no knowledge. None could show a thorough understanding of the different needs of different kinds of businesses, and noone made an attempt to even discover whether the system being demonstrated was suitable for the visitor. Fundamental omissions, such as a lack of an audit trail, reduced the credibility of the demonstrations, whilst frequent frivolous and unhelpful comments regarding maintenance — a vital ingredient for any business - merely increased the overwhelming impression that micros are for fun or hobbyists.

There is no criticism of the exhibitors or the exhibition in these remarks either expressed or implied, for they could not seriously have expected visitors to the exhibition to have just "come in off the street" with no prior knowledge of computing. When the "converted" talk amongst themselves, the faults of systems can be ignored or looked upon as interesting challenges to be put right. Similarly the major benefits can be taken as read because having a knowledge and understanding of them is what being "converted" means.

However, it is not certain that even the enthusiastic businessmen who turned up at this exhibition understood all the benefits and problems of various applications, and even though the exhibitors had gone to the trouble of listing them to jog their memories; (pay-roll, sales ledger, purchase ledger, stock control) this will not have helped very much. A simple demonstration of a "stock control" system may show the enlightened what can be done, the speed of response etc., and leave him with a greater knowledge of the equipment - provided he is willing to work at its understanding. But to the sceptical businessman the "stock control" systems proved only to be "balances only" record systems, and this demonstrated a lack of understanding of both stock records and stock control.

Clouds on the horizon

One wonders how long it will be the multinational office hefore equipment companies move into micro-computers. When they do they will undoubtedly bring with them decades of experience of selling business systems to first time users, and will have all the resources necessary to produce glossy training books, instructors, salesmen, and catalogues complete with application programs to suit the different businesses they are likely to meet. Their main aim will be at those businessmen who are not now converted to computers but who can recognize the benefits of computerization once they are clearly spelt out and presented in an easily digestible form. These manufacturers will neither wait for the businessman to come to them nor will they take the benefits of computerization as read. Their strategy will be to actively bridge the gap by taking the benefits to the businessmen in their own language.

There are other factors to do with the products themselves which can hinder the development of the market. If micros are to be used in a technical role:—management services; production control etc.; then the users must both be capable and have time to put their problems on to the machine. More important however, companies who have invested in this way usually want the fact hidden, not released for public consumption. Thus these technical applications will spread only slowly through the market.

Alternatively, systems designed to end administrative drudgery are aimed at the very centre of a business' paper flow where they are seldom able to be introduced piecemeal, such as other pieces of office equipment - dictaphones for example, in order that their performance can be assessed before making a complete change. Instead the user is usually obliged to make the change, often irreversible, at one time, and he has to be pretty sure that its impact will be beneficial. That horrifying stories exist about abortive implementation efforts only heightens the expectation that a great deal of personal effort and perhaps sacrifice will be needed by the user. If the benefits at the end of all this are at all doubtful, only the most determined will go ahead.

Summary

1. There is no doubting the pull of micro-computers for the converted; the intellectual stimulus; the intoxication of being in the forefront of knowledge; the belief that they can reduce drudgery and therefore add to the quality of life for people currently enslaved in dreary tasks.

2. Useful for personal, home and business use, they are mainly demonstrated in the fun role for two basic reasons; games are easy to understand, to design and program and businesses are not; and games require only small cheap equipment.

3. The industry is at the present made up of many small enterprises in competition with each other and pre-occupied with the establishment of industry standards.

4. Sales have been made to individuals and businessmen with sufficient knowledge to undertake their own programming tasks and for

whom such tasks form a hobby, whether or not they are paid.

5. If the industry is to rely upon the cash of the hobbyist only then it will not go far, but must instead try to attract money and sales from business enterprises. The potential for sales to small businesses is enormous whether measured in money or numbers of units sold. This is clearly the area in which fortunes are going to be made. However, this is the very reason why the multinational companies will enter the scene and eventually there will only be room for one or two small businesses to

remain with some special advantage that allows them to carve out a small niche of their own in the face of the fierce competition to come.

6. The people currently in the micro-computer industry should anticipate these changes in their market and should even now be making plans to sell to the main body of businessmen who are not the innovators.

7. The most successful companies will be those with experience of the special problems of selling business systems to small businessmen and first time users.

8. Their success will stand upon their ability to make the benefits of operating computers visible both to the eye and to the mind's eye i.e., not only must micros be seen to be working well, they must also be easy to operate by the average user with no knowledge of computing.

However, the future is not necessarily going to be easy even when the marketing homework has been done and the products are available with all the required back-up. At the start of this article I raised a second question concerning the businessman's ability to use computers. There is evidence to doubt this — but that is another story.

PCW We invite comments from the small business computer industry.

PCW



Easy to operate standard accounting programmes for under £3,000, or combined with word processing machine for under £4,500 outright purchase or easy repayment scheme.

We supply Apple Computers and are clever enough to connect them with any peripherals you can think of. We keep stocks of Chips, Discs, Books on Basic etc, Fan-fold listing paper etc, Extra RAM for Apple and Pet at attractive prices.





Contact: Vlasak Electronics Ltd., Thames Building, Dedmere Road, Marlow, Bucks. Tel: Marlow 74789.

TIDY IT UP

TRS~80 Level II Renumbering Routine

I. Addinsell

Introduction

This program is written in Z80 assembler and is run using the 'SYSTEM' command. It occupies just under ½ K bytes and should be located at the top of Ram to give as much space as possible for the 'BASIC' programs. The area to be occupied by the program should be protected by 'MEMORY SIZE' set to 20039 in the case of a 4 K machine or 32269 in the case of a 16 K machine.

It will renumber both the lines themselves and any references to them except in 'REM' statements. This includes occurrences in multiple statement lines and such intricacies as: ON X GOTO 50, 60, 70.

In the form as published the lines will be numbered from 10 in steps of 10. This can be changed to suit very easily.

Actually getting this program into your TRS-80 can be done in a number of ways.

1. If you have the 'EDITOR/ASS-EMBLER' then it is a simple matter of typing in the source and producing a tape of the object code.

- 2. If you have 'TBUG' then the process becomes slightly more tedious in that you have to type in the object code and store that on tape. Those with 'TBUG' will no doubt be familiar with the technique.
- 3. I developed this on a '4 K' machine which cannot run the 'EDITOR ASSEMBLER', neither do I have 'TBUG' so I write machine code programs using a monitor written in 'BASIC' utilising 'PEEK' 'POKE' and 'USR'.

If you have a 16 K machine then obviously you will want to relocate the program at the top of 'RAM'. To do this references to absolute addresses, i.e. data areas, stack and absolute jumps will have to be adjusted.

The program is executed by typing 'SYSTEM' and 120040 on a 4 K machine or 132270 on a 16 K machine, assuming you have relocated the program.

How it Works

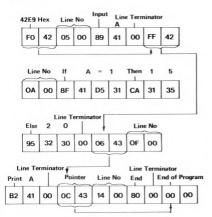
First, one has to understand how 'LEVEL II' software stores the text that makes up the 'BASIC' program. This sort of information is not at present available from 'TANDY' so I have had to work it out myself by trial and error. The format is

The program text always starts at 42E9 Hex. The first two bytes are the address of the start of the

next line, the next two bytes are the line number in binary format. From there onwards is the text until 0 Hex is reached, this is the line terminator. The next two bytes are the address of the next line and so on until the end of the program which is signified by the two bytes which would point to the next line in fact being zero. The only other detail which needs explaining is that the 'RESERVED WORDS' are stored as single bytes in the range 80 Hex to FF Hex. The software converts them back to strings when displaying them on the screen.

A sample program would be stored as follows:

- 5 INPUT A
- 10 IF A=1 THEN 15 ELSE 20
- 15 PRINT A
- 20 END



So the renumbering program has to search each line for the compressed codes for GOTO, GOSUB etc, and get the string representing the line number which follows. There may of course not be a number in the case of "THEN" or 'ELSE'. e.g. '10 IF X=1 THEN PRINT "X=1" 'This numeric string must then be converted into a 16 bit binary number and stored in a data area along with a pointer to its location and, for reasons to be explained later, the room for it to be returned in including any spaces. The program goes through the whole program storing this data. Each valid number uses five bytes of data area.

The second pass then takes the first line number and searches through the data area for any references to it. If it finds one the new line number is converted to a string and inserted back in the program and so on down the data area. When the end of the data is reached the line itself is updated and it moves on to the next line and repeats the exercise until the last line is reached.

Error Conditions

There are a couple of error conditions which can occur. These are, I should imagine, more likely to occur on a 4 K machine.

- 1. If the program is written with every space deleted to save space, particularly likely with 4 K systems, then if the new number to be inserted is greater than the old one then it cannot be inserted and a message to that effect is printed on the screen along with the number which could not be inserted. I have not, for reasons of size, calculated which line the number should belong on so if there are several such error messages you will have to work out where they belong. The locations affected will contain stars to draw your attention to them. In the unlikely case where more than ten errors occur then the program will stop to allow you time to note them down and will continue when any key is pressed. To avoid this error simply insert a leading and/or trailing space round numbers which might become longer after numbering.
- 2. This error is not flagged by the program, again for space reasons, and is unlikely to occur unless the program occupies nearly all the memory available: What could happen is that the data area, which starts at the bottom of the machine code routine and runs down memory, could overwrite the end of the 'BASIC' program.

- If you think this might happen store your program on cassette temporarily before renumbering and if it does happen then reload the program, delete a couple of lines, renumber it, and type the lines back in.
- Finally, jumps to undefined lines will be left with stars in them. No message is output.

If you want to change the numbering 'LNINC' gives the line spacing and 'LNSTRT' gives the number of the first line. These can be changed freely. The only caution is there is no check that the line number has gone over 65535 and round to zero again. This will, needless to say, give the interpreter hiccoughs.

Any comments concerning the program itself or on the "TRS-80" would be read with interest. I make no claims about the style of the program. It is the first program I have written in 'Z80' assembler, also if more was known about 'LEVEL II' software the program could no doubt be shortened by using sub-routines in the ROM.

I am currently disassembling the ROM and gradually finding out how for example the printer is addressed by the commands 'LLIST' and 'LPRINT' so that 'TANDY'S' printer need not be used.

PHERING RULINE PROCRAM START ADDRESS START OF SCREED FOR CONES USED HY IN COMPRESSED CODES USED HY IN COMPRESS TO BASIC START OF SCREED FOR BASIC START OF SCREED FOR START TO END FREE IN COMPRESS TO BASIC START OF SCREED FROM START LINE IN DE INCIDENT TO END FREE IN COMPRESS TO BASIC START OF BASIC COUNTER IN COMPRESS TO BASIC HITTORITINA NITHALIZE LINE IN CENTRE INTITIALIZE SPACING START AT BEGINNING OF FILE START AT BEGINNING OF LINE		0	L 4 7 E L	0000		2 2 2 2 2 2 2 2 2 2 2 2 2 2 2 2 2 2 2 2
113 X 1 1 1 1 1 1 1 1 1 1 1 1 1 1 1 1 1		N m		2 *	****	NG XOUTINE ********
1 COMPRESSED CODES USED NOT		4 0		CIST	× 4	RUGRAM START ADDRES
10 10 10 10 10 10 10 10	161	•	GOSUB	EOU	911	
11 000MM	0 4	~ a	0 2 1 0 1	0 0	1 4	COMPRESSED CODES USED HY TRSSN
10 COMMARKE EDU 11194 TEMPORARY CODE UNSED FOR CONTINUE OF CONTI	60	0	ELSE	EGU	1000	
12 SUMMAR EDU 175 TEMPORARY CODE USED FOW CONTINUE CONT	200	9:	SPACE	O .		
113 COMMA1 EQU 167FH 1 TEMPORRAY COURES STOR PASTE CHUSCHE LINE OF FRANCISCHE LINE OF LINE OF FRANCISCHE LINE OF FRANCISCHE LINE OF FRANCISCHE LINE OF LINE OF FRANCISCHE LINE OF FRANCISCHE LINE OF FRANCISCHE LINE OF LINE OF FRANCISCHE LINE OF	2 A	15	STAFE	900	*	
14 4931C EUU 1419H HEREN 100428 10 9431C HEREN 10 10 10 10 10 10 10 10 10 10 10 10 10		13	COMMAI	FOC	SFFI	MMM IN "UN GOTO
10 STRAND END 2007 10 STRAND END 2007 11 STRAND END 2007 12 STRAND END 2007 13 STRAND END 2007 15 STRAND END 2007 16 STRAND END 2007 17 STRAND END 2007 18 STRAND END 2007 19 STRAND END	0.0	4 4	BASIC	3 5	1010	0 0 0 0 0 0
19 5744 50 0 0 0 0 0 0 0 0 0 0 0 0 0 0 0 0 0	9 5	9 4	2000	3 0	1227	0.000
18 GET N EQU 8042H 19 GET N EQU 8044 19	6.0	17	START	EGU	42E9H	×
19	C2	1.8	GETLN	EOU	89C2H	& LINE NO. IN 8
100	0 1	610	K80	0 0	1040	
FD21474	7	2 0		0	20/02	
2.2 LNSTRT EQU MAH ILINE NO. TO START FROM 2.4 LNSTRT EQU MAH ILINE NO. TO START FROM 2.5 JINGTON TO START EQU MAH ILINE NO. TO START FROM 3.1 METAL START START START START TO START T		55	-			
### PROJECT PR	4 4	5 4	LNSTR	000	1 1 4	LINE NO. TO START F
POD1474E 32 3180650 3180650 32 BEGIN: 2180674 32 BEGIN: 21807 DATA AND A AND A AND A AND A LINE 2180675 34 DECIN: 2180675 35 DECIN: 2180675 36 DECIN: 2180675 37 DECIN: 2180675 38 DECIN: 2180675 39 DECIN: 2180675 30 DECIN: 2180675 31 DECIN: 2180675 32 DECIN: 2180675 33 DECIN: 2180675 34 DECIN: 2180675 35 DECIN: 2180675 36 DECIN: 2180675 37 DECIN: 2180675 38 DECIN: 2180675 39 DECIN: 2180675 30 DECIN: 2180675 3		550				
13 13 13 13 13 13 13 13		200				
1986 1986		3.0	*	****	* * * *	*****
10 17 18 18 18 18 18 18 18			EGI			
2100409 250447 250547 250547 2	FD21474			0.0	IY, BEGIN-1	SET DAFA AREA FROM START OF
22044F 35 CLU (LWCOUNT).HL CD824F 37 CLU (LWCOUNT).HL 216942 44 NEXTLAT 216942 45 NEXTLAT 216943 45 NEXTLAT 216944 45 NEXTLAT 21695 44 NEXTLAT 21695 45 NEXTLAT 21695 45 NEXTLAT 21696 65 NEXTLAT 21696 65 NEXTLAT 21697 86 NEXTLAT 21697 8		3.5		20	IL NOSTRI	SET UP NEW STACK **** INITIALIZE LINE NO. START TO
216942 49 3 3 3 3 3 3 3 3 4 4 4 5 4 4 6 5 4 4 6 5 4 4 6 5 4 4 7 5 4 4 6 5 4 4 7 5 4 4 6 5 4 4 7 5 4 4 6 5 4 4 7 5 4 4 6 5 4 4 7 5 4 4 6 5 4 4 6 6 5 4 7 5 4 4 6 6 6 6 6 6 6 6 6 6 6 6 6 6 6 6 6		36		0	(LNCOUNT), HL	
216 4 4 NEXTLN: CALL GETLN: C		37		CAL		
CAPEACY 41 NEXTLN: CAPEACY 42 CAFFAC 43 DP 27LAST CAFFAC 43 DP 27LAST CAFFAC 43 DP 27LAST CAFFAC 44 PUBH EDD2 46 SEC 46 SEC 46 SEC 47 POBH EDD3 48 POBH EDD3 48 POBH EDD3 EDD3 48 POBH EDD3 EDD3		0 6	*	: 0	*	START AT BEGINNING OF F
CANON CANO	58	7	NEXTLN:			
Dec	SE CAF84E	4 4		2 6	Z,LAST	FOR END OF
E55 46 90 PG	61 05	4		PUSH		POINTER TO
E5 47 PUSH HC 1 SET COUNTER FOR LENGTH OF LINE C5 1 9 PUSH HC 5 SET COUNTER FOR LENGTH OF LINE C5 1 9 PUSH HC 5 SET COUNTER FOR LENGTH OF LINE C5 5 SET COUNTER FOR LENGTH OF LINE C5 5 SET C6	63 E052	4 4		3 BC	HL, DE	NO. OF BYTES IN LIN
SAVE NO. BYTES IN LINE 19 19 19 19 19 19 19 1	65 E5	47		PUSH	7.	COUNTER FOR LENGTH OF
SEATON 10 10 10 10 10 10 10 1	57 53	9 9		100	200	SAVE NO HYTES IN IT
### Seals	25.00	80		200	A,60T0	SEARCH FOR A "GOTO"
E1 53 POP HL 1) GET START ADD OF TEXT IN LINE CS 55 PUSH GES 56 PUSH GES 57 CARYON: PUSH GC 1) START AT BEGINNING OF LINE EDB1 56 PUSH GES 57 CARYON: PUSH GC 1) START AT BEGINNING OF LINE FROM WHERE YOU LEFT OF SEAST	00 40	20 00	GAI	200		
Continue		53		909		GET START ADD OF TEXT
### FEBS 55 CARYON: ### CONTINUE THROUGH LINE FROM WHERE YOU LEFT OF 198 CARYON: ### CONTINUE THROUGH LINE FROM WHERE YOU LEFT OF 198 CARYON: ### CONTINUE THROUGH LINE FROM WHERE YOU LEFT OF 198 CARYON: ### CONTINUE THROUGH LINE FROM WHERE YOU LEFT OF 198 CARYON: ### CONTINUE THROUGH LINE FROM WHERE YOU LEFT OF 198 CARYON: ### CONTINUE THROUGH LINE FROM WHERE YOU LEFT OF 198 CARYON: ### CONTINUE THROUGH LINE FROM WHERE YOU LEFT OF 198 CARYON: ### CONTINUE THROUGH LINE TO NEXT LINE CARYON: ### CONTINUE THROUGH LINE THROUGH LINE THROUGH LINE CARYON: ### CONTINUE THROUGH LINE THROUGH		9 60		PUSH		START AT BEGINNING OF
### 55 CARYON: CONTINUE THROUGH LINE FROM WHERE YOU LEFT OF 10 CONTINUE THROUGH LINE FROM WHERE YOU LEFT OF 10 CONTINUE THROUGH LINE FROM WHERE YOU LEFT OF 10 CONTINUE THROUGH LINE FROM WHERE YOU LEFT OF 10 CONTINUE THROUGH LINE FROM WHERE YOU LEFT OF 10 CONTINUE THROUGH LINE FROM WHERE YOU LEFT OF 10 CONTINUE THROUGH LINE FROM WHERE YOU LEFT OF 10 CONTINUE THROUGH LINE FROM WHERE YOU LEFT OF 10 CONTINUE THROUGH LINE FROM WHERE YOU LEFT OF 10 CONTINUE THROUGH LINE FROM WHERE YOU LEFT OF 10 CONTINUE THROUGH LINE FROM WHERE YOU LEFT OF 10 CONTINUE THROUGH LINE FROM WHERE YOU LEFT OF 10 CONTINUE THROUGH LINE FROM WHERE YOU LEFT OF 10 CONTINUE THROUGH LINE FROM WHERE YOU LEFT OF 10 CONTINUE THROUGH LINE FROM WHERE YOU LEFT OF 10 CONTINUE THROUGH LINE FROM WHERE YOU LEFT OF 10 CONTINUE THROUGH LINE FROM WHERE YOU LEFT ON THROUGH LINE FROM WHERE YOU LEFT OF 10 CONTINUE THROUGH LINE FROM WHERE YOU LEFT OF 10 CONTINUE THROUGH LINE FROM WHERE YOU LEFT OF 10 CONTINUE THROUGH LINE FROM WHERE YOU LEFT OF 10 CONTINUE THROUGH LINE FROM WHERE YOU LEFT ON THROUGH LINE FR		26		PUSH		
FEST 69 CF GOTO THAVE I JUST DONE GOTO CF GOTO		57	ARYO	9190		CONTINUE THROUGH LINE FROM WHERE YOU LEFT
FEED 68 CP GOTO	71 2818	0 0		1 2	ONIC	STOUND & MATCH
2813 61 JR 2,4004-8 2867 63 JR 2,4004-8 2867 63 JR 2,4003-8 2868 64 CR 2 L9E 2 2868 65 JR 2,40035-8 2868 66 JR 2,40035-8 2868 69 HL 3) GET POINTER TO NEXT E1 509 E1 509 HL 3) GET POINTER TO NEXT E1 509 E1 78 ADD 41 7 (GOSUB-48ELSE) 2868 75 ADD 41 1 (THEN+35H=COMMA1) 2869 77 FOUND:	73 FEB0	9		CP	6010	HAVE I JUST DONE GOTO
100 100	75 2813	61		2 0	Z. ADD4-S	
### 1	70 2885	2 6		2 2	Z-4004-S	HAVE I JUST DUNE GUSUB
7 2 6 6 5 7 14 No. 2 6 6 6 7 14 No. 2 6 6 6 6 7 14 No. 2 6 6 7 14 No. 2 7 1	78 FE95	4		G O		HAVE I JUST DONE ELSE
FECA 66 CP THEN JHAVE I JUST DONE THEN E	70 2889	65		3		
E1 68 70 HL 1) GET POINTER TO NEXT E1 69 90 HL 1) GET POINTER TO NEXT 1603 71 ADD 4.4 I (GOTO+4EGOSUB) C631 74 ADD4: ADD 4.4 I (ELGS+55HFFER) 1500 77 FOUND:	TECA	9 6		9 9	7	I JUST DONE THEN
E1 69 POP HL 1) GET POINTER TO NEXT 1803 72 ADD36; POP HL 1) GOTO+46G0SUB) C631 73 ADD A,31H 1 GOTO+46G0SUB) C684 75 ADD4; ADD A,4 1 (THEN+35H=COMMA1) 1800 77 FOUND:	83 E1	89		909		
E1 78 POP HL 1) 1903 71 JR NEXTLN-S) C631 72 ADD351 ADD A,31H) (GOTTO+4EGOSUB C631 74 ADD41) (ELSE-35-HETFEN C684 75 ADD A,4) (THEN+35HECOMMA1 1800 76 JR AGAIN-S) (THEN+35HECOMMA1	34 E1	69		POP	7	GET POINTER TO NEXT
200 72 ADD35; C. 1010 1 (0010+48008UB C63; 73 ADD A,31H (0010448LD8 C64; 74 ADD A,4 (1010+48008HB C64; 75 FOUND: UR AGAIN=8 (11EN+35HECOHMA:	1 2	7.0		000	FXTIN	
C631 73 ADD 4,314 1(GOSUB+4#ELSE 74 ADD4: ADD 4,4 1(ELSE-35H#TOMA1 18PD 76 UN AGAIN=8 1(THEN+35H#COMMA1 18PD 77 FOUND:	201	72	10			G0T0+4=G0SUB
74 ADD45 10 ELSE-355HRTN C684 75 ADD A.4 10 THEN+35HRCOMMA1 1890 76 FOUNDS	O	73		ADD	A, 31H	GOSUB+4mELSE
1800 76 GR AGAIN-8		1 4	•	004	,	TELSE+3518THEN
77 FOUNDS		200		OC.	GAIN	
		77	ONNO			

4E8E F5 4E8F C5 4E98 BE88 4E92 E5	78 79 88 81		PUSH LD PUSH	BC C,0	; MAKE A NOTE OF GOTO/GOSUB/ETC ; SAVE LOC OF GOTO/GOSUB IN LINE ;CLEAR FOR COUNTING,B IS 8 -LINE LENGTH<=255 ;SAVE ADDR OF POSN IN LINE TO CONTINUE FROM	4F00 4F00 4F1	DDE5	156 157 158 159		PUSH	HL IX DE	JEIND OUT IF AT END OF DATA AREA
E93 FD7588	82		LD	(IY+0),L	1)	4F11	87 ED52	160		OR SBC	A HL, DE	
E96 FD74FF	83		LD	(IY-1),H IX,TEMP	;)SAVE ADDR OF GOTO/GOSUB'S NUMERIC STRING ;START ADDR OF TEMP STORAGE FOR NUMERIC STRING	4F14	ED5BDA4F	162		LD	DE, (LNCOUNT)	JGET NEW LINE NO.
E9D FEFF	85		CP	COMMA1		4F18	2863	163		JR PUSH	Z.DATEND-\$	SAVE LINE NO.
ESF 2884 EA1 28	86 87		JR DEC	NZ, MORE-S	CHECK IF TESTING FOR COMMA IN "ON GOTO" ETC.	4F16	FD6EFD	165		LD	L, (IY-3)	GET STORED LINE NO.
EA2 362C	88		LD	(HL), COMMA	7120 0011(01) 11 01011 10 11 00 111		FD66FC ED42	166		LD	H, (IY-4)	
EA4 23	89	MORE:	INC	HL			2052	168		2 BC	HL, BC	FIND OUT IF IT IS THE CURRENT LINE
EAS 7E	91	MURE	LD	A, (HL)	F GET CHAR	4F25		169		ADD		GET NE' LINE NO. TO BE CONVERTED (HL=0)
EA6 FE20	92		CP	SPACE	; IS IT A SPACE ?		DDE5 DD21004F	171		LD	IX.P10TAB	SAVE END OF DATA AREA
EAB 284B EAA FE2C	93		JR CP	COMMA	GO ADD 1 TO SPACE COUNT		FDE5	172			IY	SAVE POSITION IN DATA AREA
EAC 2002	95		JR		FIF A COMMA THEN CONVERT IT TO A SPECIAL CODE	4F32	FD21DD4F	173	LUOPU:	LD	IY, TEMP	
EAE 36FF	96	NUMCHK:	LD	(HL),COMMA1	FOR TESTING ON SUBSEQUENT PASS	4F32	3E2F	175		LD	A,2FH	SET UP 'A' REG FOR AN ASCII CHAR
EBØ FE3Ø	98		CP	30H	1)		DD4601	176		LD	C, (IX+4) B, (IX+1)	;)GET POWER OF TEN FRUM TABLE
EB2 FABA4E EB5 FE3A	100		JP CP	M, ENDNUM	;) IS II NUMERIC ?	4F34		178	L00P1:			
EB7 FAEA4E	101		JP	M, NUM	1)		C601 ED42	179 184		SHC	A,1 HL,BC	INC NO. & CLEAR CARRY
EBA EBA 78		ENDNUM:	LD	A,B		4F 3E	F23A4F	181		JP	P,LOOP1	DU AGAIN IF MESULT NOT NEGATIVE
E88 87	103		OR	A	JGET NUMBER OF DIGITS IN NO.	4F 41	09 FD7700	182 183		ADD	HL, BC	; RE-ADJUST BACK TO PUSITIVE ; PUT ASCII DIGIT IN TEMP
EBC 2827	105		JR	Z, NOTNUM-S	; IF NUMERAL CONTAINS NO DIGITS	4F 45	FD23	184		INC	1Y	MOVE UP TEMP
EBE 81 EBF FD77FE	106		LD	A,C (IY-2),A	; ADD NO. OF SPACES ; NOTE ROOM AVAILABLE FOR NUMBER TO BE RETURNED		DD23	185 186		INC	I x	;) MOVE UP PONER OF TEN TABLE
EC2 218888	108		LD	HL,0		4F46		187		DEC	C	HAS THAT THE LAST PUNER OF TEN (NAS IT 1)
EC5 DD21DD4F	109	LOOP:	LD	IX, TEMP	,)		20E4	188		JR	NZ.LOOP#-\$	
EC9 29	111		ADD	HL, HL	1)		010500 21004F	189		LD	BC,5 HL,TEMP	;)
ECA ES	112		PUSH	HL,HL	;)		3E30	191		LD	A , 30H	;) IGNORE LEADING ZERUS
ECC 29	114		ADD	HL, HL	1)	4F56	BF	192	FNDDIG	CP.	(HL)	;)
ECD D1	115		POP	DE HL, DE	;) ;)CONVERT NUMERIC STRING TO 16 BIT BINARY NO.	4F57	FA5E4F	194		JP	M, DIGT	;)
ECF DD7E00	117		LD	A, (IX+0)	1)	4F5A	NR	195		DEC	вс	;) GET COUNT OF VALID DIGITS IN NUMBER
ED2 0630	118		SUB	30H	! }	4F58		196		INC	HL	1)
ED4 5F ED5 1688	119		LD	E,A	;)	4F5C 4F5E	18F8	197		JR	FNDDIG-S	1)
ED7 19	121			HL, DE	1)		FDE1	199	DIGT:	909	IY ·	
EDS DD23	122		INC	LOUP-S	;)		FD7EFE	SNA		LD	A, (1Y-2)	ISIZE OF NUM TO BE INSERTED IN C (HC<=5)
EDC FD75FD	124		LD	(IY-3),L	;)	4F63 4F64	FABD4F	201			C M, ERROR	FIF NOT ENOUGH SPACE
EDF FD74FC	125			(IY-4),H DATAMV	;) STORE CONVERTED NO. ;MOVE DOWN STORAGE AREA 5 BYTES	4F67	2804	203		JR	Z, JUSTRM-S	TI NOT ENGOGN SPACE
EE5	127	NOTNUM:				4F69		204		INC	8C	; IF ROOM TO SPARE PUT IN A LEADING SPACE
EE5 E1	128		POP		; GET ADD TO CONTINUE FROM IN LINE ; GET DISPLACEMENT IN LINE	4F68	3620	206		LD	(HL), SPACE	THE MODE TO SPARE FOI IN A LEADING SPACE
EE7 F1	130		POP	AF	; GET GUTO/GOSUB ETC TO CONTINUE TESTING	4F60	FD5E00	207	JUSTRM:		E,(1Y+0)	ICET BOSITION IN LINE TO BUT UP
EE8 1885	131	NUM:	JR	CARYON-S		4F70	FD56FF	209		LD	D, (IY-1)	IGET POSITION IN LINE TO PUT NO.
EEA 362A	133	NOM.	LD	(HL),STAR	PUT IN AS ERROR MARKER -	4F73	EDHU	210	ERRRET:			
EEC DD7700	134		LD	(IX+Ø),A	CREATE NUMERIC STRING FOR PROCESSING KEEP COUNT OF LENGTH OF STRING	4F75	DDE1	212		LDIR	IX	MOVE WEN NUMBER
EFØ DD23	136		INC		THEER COURT OF LENGTH OF STRING	4F77	C1	213	NEXDAT:			We will be a second of the second
EF2 EF2 23	137	SPCE:	INC	ш		4F78	CDC24F	215		PUP	DATAMV	GET LINE NO. HACK FOR NEXT TEST
EF2 23 IEF3 1880	138		JR	MORE-S		4F7B	188E	216	047540		NEXBLK-\$	
EF5	140	SPCCNT:			AMEED COUNT OF BRACES	4F70	E1	217	DATEND:	POP	HL	PREACHED END OF DATA AREA 1) WRITE NEW LINE NO. OUT TO LINE
EF5 0C EF6 18FA	141		INC	SPCE-S	KEEP COUNT OF SPACES	4F7E	28	219		DEC	HL	1)
	144	; ***			PASS *************	4F7F 4F80		220				1)
EFB	145	LAST:				4F81	73	222		LD	(HL),E	1)
EF8 FDE5	146		POP		PUT END OF DATA AREA IN IX	4F82 4F85	210400	223				;****) INCREMENT LINE POINTER TO NEXT LINE ;)
EFC 21E942	148			HL, START		4F86	22DA4F	225			(LNCOUNT), HL	,)
EFF CDBC4F	149	PASS2:			1017 100 05 1107 15 11 11 11	4F89	E1 C3FF4E	226		POP	HL	IGET POINTER TO NEXT LINE
	151			GETLINE IY, BEGIN-1	FRET ADD OF NEXT LIVE IN DE REG	4FBD			ERROR:	JP	PASS2	
F06 CA191A	152		JP	Z. BASIC	FINISHED	4F8D 4F8E		229		PUSH		
4F09 D5	153		PUSH		SAVE ADDR OF NEXT LINE SAVE POSITION IN LINE		ED582040	230		PUSH		FIND POSITION TO PRINT AT
FØB		NEXHLK:		-								The section in them at

10400 H 1044 H 104	Andreas and the section of the secti	פטווטיי טר פטייב		IF SCREEN FULL MAIT FOR KEY			TIVE OF EMBOR MESSAGE (H. REG. IS A)		GET PUSITION TO PHINT AT.		OUTPUT ERROR MESSAGE				SUBFOCHINES ***********	** CLEAR SCREEN **	ET HL TO TOP OF SCHEEN	ESET CURSOR	FRASE SCHEEN		INTER TO A	& GELLINE NO.	IET FLAGS TO TEST IF AT END OF PROGRAM		** MOVE DOWN DATA AREA BY 5 HYTES					,			4			POWER OF TEN LOOKUP TABLE							ROOM FOR LEADING SPACE IF 5 VALID	SCHATCH AREA FOR ASCIIVHIN & VICE		
HL,40H		•	NZ, ONSCRN-S		CLS		4.	H. (808)		HL, ERRMES		96	H. S. C.			-), HL				GETLN	3.5		•	DE,-5	IY, DE					9	DATA & SCHALCH		'OMITTED:				100		1	2		2		
LD	004	3 2	25	CALL		UNSCRN:			404	20	LDIK	d0d .	100	5	********			107	CALL		GETLINE:	CALL	200	RET	DATAMV:	٥	ADD						4 4 4 4 4 4 4 4 4 4 4 4 4 4 4 4 4 4 4		ERRMES: DEFM		DEFM	DEFA	DEFW	DEFN		LACOUNT DEFS	DEFS	TEMF DEFS	END	
232	222	23.5	236	237	238	555	241	240	243	244	245	546	247	0 4 0	250	100	25.5	254	255	556	257	258	200	261	262	263	264	692	267	268	569	270	271	272	274	275	276	277	278	518	288	281	282	283	284	

PCW We apologise for the late appearance of the April issue and the delay in this issue.

A printing dispute held up distribution PCW

BAISTOL COMPUTER CENTRE



At the Bristol Computer Centre we have a complete range of professional micro-computer systems. Not kits or toys but fast, reliable systems that will get the job done without fuss. We are the main agents in the South West for Modata, SWTP and Commodore. So we can supply just about any system, for any task – from a 4 k-byte PET to a 28 m-byte advanced Modata hard-disc

communicating system.
And all our systems have a choice of visual display units, printers and other peripherals plus full maintainance support.
Software packages including stock control, order-processing, word-processing, accounts, etc can give you instant control of your business.

Telephone now for a demonstration and see for yourself.

THE

BAISTOL

COMPUTER

CETTRE

MICRO HOUSE,

ST. MICHAEL'S HILL,

BRISTOL TEL: 0272 23430





SYSTEM ONE



32K to 56K Memory 1 or 2 Mini Disks 2 MHZ Opion Supplied complete with DISK FILE BASIC Prices from £1510.00 (excluding terminal)

SOROC **£699.00** ACT 1 9" monitor **£385.00**

OTHER SOFTWARE AVAILABLE

Random Access Basic	£ 65.00
Compiler	£185.00
Editor/Assembler	£ 36.00
Trace Dissambler	£ 14.25
Source Generator	£ 17.70
Text Processor	£ 30.00
Strubal	£170.00
Fortran	to be announced

All Prices excl. VAT and Delivery



STRUMECH ENGINEERING ELECTRONICS DIVISION

Portland House Coppice Side Brownhills 4321



EGNINOX 300

A powerful multi-user multi-tasking multi-language

16-bit microcomputer time-sharing system

supporting

- * BASIC
- * LISP
- * PASCAL
- * Floppy discs
- * Hard discs

including a powerful Text Formatter, Assembly Language Development System and disc-based Sort utilities.

Priced from under £5,000

Write or phone for further information

EQUINOX COMPUTER SYSTEMS LTD
16 Anning Street,
New Inn Yard
London E.C.2.
(Tel: 01-739 2387/8/9)

TRS-80 SOFTWARE

All types of Software for the TRS-80. Imported and U.K. written! Business, games and general programs stocked for same day shipment. A few examples:—

User Programmable File Handling	£14.95
Microchess	£14.00
Cross Reference	£7.95
Star Trek	£14.95
Accounts Receivable	£19.95
Inventory Management	£19.95
Key Bounce eradication software	£5.95
Space Fighter	£9.95

Send SAE for full listing and addition to our mailing list.

A. J. HARDING

28 Collington Avenue, Bexhill-on-Sea, E. Sussex Tel: (0424) 220391

NUMBER CRUNCHER KIT

Now you can add all the functions of a powerful calculator to your Z80 or SC/MP Microcomputer. Our MM57109 based kit includes quality P.C.B., all components, complete instructions and software. Only neat soldering is required to complete this kit.

The kit as supplied interfaces to an unmodified Nascom I but can be adapted to Interface to other Z-80 or SC/MP based computers.

Functions available include +, -, x, /, sine, arcsine, logarithms and exponents. The design of the unit ensures that only a minimum amount of memory is required to perform complex calculations.

Complete Kit (Inc. VAT)

£39.75 + £1.25 p.+ p.

Control and Electronic Developments, 719 Pinebank, Craigavon, Co. Armagh, N. Ireland

PARISINSON'S REVAS


(LISTING TO FOLLOW IN FUTURE ISSUES)

D. W. Parkinson

As the name implies, a reverse assembler, or disassembler, performs the opposite function of an assembler, it translates object code back to a source listing in mnemonic form. However, an important point must be remembered from the outset. An original source listing (assuming the programmer has some common sense) is full of comments and explanatory labels so that the flow of the program can be followed easily by anyone looking at it. These aids are all lost during the assembly process as they contribute nothing to the final code output. Thus, translating in the reverse direction. REVAS cannot insert any of these items which have no representation in the object code. It is, however, possible to arrange for the program to generate a form of label and to provide a small amount of additional information to aid the deciphering of the listing.

What use is a reverse assembler?

The reverse assembler in its basic form is a simple and small program (11/2 Kbytes), and for those with no assembler (like me when I wrote REVAS) it provides an admirable way of checking the coding of a program, that the codes are correct and that relative jumps end up where they were intended. The other and perhaps more obvious use is in the disassembling of other people's software. Commercial software usually comes with no source listing and has either been written for a specific machine (which you don't happen to have!) or, for commercial reasons, has been written to be as general as possible. By reverse assembling the



object code you can discover how the program works, and, with luck and/or several hours work, modify it to suit yourself. (Often you will find that by the time you have worked your way through six or more levels of subroutine calls you'll have forgotten where you started, and what you thought was happening there).

It can also be used to relocate programs by reverse assembling the object code to produce a source version, and then re-assembling the source with a new origin, although to do this successfully can require a certain amount of work. The reason for this can be seen by considering the instruction LD HL, NNNN. NNNN is a sixteen-bit operand which could be program relocatable (a table or buffer address), or absolute (a constant in an arithmetic routine). The reverse assembler has no information on which to base a decision and so must. in general, stick to a single convention. By assuming all sixteen-bit operands are program relocatable it is unnecessary to identify the operation (JP, CALL, LD direct and indirect) the operand is associated with, and leaves the constants to be identified and amended in the source listing before re-assembly.

Using REVAS

An example of the use of REVAS can be seen in its own listing. I was dissapointed that the Banahan assembler (previous PCW's) did not use the standard mnemonics (which I like and find easy to use) and having already decided that I hadn't the energy to write an assembler without an assembler to assemble it (!) I ended up buying a commercial operating system/assembler. The assembler used the Intel approach for hex-

							HIGH	NIBBLE								
	0	1	2	3	4	5	6	7	8	9	Α	В	С	D	E	F
0	NOP	DJNZ	JR NZ	JR NC	LD B,B	LD D,B	LD H,B	LD (HL),B	ADD B	SUB B	AND B	OR B	RET NZ	RET NC	RET PO	RETP
1	LD BC,nn	LD DE,nn	LD HL,nn	LD SP,nn	LD B,C	LD D,C	LD H,C	LD (HL), C	ADD C	SUB C	AND C	OR C	POP BC	POP DE	POP HL	POP AF
2	LD (BC), A	LD (DE), A	LD (nn),HL	LD (nn),A	LD B,D	LD D,D	LD H,D	LD (HL), D	ADD D	SUB D	AND D	OR D	JP NZ	JP NC	JP PO	JP POS
3	INC BC	INC DE	INC HL	INC SP	LD B,E	LD D,E	LD H,E	LD (HL),E	ADD E	SUB E	ANDE	OR E	JP	OUT	EX HL,(SP)	DI
4	INC B	INC D	INC H	INC (HL)	LD B,H	LD D,H	LD H,H	LD (HL),H	ADD H	SUB H	AND H	OR H	CALLNZ	CALL NC	CALL PO	CALLP
5	DEC B	DEC D	DEC H	DEC (HL)	LD B,L	LD D,L	LD H,L	LD (HL),L	ADD L	SUB L	AND L	OR L	PUSH BC	PUSH DE	PUSH HL	PUSH A
6	LD B,n	LD D,n	LD H,n	LD (HL),n	LD B,(HL)	LD D,(HL)	LD H,(HL)	HALT	ADD (HL)	SUB (HL)	AND (HL)	OR (HL)	ADD A,n	SUB A,n	AND A,n	OR A,n
7	RLCA	RLA	DAA	SCF	LD B,A	LD D,A	LD H,A	LD (HL), A	ADD A	SUB A	AND A	OR A	RSTO	RST 16	RST 32	RST 48
8	EX AF,AF	JR	JR Z	JR C	LD C,B	LD E,B	LD L,B	LD A,B	ADC B	SBC B	XOR B	СРВ	RETZ	RETC	RETPE	RETM
9	ADD HL,BC	ADD HL,DE	ADD HG HL	ADD HL,SP	LD C,C	LD E,C	LD L,C	LD A,C	ADC C	SBC C	XOR C	CP C	RET	EXX	JP (HL)	LD SP,H
Α	LD A,(BC)	LD A,(DE)	LD HL,(nn)	LD A,(nn)	LD C,D	LD E,D	LD L,D	LD A,D	ADC D	SBC D	XOR D	CP D	JP Z	JP C	JP PE	JP M
В	DEC BC	DEC DE	DEC HL	DEC SP	LD C,E	LD E,E	LD L,E	LD A,E	ADC E	SBC E	XOR E	CP E	ROT/SET BIT/RES	IN	EX DE,HL	EI
С	INC C	INC E	INC L	INC A	LD C,H	LD E,H	LD L,H	LD A,H	ADC H	SBC H	XOR H	СРН	CALLZ	CALLC	CALL PE	CALLM
D	DEC C	DEC E	DEC L	DEC A	LD C,L	LD E,L	LD L,L	LD A,L	ADC L	SBC L	XOR L	CP L	CALL	IX	Extended	IY
E	LD C,n	LD E,n	LD L,n	LD A,n	LD C,(HL)	LD E,(HL)	LD L,(HL)	LD A,(HL)	ADC (HL)	SBC (HL)	XOR (HL)	CP (HL)	ADC A,n	SBC A,n	XOR A,n	CP A,n
F	RRCA	RRA	CPL	CCF	LD C,A	LD E,A	LD L,A	LD A.A	ADC A	SBC A	XDR A	CP A	RST 8	RST 24	RST 40	RST 56

Figure 1.

adecimal constants. (All constants must begin with a numeric, and if hexadecimal end with an H). I far prefer the Motorola convention of a leading \$ for hex. To my mind \$D, \$A or \$FO is far more readable than ODH, OAH or OFOH, the leading \$ clearly identifying hex rather than leaving the eye reading backwards and forwards while the mind decides whether it is decimal, hex, hex but you forgot the leading 0, or a label. It took about half an hour's study of the 'REVASed' listing before I was able to make the small patch necessary to suit my preferences.

Thus in the appended listing all hexadecimal numbers begin with a \$, and as a result the program counter representation has been changed to * rather than the \$ that it was.

The Way it Works

The listing is well commented and should be easy to follow, but to see the reason behind the approach taken it is necessary to draw up three tables in the form of Figure 1. In the first enter the operations appropriate to the first (or only) bytes of all the opcodes. (e.g. box C3 should contain JP, box 24 INC H, etc). The second should hold all the operations that could follow the extended operator ED, and the third those that could

follow CB. There is no need to produce tables for the index operators DD and FD as the following opcodes are identical to those for register pair HL, and so DD and FD only set a flag to indicate use of the appropriate index register in place of HL.

Having got a byte to decode, the program is faced with deciding which of 256 possibilities it is. Decoding directly by a large look up table is possible, but very wasteful of memory. However looking at the first table of opcodes two things immediately stand out:

Codes in the range $01XXXXXX_2$ are all LDs (with the exception of HALT).

Codes in the range 10XXXXXX₂ are all 8-bit arithmetic/logical.

In each case the registers and/or operations are easily identified from the two subgroups, bits 5,4,3 and bits 2.1.0.

Having checked for these two possibilities, we are left with 128 alternatives. Further inspection of the remaining opcodes reveals that they subdivide nicely (on the whole) into groups of four, and decoding is done on this basis, the relevant bits being used as an index into a 32 entry transfer address table. Appropriate routines then decode the opcode fully, reading further bytes of code as necessary.

How to use it

REVAS was written as a self contained subroutine which could be used easily by anyone, being completely free of any operating system peculiarities. It is romable and requires two additional programs to run, both of which can be extremely simple. The first program is the control program that tells REVAS what

to run on and where it is, the second is a subroutine to deal with the output from REVAS. As REVAS works through the object code, it fills an output buffer with the equivalent mnemonics and calls the output routine every time a line is complete. (On calling HL points to the start of the buffer). The output is of the form:

xxxx	xx xx xx xx	xxx	XX,XXX	;XXXXXCR> <null></null>
Hex	Opcodes	Mnemonic	Operand	Any ASCII equivalent
addr.	(1-4 bytes)		if any.	of opcode.

The mnemonic is the standard Zilog mnemonic with the exception of OUTI which appears as OTI. Also, to suit my assembler arithmetic, operations involving the accumulator (ADD A, — etc) have the A, omitted, and all hex constants are identified by a leading \$. With relative jumps the target address is computed and

appears as the operand. To aid recognition of messages, tables etc., any ASCII equivalent(s) of the opcode(s) appear in the comment field of the line. An example of the use of this can be seen in the sample output which is in fact part of REVAS.

The simplest control program can be loaded by hand and is:

01 XX XX LD BC,\$XXXX XXXX = Address for listing DE,\$YYYY 11 YY YY LD YYYY = Start address 21 ZZ ZZ LD HL,\$ZZZZ ZZZZ = Last address CD 00 F8 CALL REVAS C3 ?? ?? MONITOR JP

The monitor's standard line output routine can be used to print the output.

A simple routine I use in my monitor is included as listing 3. This executes a command "What's". It is invoked by typing WXXXX, where XXXX is a hexadecimal address, and starts REVAS running from that address. After fifteen lines of output, which takes around ½ second at my VDU speed, it pauses until a key on the keyboard is pressed. The spacebar produces the next fifteen lines, any other key returns to the monitor. Nascom users wanting to do this will need to write a small routine to reduce the length of the output line so that it can fit conveniently onto their screen (48 characters long). The buffer contains room for a label, but as this is not used in this instance, the space for reserved for it can be ignored on output. (List the first 17 characters, skip 7, then list the remaining ones).

The Pointers

Included in REVAS's variables are several pointers (LABELP,LABELA, LINEA) which enable the control program to add labels to the listing.

To do this a two pass approach is needed, one to locate all memory references and enter them into a symbol table, and the second to do the listing, adding labels as necessary. A control program which does this is REVASC which offers the following options:

Labelled listing
Cross reference table (Very useful if you want to modify a program)
Output to tape
Source form only(No addresses or opcodes output)
Squashed output (Non-significant blanks removed)
Paginated listing
Append line feed & nulls (Tape output only)

The program is about 1 Kbyte long and, as you would expect, uses several system dependent routines.

For one-fingered typists and those with no assembler.

REVAS on cassette in a relocatable format. £3.00

Listing of a suitable loader included. You tell the loader:—

Where to load REVAS REVAS program origin

REVAS workspace origin The loader does the rest.

CUTS or NASCOM standard — please specify.

Address: Well Cottage, The Street, Tuddenham, Ipswich IP6 9BT.

CROCOMPUTERS ETC Peripherals, Consultancy and Competitive Prices. (0276) 62506

For Hardware, Software,



Pet 2001 From £435

NEW PET 2001 with large keyboard. From £ 630.00

PET 2001	from £ 435.00
NEW PET 2001 with large keyboard	from £ 630.00
PET 2040 (Dual drive mini-floppy 343K	
Net User Storage)	£ 695.00
PET 2001-16N (16K RAM and new large key	board) £ 630.00
PET 2001-32N (32K RAM and new large key	board) £ 750.00
PET 2001-4 (Standard PET with 4K memory)	£ 435.00
PET 2001-8 (Standard PET with 8K memory)	£ 515.00
PET 2023 (80 column dot matrix printer	
with PET graphics)	£ 515.00
PET 2022 as above with tractor feed	£ 605.00
IEEE/RS 232 Serial Interface 'A' output only	£ 106.00
IEEE/RS 232 Serial Interface 'B' Input/Outp	ut £ 186.00
IEEE-488/Centronics type Parallel Interface	£ 45.00
PET C2N External Cassette Deck	£ 50.00
Interface to S100 (4 slot motherboard)	£ 112.00
24K RAM Expansion Board for 8K PET	£ 320.00





Sorceror Now with the S100 Bus expansion interface and dual drive mini-floppy disk.

£1200.00
£ 200.00
£ 740.00
£ 840.00
£ 240.00

Ansaback

'Phonemate' Telephone Answering Machine, voice operated twin cassette £ 190.00

Disk Drives

Shugart Mini-floppy disk drive (incl. PSU)
Micropolis Mini-floppy disk drive (incl. PSU)
SMS STD floppy dual drive (+controller+PSU+case
for 2.5 Megabyte)
Pertec 10MB Top Load Hard Disk System
(with controller+Disk basic) £ 350.00 £ 350.00 £2500.00

ITT 2020 incl. PAL modulator (16K RAM) RS 232C Serial Interface for Apple II motherboard Parallel Input/Output Interface for Apple II Bus ITT 2020 Authorised Dealers

ALTAIR

00 Multi-User; Multi-Tasking system+floppy & hard disk options plus practical business applications

P.O.A.

Software

Software Petsoft COMP

(authorised dealerships. Send for catalogues).

PILOT (for TRS 80) text orientated language COMAC — Computerised Accounting for TRS 80 STOCKCONTROL — (for TRS 80) incl. Inventory, Purchase Orders & Invoicing

Estate Agents/Employment Agency

Systems - CP/M - Fortran 80 - Cobol 80 - Pascal

E

Etc.		
Diskettes 5¼ (blank) Boxed (min order 10) each	£	3.00
C60 Cassettes (Min. order 10) each	£	0.40
CBM KIM 1 Microcomputer System	£	94.00
Computalker — Speech Synthesis for S100	£	350.00

JADE Authorised dealers.

If you don't see it - ask if we have it.

rRS 80 From £350

TRS 80 16K Level I Keyboard with 16K memory		
+VDU+Cassette drive		595.00
TRS 80 16K Level II as above but with Level II basic		665.00
TRS 80 4K Level I - Keyboard+240v PSU only		350.00
TRS 80 4K Level II - Keyboard+240v PSU only	£	420.00
TRS 80 Expansion Interface with 16K RAM	£	325.00
TRS 80 Expansion Interface with 32K RAM	£	435.00
TVJ 232T Serial Interface for TRS 80	£	45.00
Screen Printer for TRS 80 (text+graphics)	£	400.00
Expandor Black Box Interface for TRS 80	£	48.00
Expandor Black Box Power Supply for TRS 80	£	49.50
Centronics Micro Printer Interface for TRS 80	£	46.00
Centronics Parallel Printer Interface for TRS 80	£	47.50
Disk Drives for TRS 80 — see Disk Drives		
UHF Modulators (encased with leads for 625 lines)	£	20.00
RAM upgrade (4-16K, 16-32K, 32-48K)		
Supplied & fitted at our premises	£	110.00
Upgrade to increase speed 1.78 MHZ to 2.66MHZ	· •	13.00
'Bleeper' audible tone for CSAVE/CLOAD &	_	
key functions	f	40.00
Switchable selection of Level I or Level II	-	10.00
(Level I & Level II ROMS required)	f	25.00
Automatic volume control (AVC) for CLOAD	£	25.00
'Electric Pencil' text/word processing package	_	25.00
(on cassette)	£	65.00
	-	05.00
'Electric Pencil' text/word processing package	£	115.00
(disk version)	L	115.00
'Electric Pencil' keyboard mod. to give lower	f	28.00
case with text/word processing package	L	
S100 Interface for TRS 80		P.O.A.
'Library 100' - 100 programmes for TRS 80 on		20.00
cassette	£	39.00

Printers

TELETYPE 43KSR £875.00 Keyboard send/receive Serial printer for PET or **TRS 80**





Expandor Black Box 80 column impact Printer	£ 350.00
Centronics 779 Parallel Printer	£ 790.00
Centronics 701 Parallel Printer, Bi-directional	
+ tractor fed	£1375.00
Centronics Micro Printer (40 columns)	£ 395.00
QUME 'Sprint 5' daisy wheel serial Printer -	
as new, (pinch+tractor feed+other options included)	£2095.00

(Interfaces

or friction eed extra)

In/Out

Altair 6801/2 Analog/Digital converter board for	
S100	£ 382.00
Altair 6804 Process control interface 8 output	
relays/12 Input channels for S100	£ 275.00
Phone Modem	£ 115.00
(For PET/TRS 80/Sorgeror/Apple see headings)	

Terminals

Saroc 1Q120 VDU/Keyboard - 80 character/	
24 lines	£ 660.00
Cypher CUB VDU+separate keyboard	£ 380.00

PRICES EXCLUDE VAT, FREIGHT & HANDLING. SEND OR 'PHONE FOR PRICE LIST & BROCHURES.
(All prices correct at time of compilation)
Directors: Dr. R.V. King, BA, MIEE.
S.G. Johnson, BSE. (Hons.)
T.S. Johnson, ABIBA, ACMB, FBSC, MBIM
A.S. Barton, ACII, ABIBA, CdipAF.

If you don't see it - ask if we have it.





T & V JOHNSON (MICROCOMPUTERS ETC) LTD. Member of the TV Johnson Group of Companies 165 London Road, Camberley, Surrey GU15 3JS

Branches at: Birmingham, Bristol, Edinburgh, Leeds, London, Louth, Newmarket, Nottingham, Oxford, Byfleet, Wokingham.

0276) 62506 + Ansaback eves and w/ends.

Telex 858893

Eves. Basingstoke (0256) 24787 and Farnham (0252) 721094 (+ ansaback during office hours)

Hours of business 9.30-5.30 Mon-Fri. 9.30-1.00 Sat.

£1 235.00


£ 620.00

£1,595.00

£ 825.00

LIBRARY 100

for the TRS-80



0

A complete library of 100 programmes for the TRS-80 Level II. The 5 cassettes are attractively packaged in a plastic binder which also holds the full documentation. All programmes were specifically written for the Library and, as a bonus, include a Tiny version of the Pilot language, to give your TRS-80 the added dimension of a new language. Less than 50p a programme!!

Finance: Present Value of a Future Sum—Simple Interest for Days—Future Value of a Present Sum—Amortization Schedule—Interest Rate: Compound Interest—Interest Rate: Installment Loan—Days Between Dates—Term of an Installment Loan—Present Value of a Series of Payments—Real Estate Capital Investment—Nominal and Effective Interest Rates—Internal Rate of Return—Future Value of Regular Deposits—Regular Deposits for Future Value—Depreciation Amount: Rate; Salvage Value; Schedule—Bond Present Value—Bond Yield to Maturity—Sale—Cost—Margin—Day of the Week—Moving Ad.

Education: Multiplication & Division—Add—Subtract—Fraction & Decimal—States & Capitals—States & Order of Entry—States & Abbreviation—Inventors & Inventions—World Capitals & Countries—Urban Areas & Population—Authors & Books—Presidents & Order— States & Largest City—Basenum

Graphics: Left Right—Random Ad—Graphic—Blocks—Fireside— Snow—Step Ad—Step Ad 2—Launch—Ratrace—War Game—Weird—Herring—Blinker—Snoopy.

se Message Board—Expense Account—Nutrition—Mileage—Remember—Phos—Night Check Off—Drunkometer—Perpetual Calendar—Babysitter—Calculato inder—Christmas List—Vacation Check Off—Conversion.

ess: Speedy—Odd One—R. Roulette—Star Blazer—Search— Spyship—Tiger Shark— ble 2—Sting Ray—Stars—Sketch—Flipper—Scissors—Horse—Doomsday—Craps— ble 1—Mem. Quiz Letters—Mem. Quiz Numbers—Wheel of Fortune—Decision—Un-de—Fifteen—Towers—Life—Star Trek—Race Track—Count—Roachrace—Gypsy.

£46.95

A. J. HARDING

28 Collington Ave., Bexhill, E. Sussex. (0424) 220391.

TOR 1000000 TO



l'T 2020

The Apple of Your Evel Micro Computer

Priced from £827 to £1278 (exc. VAT)

Unbeatable features:

- 8 48K RAM
- High resolution colour graphics.
- ITT floppy disc drives
- ITT Serial printers

plus

Full business systems software support and customised packages - available NOW.

Contact the exclusive distributors: Tor Business Systems Ltd.,

83 Timberbank, Vigo Village, Meopham, KENT.

Tel: 0732 822956 and 01-828 7692 Limited number of dealerships available.

SMALL SYSTEMS ENGINEERING LTD.

(Incorporating R. Bailey Associates)

62 New Cavendish Street, London W1M 7LD. Telephone: 01-637 0777, Telex: 8813085 Abacus

A PRINCIPAL SUPPLIER OF PET MEMORY BOARDS AND INTERFACES IN EUROPE

PET MEMORY BOARDS

Sole official U.K. Agent for PME memory boards. We provide approved technical back-up, up-grade and service facilities for these boards in the U.K. Internally mounting memory boards available in 2 configurations; - 24K - £328 - 32K - £432.

IEEE-488/RS232C SERIAL INTERFACE

- Full IEEE address decoding, R232C or 20MA Loop output,
- Switch selectable Baud Rate, Crystal controlled Baud Rate timing,
- Boxed units complete with connectors, full operating instructions and sample programs supplied,
- Serial Interface B, input & output £186 Serial Interface A, output only £106,
- Lower Case Printing

CUSTOM INTERFACE DESIGN

Interfaces designed for special applications. Interfaces supplied so far include Analog Input/Output, XY plotter, stepper motor control.

PET INTELLIGENT TERMINAL SOFTWARE PACKAGE

A software package which, in conjunction with an Interface B enables the PET to operate as an intelligent terminal. The software implements full IBM or DEC protocols £100.

TV/VIDEO MONITOR INTERFACES

- Video Monitor output only £29.50
- Video and UHF output (plugs into aerial sockets of domestic

IEEE-488 TELEX PUNCH AND INTERFACE

50 chars/sec. Telex punch. Price to be announced.

TERMS: All prices Ex. VAT. All orders C.W.O. Cheques should be made payable to

SMALL SYSTEMS ENGINEERING LTD.

Orders should include £2.50 p&p per unit. All goods supplied under 90 days warranty.

OHIO SCIENTIFIC

Small Systems Engineering is an official distributor for OHIO SCIENTIFIC products including:

CHALLENGER I (available March 79)

Superboard II 4K computer on a board 298.00 CIP 4K Superboard in case and power supply CIP MF 16K CIP with mini-floppy and £ 415.00

OS-65D V3.0 **CHALLENGER II**

C2-4P "professional portable" computer C2-4P MF 20K C2-4P with mini-floppy and OS-65D V3

C2-8P 4K mainframe class personal computer

C2-8P DF 32K dual 8" floppy personal/business system

£2,670,00 The SUPERBOARD II includes 8K BASIC in ROM, up to 8K of RAM on board, full keyboard, cassette interface and video display interface.

The CHALLENGER C2-4P M4 includes 20K of RAM, 1 minifloppy drive, full keyboard and TV monitor, software supplied.

Includes:

- Business disk,
- Education disk. Personal disk.
- Games disk
- OS-65D V3.0 program development disk

BASIC and assembler run under the OS-65D V3.0 disk operating system.

All systems supplied with full documentation.

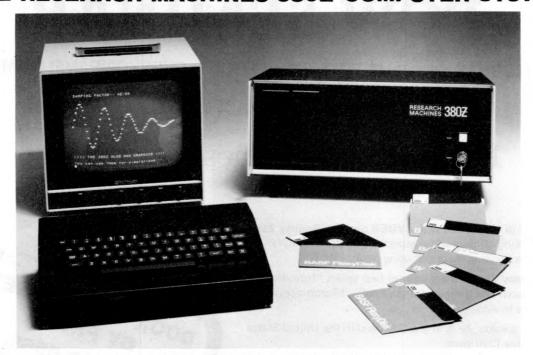
Available now:

COMPUCOLOUR II MODEL 3

- 13" 8-Colour CRT, 8080 Microprocessor
- 16K extended disk BASIC in ROM
- 71-key detached keyboard
- 8K RAM memory for user programs 64 characters per line by 32 lines per page
- Special graphics package with 128 x 128 point plotting
- Built-in mini-floppy disk drive
- 50 pin bus
- RS-232 I/O port for serial printers, etc.

£1.390.00

THE RESEARCH MACHINES 380Z COMPUTER SYSTEM



THE RESEARCH MACHINES 380Z A UNIQUE TOOL FOR RESEARCH AND EDUCATION

Microcomputers are extremely good value. The outright purchase price of a 380Z installation with dual mini floppy disk drives, digital I/O and a real-time clock, is about the same as the annual maintenance cost of a typical laboratory minicomputer. It is worth thinking about!

The RESEARCH MACHINES 380Z is an excellent microcomputer for on-line data logging and control. In university departments in general, it is also a very attractive alternative to a central mainframe. Having your own 380Z means an end to fighting the central operating system, immediate feedback of program bugs, no more queuing and a virtually unlimited computing budget. You can program in interactive BASIC or, using our unique Text Editor, run very large programs with a 380Z FORTRAN Compiler. If you already have a minicomputer, you can use your 380Z with a floppy disk system for data capture.

What about Schools and Colleges? You can purchase a 380Z for your Computer Science or Computer Studies department at about the same cost as a terminal. A 380Z has a performance equal to many minicomputers and is ideal for teaching BASIC and Cesil. For A Level machine language instruction, the 380Z has the best software front panel of any computer. This enables a teacher to single-step through programs and observe the effects on registers and memory, using a single keystroke.

WHAT OTHER FEATURES SET THE 380Z APART?

The 380Z with its professional keyboard is a robust, hardwearing piece of equipment that will endure continual handling for years. It has an integral VDU interface — you only have to plug a black and white television into the system in order to provide a display

380Z/32K complete with SINGLE MINI FLOPPY DISK SYSTEM MDS-1 £1787.00

unit — you do not need to buy a separate terminal. The integral VDU interface gives you upper and *lower* case characters and low resolution graphics. Text and graphics can be mixed *anywhere* on the screen. The 380Z has an integral cassette interface, software and hardware, which uses *named* cassette files for both program and data storage. This means that it is easy to store more than one program per cassette.

Owners of a 380Z microcomputer can upgrade their system to include floppy (standard or mini) disk storage and take full advantage of a unique occurence in the history of computing — the CP/MTM* industry standard disk operating system. The 380Z uses an 8080 family microprocessor — the Z80 — and this has enabled us to use CP/M. This means that the 380Z user has access to a growing body of CP/M based software, supplied from many independent sources.

380Z mini floppy disk systems are available with the drives mounted in the computer case itself, presenting a compact and tidy installation. The FDS-2 standard floppy disk system uses double-sided disk drives, providing 1 Megabyte of on-line storage.

*Trademark, Digital Research.

Versions of BASIC are available with the 380Z which automatically provide controlled cassette data files, allow programs to be loaded from paper tape, mark sense card readers or from a mainframe. A disk BASIC is also available with serial and random access to disk files. Most BASICs are available in erasable ROM which will allow for periodic updating.

If you already have a teletype, the 380Z can use this for hard copy or for paper tape input. Alternatively, you can purchase a low cost 380Z compatible printer for under £300, or choose from a range of higher performance printers.

380Z/16K System with Keyboard

£965.00

RESEARCH MACHINES Computer Systems are distributed by RESEARCH MACHINES LTD., P.O. Box 75, Chapel Street, Oxford. Telephone: OXFORD (0865) 49792. Please send for the 380Z Information Leaflet. Prices do not include Carriage or VAT @ 8%.

BOOK YOUR TICKETS

BY PHONE

PCW SEMINAR

TICKETS £12 PLUS FREE EXHIBITION - EVERYONE WELCOME an introduction to

Personal and Business Computing

PCW in association with SYBEX presents Rodnay Zaks speaking on the various aspects of small computers: understanding them and using them.

Rodnay Zaks is the author of best sellers "Introduction to Personal and Business Computing", "Microprocessors: from chips to systems".

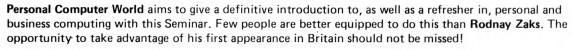
As a speaker, he is in great demand in the United States and the Continent.

Now PCW, in keeping with its high standards, has secured his services as a speaker.

Date: Saturday, May 12th

Venue: The West Centre Hotel, Lillie Road, London SW6

Time: 9.30 a.m. to 5 p.m. (Registration at 9 a.m.)



Price of tickets is £12

A note to CASBA members: Membership of CASBA entitles you to a 12%% reduction in the price of tickets.

How to obtain your tickets: Simply fill in the coupon below and send it together with a cheque or postal order payable to Intra Press, or enclose payment with a letter.

To: PCW Seminar, 62A Westbourne Grove, London W2.					
Please send me	. tickets at £12 each*. I enclose a cheque/P.O. for				
£ made payable to Intra	Press				
Name					
Name					
Company/Organisation					
Address					

*Less

12½% reduction for CASBA members. (Send £10.50 — Save £1.50)

DI	ODES/2	ZENERS		C MOS			LI	NEARS,	REG	ULATORS	, etc.		
1N914	100v	10mA	.05	QTY. 4000	.15	QTY.	100	QTY.		1	QTY.		
1N4005	600v	1A	.08	4001	.15	MCT2 8038			LM3231 LM324	5.95 1.25		M380 (8-14 Pin M709 (8-14 Pin	
1N4007	1000v	1A	.15	4002	.20	LM201			LM339	.75		LM711	.45
1N4148	75v	10mA	.05	4004	3.95	LM301			7805 (3	40T5) .95		LM723	.40
1N4733	5.1v	1 W Zene	r .25	4006	.95	LM308			LM340			LM725	2.50
1N753A	6.2v	500 mW Zer	ner .25	4007	.20	LM309H LM309K (3			LM340 ⁻ LM340 ⁻		-	LM739 LM741 (8-14)	1,50
1N758A	10v	"	.25	4008	.75	LM310			LM340			LM747	1.10
1N759A	12v	"	.25	4009	.35	LM311D		75	LM3401			LM1307	1.25
1N5243	13v	"	.25	4010	.35	LM318			LM3401			LM1458	.65
1N5244B	14v	"	.25	4011	.20	LM320H LM320H			LM3401			LM3900 LM75451	.50 .65
1N5245B	15v	"	.25	4012	.20	LM320H			LM373	2.95		NE555	.45
soc	KETS/	BRIDGES		4013	.40	7905 (LM3			LM377	3.95		NE556	.85
. 300	JKL 13/	BINIDGES		4014 4015	.75	LM320K			78L05	.75		NE565	.95
8-pin	pcb	.20 ww	.35	4016	.35	LM320K LM320T			78L12 78L15	.75 .75		NE566 NE567	1,25 .95
14-pin	pcb	.20 ww	.40	4017	.75	LM320T			78M05	.75		NL307	.55
16-pin	pcb	.20 ww	.40	4018	.75	LM320T		65					
18-pin	pcb	.25 ww	.95	4019	.35								
20-pin	pcb	.35 ww	.95	4020	.85								\neg
22-pin	pcb	.35 ww	.95	4021	.75	OTY	1.0	-	TT	L -		QTY.	
24-pin	pcb	.35 ww	.95	4022	.75	QTY. 7400	.10	7482	.75	74221	1.00	74LS02	.30
28-pin	pcb	.45 ww	1.25	4023	.20	7401	.15	7483	.75	74367	.95	74LS04	.30
40-pin	pcb	.50 ww	1.25	4024	.75	7402	.15	7485	.55	75108A	.35	74LS05	.35
Molex pir		To-3 Sockets	.25	4025	.20	7403	.15	7486	.25	75491	.50	74LS08	.35
2 Amp Br		100-prv	.95	4026	1.95	7404	.10	7489	1.05	75492	.50	74LS09	.35
25 Amp I	Bridge	200-prv	1.50	* 4027	.35	7405 7406	.25	7490 7491	.45	74H00 74H01	.15	74LS10 74LS11	.35
TRAN	SISTOR	RS, LEDS, etc		4028	.75	7406	.55	7491	.45	74H01 74H04	.20	74LS11	.30
Y.	313101	io, LLDo, ell		4029	1.15	7408	.15	7493	.35	74H05	.20	74LS21	.35
2N2222	(2N222	22 Plastic .10)	.15	4030	.30	7409	.15	7494	.75	74H08	.35	74LS22	.35
2N2222A	PNP		.19	4033	1.50	7410	.15	7495	.60	74H10	.35	74LS32	.35
2N2907A 2N3906		lastic Unmarked)	.19	4034	2.45	7411	.25	7496	.80	74H11	.25	74LS37	.35
2N3904		Plastic Unmarked)		4035	.75	7412 7413	.25	74100	1.15	74H15 74H20	.45	74LS38 74LS40	.45
2N3054	NPN		.45	4037	1.80	7413	.75	74107	.35	74H20	.25	74LS42	.75
2N3055		5A 60v	1.95	4040	.75	7416	.25	74122	.55	74H22	.40	74LS51	.45
T1P125 LED Green		Darlington Clear, Yello		4041	.69	7417	.40	74123	.35	74H30	.20	74LS74	.45
D.L.747		/8" High com-and		4042	.65	7420	.15	74125	.45	74H40	.25	74LS76	.50
MAN72		om-anode (Red)	1.25	4043	.50	7426	.25	74126	.35	74H50	.25	74LS86	.45
MAN3610		om-anode (Orange		4044	.65	7427	.25	74132 74141	.75	74H51 74H52	.25	74LS90 74LS93	.65 .65
MAN82A MAN74		om-anode (Yellov om-cathode (Red)		4046	1.25	7430 7432	.15	74141	.85	74H52 74H53	.25	74LS107	.50
FND359		om-cathode (Red)		4048	.95	7437	.20	74151	.65	74H55	.20	74LS123	1.20
				4049	.45	7438	.20	74153	.75	74H72	.35	74LS151	.85
	9000 S			4050	.45	7440	.20	74154	.95	74H74	.35	74LS153	.85
Y. 9301	.85	9322	.65	4052	.75	7441	1.15	74156	.70	74H101	.75	74LS157	.85
9309	.35	9601	.20	4053	.75	7442	.45	74157	.65	74H103		74LS160	.95
	1.10	9602	.45	4066	.55	7443	.45	74161 74163	.55	74H106 74L00	.95	74LS164 74LS193	1.20
				4069/74C0	.25	7445	.65	74164	.60	74L02	.20	74LS195	.95
	, RAMS	, CPU'S, E-PF	ROMS	4071		7446	.70	74165	1.10	74L03	.25	74LS244	1.70
Y. 8T13	1.50	QTY. 2107B-4	4.95	4081	.30	7447	.70	74166	1.25	74L04	.30	74LS367	.95
8T23	1.50	2114	9.50	4082		7448	.50	74175	.80	74L10	.20	74LS368	.95
8T24	2.00	2513	6.25	4507 4511	.95 .95	7450	.25	74176	.85	74L20 74L30	.35	74S00 74S02	.35
8T97	1.00	2708 2716 D.S	10.50	4511	1.10	7451 7453	.25	74180 74181	2.25	74L30 74L47	1.95	74SU2 74SU3	.35
74S188 1488	3.00 1.25	2716 D.S 2716 (5v)		4512	2.95	7454	.25	74181	.75	74L51	.45	74504	.25
1489	1.25	2758 (5v)		4519	.85	7460	.40	74190	1.25	74L55	.65	74805	.35
1702A	4.50	3242	10.50	4522	1.10	7470	.45	74191	1.25	74L72	.45	74S08	.35
AM 9050	4.00	4116 6800	11.50 13.95	4526	.95	7472	.40	74192	.75	74L73	.40	74\$10	.35
MM 5314	3.00	6850	7.95	4528		7473	.25	74193	.85	74L74	.45	74\$11	.35
MM 5314	3.50	8080	7.50	4529	1.10 .95	7474	.30	74194 74195	.95 .95	74L75 74L93	.85 .55	74S20 74S40	.25
MM 5387	3.50	8212	2.75	MC 14409		7476	.40	74196	.95	74L123		74850	.20
MM 5369	2.95	8214	4.95	MC 14409		7480	.55	74197	.95	74LS00		74S51	.25
TR 1602B UPD 414	3.95 4.95	8216 8224	3.50 3.25	74C151	1.50	7481	.75	74198	1.45	74LS01	.30	74S64	.15
Z 80 A	22.50	8228	6.00	7.2.01								74\$74	.35
Z 80	17.50	8251	7.50	CABLE ADD	RESS:	ICUSD						74\$112	.60
Z 80 PI0	10.50	8253	18.50									74S114 74S133	.65
2102 2102L	1.45	8255 TMS 404	8.50 4 9.95	TELEX #								74\$133	.55
21U2L	1.73	1 IVIS 404	7 3.95				HOURS	0 4 44 6	D A4 -	10N 4b CU.		74\$151	.30
		4.00						3 A.W 6	r.W. N	ION. thru SUN	•	74\$153	.35
		INT	ECDY.	TED CIRC	ПТС	IINI IM	ITEN					74\$157	.75
												74\$158	.30
	7	889 Claireme	ont Mesa	Blvd. • San	Diego	, California	92111	U.S.A.				74S194 74S257 (8)	1.05
				NO MINI	MUM							, 8131	2.75
		COMM	IERCIAL	AND MANUFACT		ACCOUNTS IN	IVITED						
		L.UIVIV	ILDILIAL A	SOLD WAINUFACT	TOTIVE	MI CIVILLY IN							

COMMERCIAL AND MANUFACTURING ACCOUNTS INVITED

ALL PRICES IN U.S. DOLLARS. PLEASE ADD POSTAGE TO COVER METHOD OF SHIPPING.

ORDERS OVER \$100 (U.S.) WILL BE SHIPPED AIR NO CHARGE.

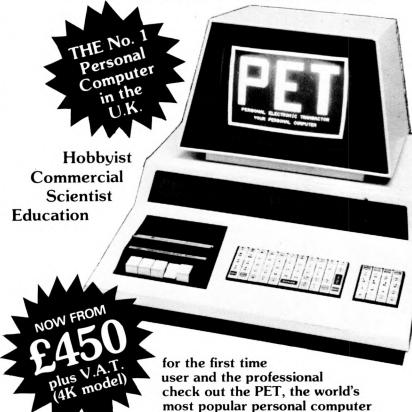
PAYMENT SUBMITTED WITH ORDER SHOULD BE IN U.S. DOLLARS. ALL IC'S PRIME/GUARANTEED ALL ORDERS SHIPPED SAME DAY RECEIVED.

CREDIT CARDS ACCEPTED:

Phone (714) 278-4394 BarclayCard / Access / American Express / BankAmericard / Visa / MasterCharge

Total Order \$35-\$99 10% \$100-\$300 15% \$301-\$1000 20%





- ***** AVAILABLE in either 4K, 8K, 16K* or 32K* RAM. (*with large typewriter style keyboards.)
- *** CAPABLE** just like a traditional computer.
- * UNDERSTANDABLE fast, comprehensive and powerful -BASIC is one of the easiest computer languages to learn, understand and use. Machine language accessibility for the professionals.
- * PERSONAL easily portable and operated just "plug in" and go. Unique graphics make fascinating displays.
- * EXPANDABLE built in IEEE-488 output, 8K RAM expandable to 32K, parallel user port 2nd. Cassette interface.
- SERVICEABLE easily serviced only 3p.c. boards all readily accessible.

Commodore PRINTERS and DUAL DRIVE FLOPPY DISCS now available.

Contact your local dealer for a demonstration, also for memory expansion and peripheral details, also list of readily available

AUTHORISED COMMODORE PET DEALERS

Birmingham Taylor Wilson Systems Ltd Knowle (05645) 6192

Bolton

B & B Consultants

Bristol

Sumlock Tabdown Ltd 0272-26685

Cardiff

Sigma Systems Ltd. 0222-21515

Derby

Davidson-Richards (Int) Ltd 0332-366803

Durham Dyson Instruments 0385-66937

Grimsby

Allen Com 0472-40568

Guildford PPM

0483-37337

Hemei Hempstead Data Efficiency Ltd

0442-57137

Hove

Amplicoa Micro Systems 0273-720716

Holdene Limited

0532-459459

Liverpool

051-227-3301

Liverpool Rockliffe Brothers Ltd 051 521 5830

London NW4

Da Vinci Computers Ltd 01 202 9630

London W.C.2

TLC World Trading Ltd 01-839-3893

London EC1 Sumlock Bondain Ltd

01-253-2447

Manchest Cytek (UK) Ltd

061-832-7604

Sumlock Electronic Svcs. 061-228-3507

Morley (W. Yorks) Yorkshire Electronic Svcs

0532-522181

Northern Ireland Medical & Scientific

08462-77533

Nottingham

Betos (Systems) Ltd 0602-48108

Reading

C.S.E. (Computers)

Southampton

Symtec Systems Ltd 0703-37731

Business Electronics

Swansea

Radio Supplies (Swansea) 0792-24140

Thame, Oxon

Memec Systems Ltd 084-421-3149

Woking

Petalect Ltd

048-62-69032

Yeovil

Computerbits Ltd 0935-26522

In case of difficulty call COMMODORE SYSTEMS DIVISION 360 Euston Road, London. Tel. 01-388-5702

Mugs Away



Sheridan Williams

A Computer Darts Trainer

Computers can be used for training in many fields. In teaching they can be used in programmed learning, and fill many roles as teaching aids. In aviation they can be used for flight simulation and pilot training. I wondered whether it was possible to develop a program to help with a sport such as darts. I felt that the computer's main role in this field would be to provide an opponent of known, but adjustable, standard. By constantly playing at a fixed standard it would be possible to gauge whether one's standard was improving, simply by counting the games that you won in a series.

Five hundred pounds down the throat

I myself am a keen darts player, but find that to keep in practice, I need to visit the 'local' every night. This can turn out to be rather expensive; an estimate of the cost is, 5 pints a night, 6 nights a week, total £500 per year.

Seriously though, there are many times when you either have no opponent, or the opponent you have is of a completely different standard to you. If you have a portable computer then there is no reason why you should not take it to the 'local' with you. The computer will provide an opponent of any level of skill, and by altering the computer's standard it can keep pace with you as you improve.

In the following program I have attempted to provide a very sophisticated and realistic simulation of a genuine darts game. For this reason the program is rather complicated, and does not select a random number between 1 and 20 and make that its score; instead it simulates a real game, deciding on the best place to aim; and throws a dart at that point. Throws are made on a statistical basis, and impact with the board is calculated in cartesian coordinates which are later converted to polar form for

ease of interpretation.

As an example of its play, if it aimed for treble 'top' it could easily fall into a 1, 5, treble 1, or treble 5; or if the standard is really low then it could miss the board altogether. Try the game on standard 40 and watch 'bed and breakfast' come up occasionally. The computer will provide a genuine opponent at any standard, and with any start 101, 301, 1001, etc. It plays both 'bust' and 'no bust' rules and allows double starts if required.

Flexible Standards

I will give a rough indication of the standards of the computer's play; you will note that the range of standards is very wide and that when you find standard 60 too easy and 61 too difficult you can use a standard of 60.5.

Standard of play	Type of player
1	Rubbish
40	Average
60	Local team
70	County team
85	Champion
100	Virtually perfect

It is possible to watch your standard improve over the weeks. I have had many hours improving my play, and have managed to improve by 6 points in 2 weeks.

The program has been written and developed on a Research Machines 380Z, but I have kept to standard BASIC to enable the program to run on any system. As it stands the program is fairly long but can be shortened using the hints given at the end of this article. I have had to use trig functions I'm afraid, but only the standard ones. The output is designed for a small sized screen of 40 character width, and hopefully should need no modification in that department. To summarise: the program was written to be as portable as possible. a point which should always be taken into account. I have taken no account

of speed as the response time is rapid enough, instead I have tried to keep the size of the program to a minimum.

The algorithm

I will outline the algorithm used for the program, for those who might just be interested. The board is represented using polar coordinates. The origin is the centre (bulls-eye) and the zero degree line is vertically upwards through the centre of the 20 section. The radii are all measured in millimetres, and need not be exact as long as the ratios are in proportion. The measurements taken from my board at home are: distance to end of inner bull 7mm, to end of outer bull 16mm, treble ring from 95-105mm, double ring from 157-167mm. If these figures need altering then you will find them on lines 1140, 1180, 1220, 1240, 1280, 1300; however, these figures are not critical and should be left as they are. As you can see the board is a standard board with both treble and double rings. It is because most of the game will be centred around the 20 that I have chosen the above coordinate system, namely, zero degrees is vertically upwards. It should be noted that whatever the aim point is, the board is rotated so as to make that aim point vertical; this is only valid if the errors in both directions are the same. It is assumed that every throw has an error that can be resolved in two directions, horizontal and vertical; and although strictly speaking not true, the two errors are very nearly the same. If you don't believe me then try a small series of tests on yourself. If there are any differences they will be minute.

The program needs first to decide upon an aim point, this is done in the sub-routine 1580 and returns with the number to be aimed at and whether a double, treble or single is required. The program then makes a throw by calculating separate vertical and horizontal error components in

cartesian coordinates, using a Normal distribution.

A brief note should be made here about lines 670 and 680. The BASIC RND function generates a random number between 0 and 1 but it is a rectangular distribution; we want a 'Normal' distribution. This can be achieved by using the function R = M + S*TAN(2.498*RND(1)-1.249) where M and S are the required mean and standard deviation of the normal distribution. This function is only an approximation to the normal distribution and has a maximum error of 10% which is good enough for our purposes; the distribution is also limited to ±3sd. From this point of impact a score is obtained, by converting the cartesian coordinates into polar form. This gives a distance from the board's centre and also an angle, which enable the program to calculate the score

The target

I have not mentioned how the program calculates what to aim for. A decision is made whether a double is required, this is fairly straightforward; either a double start is required or the score is even and below 40. The aim point is usually for treble 20

except when this would "bust" the player, or leave him with a low odd score. The program tries to home in on double 16, 8, 4, 2, 1 as would a professional player.

I am afraid that the program cannot check on the validity of your score, other than it being over 180.

You may select any starting option from the following list:

1) No bust, or otherwise. 2) Any starting score. 3) Double start or otherwise

The program was not written with speed in mind as there is no appreciable delay between throws anyway. It has been written as concisely as is prudent, without making it unintelligable. If it is still too long to fit into your machine, then delete all or some of the following:—

Delete all REMark statements.

Replace the word PRINT by its equivalent symbol. (eg a "?" on the PET and 38OZ).

Delete lines 160,200,210,270,280, 280,320,330,380-400,430-450,490-540

If at all possible combine statements 790,800 and 860,870,880 and 830, 840

Finally, if you have any problems getting the program to run properly

please contact me and not PCW. Oh, and do not site your computer too close to the dart board — a ricochet could be costly.

COMPETITION — INCREASE IN PRIZE MONEY!

Write a program in BASIC that will solve an "ALPHAMETIC". An alphametic is an alphabetic sum. For example CROSS+ROADS=DANGER or HORSE+OFTHE+YEAR=HARVEY. Each letter must be replaced by a single digit 0-9, and no digits are repeated. Entries will be judged by timing and the neatness of the output. Programs will be run on a Research Machines 380Z which has very fast function evaluation. (see John Coll's benchmark tests in the November issue). I will accept specialised programs that solve one particular alphametic provided I receive no general ones. Entries close two months after publication of this article; and the prizes will be £15 to the best entry, and £10 to the runnerup. Enclose a SAE, and state if you require the programs return, enclose a sample output if possible. Entries to me at 114 Beech Road, St. Albans, Herts. AL3 5AU.

DARTS TRAINER

```
490 IF Y>180 THEN 530
500 IF Y<0 THEN 530
510 IF Y<>INT(Y) THEN 530
520 GOTO 550
530 PRINT"SILLY"
540 GOTO 460
 550 IF T2=Y THEN 610
560 IF T2-Y>1 THEN 550
570 Y=0
580 T2=T2-Y
 590 PRINT TAB(6); T2;
600 IF T2>0 THEN 640
610 PRINT
 620 PRINT"YOU WIN . . DAMN; STANDARD WAS"; SI
 630 GOTO 230
 640 5=0
640 S=2

652 FOR X0=1 TO 3

660 GOSUB 1580

670 X9=D1*TAN(2.498*RND(1)-1.249)

680 Y9=Y(D9)+D1*TAN(2.498*FND(1)-1.249)

690 L1=SQR(X9*X9+Y9)*Y9)
 700 IF X9<>0 THEN 730
 710 L2=0
720 GOTO 750
 730 L3=57.21*ATN(Y9/X9)
 740 L2=90*SGN(L3)-L3
750 GOSUB 1030
 760 GOSUB 1420
760 GOSUE 1420
772 S=S+T4
780 IF T1-S<>0 THEN810
790 IF DS=4 THEN 1000
800 IF DS=1 THEN 1000
810 IF T1-S<2 THEN 960
820 IF S1>40 THEN 930
830 IF BS="YES" THEN 930
840 IF T4/2=INT(T4/2) THEN 930
850 T9=(T1-S)/2
860 IF T9<>INT(T9) THEN 930
850 T9=(T1-S)/2

860 IF T9<>INT(T9) THEN 930

870 IF T9>20 THEN 930

880 IF X0=3 THEN 930

890 FOR X7=1 TO 3-X0

900 ?" MISS";

910 NEXT X7
920 GOTO 940
930 NEXT X0
950 GOTO 980
960 IF B5="NO" THEN 980
970 T1=T1-S+T4
980 PRINT TAB(35);T1
990 GOTO 480
 1000 PRINT
 1010 PRINT"TEE-HEE...MY GAME AT STANDARD"; SI
 1020 GOTO 230
 1030 REM TO RETURN SCORE AND WHETHER D. B. OB. T
```

```
1040 IF D9=1 THEN 1910
1050 FOR X=6 TO 25
1060 IF A(X)=V THEN 1080
1070 NEXT X
                                                                                                           1580 REM TO SET V AND D9
                                                                                                           1590 D9=3
1600 T4=T1-S
1610 IF T4>180 THEN 1840
                                                                                                           1610 IF T4-180 THEN 1840
1620 R6-T4/2
1630 IF T4<=40 THEN 1690
1640 IF T4=50 THEN 1860
1650 IF T4<=52 THEN 1700
1660 IF R6=INT(R6) THEN 1840
1080 D8=5
1090 FOR JI=9 TO 99 STEP 18
1100 IF ABS(L2)<JI THEN 1130
1110 X=X+SGN(L2)
1120 NEXT J1
                                                                                                           1670 V= 19
1130 T4=A(X)
                                                                                                           1670 V=19
1680 GOTO 1880
1690 IF R6=INT(P6) THEN 1810
1780 FOR X6=6 TO 1 STEP -1
1710 R6=INT(2+X6+0-1)
1720 IF T4>R6 THEN 1750
1730 NEXT X6
 1140 IF L1>7 THEN 1186
1150 D8=1
1160 T4=50
1170 RETURN
1180 IF L1>16 THEN 1220
1190 D8=2
                                                                                                           1750 V=T4-R6
1760 D9=5
1200 T4=25
1210 GOTO 1380
1220 IF L1>95 THEN 1240
1230 GOTO 1380
1240 IF L1>105 THEN 1280
                                                                                                           1770 IF DS="NO" THEN 1800
1780 V=1
                                                                                                           1790 D9=4
                                                                                                           1800 RETURN
1810 V=R6
1250 D8=3
1250 D8=3
1260 T4=3*T4
1270 GOTO 1380
1280 IF L1>157 THEN 1300
1290 GOTO 1380
1300 IF L1>167 THEN 1350
                                                                                                           1820 D9=4
                                                                                                           1830 GOTO 1880
1840 V=20
                                                                                                           1850 GOTO 1880
1310 D8=4
1320 T4=T4*2
1330 D5="NO"
                                                                                                            1870 RETURN
                                                                                                           1880 IF Ds="NO" THEN 1900
1890 D9=4
1900 RETUPN
1340 RETURN
1350 T4=0
1360 D8=6
1370 RETURN
                                                                                                            1910 REM BULL FINISH
1920 L9=-.362+.031*S1-.000724*S1*2+.00000541*S1*3
1930 IF RND(1)<L9 THEN 2010
1380 IF DS="NO" THEN 1410
1390 T4=0
                                                                                                            1940 D8=5
                                                                                                            1950 IF RND(1)<L9 THEN 1980
1960 T4=INT(20*RND(1)+1)
1400 DB=6
1400 D8-6
1410 RETURN
1420 REM TO PRINT SCORE
1430 PRINT TAB(8*X0+6);
1440 ON D8 GOTO 1540,1520,1500,1480,1460,1560
1460 PRINT T4;
                                                                                                            1976 GOTO 1416
                                                                                                            1980 D8=2
1990 T4=25
                                                                                                            2000 GOTO 1410
1470 RETURN
                                                                                                            2010 D8=1
2020 T4=50
2030 D5="NO"
1480 PRINT"D";A(X);
1490 RETURN
1500 PRINT"T";A(X);
                                                                                                            2040 GOTO 1410
2050 REM TO PRINT HEADINGS
2060 PRINT
1510 BETHEN
 1520 PRINT"OUT B";
                                                                                                            1530 RETURN
1540 PRINT"BULL";
1550 RETURN
1560 PRINT"MISS";
                                                                                                            2100 RETURN
2110 END
1570 RETURN
```

Expand your Pet to its full capability with these professional peripherals

Dual floppy disk unit

A COMMERCIAL GRADE DISK SYSTEM FOR THE PET

- Up to 800K Bytes on Line Mass Storage
- High Speed D.O.S. in ROM
 Effectively doubles PET operating system commande
- Complete documentation allows use of full
- Handles up to four disk drives
- Includes Commercial Printer Support
 Adds 16 commands to PET basic
- Automatic self reorganisation of free space on disk after each save or erase command
- Free space is never fragmented

PRICE £840-00 + VAT

Expandem memory expansion board

General purpose expansion system for PET and other 6502 Computer Systems (e.g. KIM, SIM,

- 24K to 32K Low Dissipation RAM
 Mounting slots for 4 option cards
 All necessary cables and brackets
- Disk Controller
 Parallel I/O
- Sockets for Eprom
 Flexible Serial I/O
- S100 I/O Driver

24K Board £320.00 + VAT

Plessey Petite add-on memory From Europe's largest memory board supplier

Stand-alone, plug-in memory expansion. Available in 8K, 16K, 24K, and 32K versions. Complete in case with built-in P.S.U.

24K £449-00 + VAT



PET 2001 - 4 4K Bytes of Memory $\mathbf{£460\cdot00} \ + \ \text{VAT}$ PET 2001-8 8K Bytes of Memory £550:00 + VAT

£55.00 + VAT PET 2ND Cassette Unit PET Sound Box Plugs direct into 2nd Cassette

Port complete with Demo Software £12.98 + VAT

PET Dust Covers To protect your PET-(Four Colours) Rust, Blue, Beige, Green

£8.33 + VAT PET TV Interface Plugs direct into user port Superh Specification £45·29 + VAT Superb Specification

Software

Estate Agency: Very cheap, very effective method of showing properties to customers. Automatic deletion. Printed copies for prospective purchasers (Now available on disk). £25 00

Mail List: Printout all your mailshots, names and addresses; printout on self-adhesive labels; disk only, £15.

Payroll: Complete suite, abundant storage on disk. End-of-year summary; coin analysis; two payslips; excellent value; disk only, £50.

We supply all Commodore, Petsoft and Compusette programs. We should be glad to quote for dedicated software applications.

R.H. Mastermind: Surely the best Mastermind ever. 3 Games levels. £5.00 £5.00

R.H. Shape Matching: Match up two different shapes to score. You against the other guy. You will have to be sharp for this one.

Access and Barclaycard accepted for Telephone and Postal Orders.

All prices include post and packing (insured post extra).

We should be glad to discuss your problems or requirements relating to technical matters, software, etc—in-house software experts available.

Dealer enquiries invited for all our stock items.

U.K.-wide service by our specialist technical staff. Maintenance contracts available after our one-year guarantee at 7½% of capital purchase

All new equipment sold by us carries a 12 months' guarantee

Computers for Business & Home

22 Newland Street **Kettering Northants** Telephone (0536) 83922/ 520910

STATPACK

Colin Chatfield

This seventh article in the series produces a graphical representation of a set of figures as a bar chart. Either the figures of an individual column or all columns can be shown. The program is versatile in its ability to be displayed on terminals with varying character widths.

The usual opening statements from line 5 to 1160 are used with sub-routines at lines 9000 to 9690 to get the stored data from the disc. As a reminder to new readers this series is written in MSI Basic and was designed to be used with a MSI Disk and output to some form of hard copy although this is not necessary. The first question (line 20) requests the 'output port number'; using the SS50 line system the output port can be controlled by software in the statement PRINT (OR?) # (X), where X is the output part to be used. We use the variable Z9 for this purpose and in our case set it to port # 1, the control port for the VDU or printer or to port # 3 so that the questions come up on the VDU and the results are printed on hard copy.

This module has some additional sub-routines which are used to display the chart. Lines 9210 - 9260 produce the head and foot scales, the width of which is set by the question at line 4010. A zero is printed 5 spaces from the left edge followed by 4 dashes. Due to S being increased by 10, and a loop having been entered, the next number to the printed is 10. The scale then proceeds until the set width is reached. R has been found unnecessary in production and can be deleted in lines 9220, 9230 and 9250. When numbers with 3 digits, i.e. 100,110 etc., are printed it is necessary to back space oneplace otherwise the seals would spread too much. This is achieved at line 9240 with the statement PRINT or? # (Z9), CHRS (8);. The CHRS (8) is the ASCII number for 'BACKSPACE'. This is also used at line 1050 to place the full stop '.' immediately after a number rather than a space later.

The module is centered on lines 4000 to 4590. Line 4015 checks to see that a multiple of 10 for the scales has been entered and then a request is given asking for the column number; or if the total of all columns are to be displayed enter 999. Line 4030 sets the printout symbol for the lines of the chart and can be varied as required.

4140 and 4145 center the heading according to the width of the display. The marker heading is printed by line 4150. For a single column the FOR/NEXT loop in lines 4100-4177 finds the highest number in the column. At lines 4180 to 4250 the length of the line to be printed for the value of the number being considered is calculated as a proportion of the width of the display which is now equal to the highest number in the column. The item number is printed and if a very low value a decision is made to print one or two '*'s. Line 4240 prints out a stream of '*'s for higher numbers and in all cases the actual value is then printed at the end of the line. This procedure continues until the end of the column reached.

If all columns are being considered line 4500 to 4590 do the same job though adding up the total of the columns and putting the result in to D(I). If there are more than nine columns in the data an array could have been set up at line 4090 which should read IF B > 9 THEN Dim D (B). As it is now it will work quite well but an earlier amendment had not been altered in the listing. (An array is unnecessary for less than 10 items in MSI BASIC).

The foot markers are now printed, line 4270, and the scale is printed at line 4280. Five blank lines are output and the program then asks if more processing is required.

The next article is a spare module for those wishing to set up their own part of the package for special statistics.

```
0005 REM STAT7 - BAR CHART PROGRAM
0020 IMPUT " EMTER PORT N ".79
0080 LIME= 132; GOSUB9300
0100 ? TAB122); "BAR CHART PROGRAM"
1000 REM ARRAY SIZE AND CHECKS
1010 BOSUB 9400
1050 ? "YOUR ARRAY SIZE AND CHECKS
1110 IMPUT " PRESS RETURN UHEN READY", A$
1120 GOSUB 4000
1125 BOSUB 9300
1126 BOSUB 9400
1127 BOSUB 9400
1128 BOSUB 9400
1129 BOSUB 4000
1129 BOSUB 4000
1120 FAB="W"THENTAB(20); "STATPACK ENB": END
1130 IF A$="W"THENTAB(20); "STATPACK ENB": END
1131 IF A$ C, "T'THEN1125
1140 IMPUT " EMTER "YF FOR BAR CHART", A$
1150 IF A$="W"THENTAB(20); "STATPACK ENB": END
1
```

```
4500 REM TOTALS OF COLUMNS
4510 FOR 1=1708:A3=INT((B(1))*A9)/A5:?N(Z9);I;
4520 IF A3<ITMEN4550
4530 IF A3=ZTMEN4550
4540 IF A3=ZTMEN4550
4540 IF A3>ZTMEN4570
4550 ? N(Z9),TAB(5);A$;:GOT04590
4540 ? N(Z9),TAB(5);A$;A$;:GOT04590
4540 ? N(Z9),TAB(5);A$;A$;:GOT04590
4580 MEXT K
4570 ? N(Z9),TAB(5);A$;A$;:GOT04570
4580 MEXT K
4570 ? N(Z9),TAB(5);A$;A$;:GOT04570
9100 REM SUBPROGRAMS
9100 FOR L=1T0(A9*5); PM(Z9),"-";: MEXTL: ?M(Z9): RETURM
9210 REM SUBROUTIME TO PRINT SCALE HEADING
9220 R=5: S=0: TM(Z9)," 0";
9230 ? N(Z9),TAB(R);"---";
9240 S=5+10: IFS)=100 THEN?N(Z9),CHR$(8);
9250 IF S=A9TMEN*2(Z9): RETURM
9270 GOT0 9230
9200 FOR I=1T05:PM(Z9):MEXTI:RETURM
9300 FOR PM(Z9):MEXTI:RETURM
9400 DPCM M(Z9):NEXTI:RETURM
9400 DPCM M(Z9):STATFL2 FOR INPUT: FIELDM10,F=6
9410 OPCM M(Z9):STATFL2 FOR INPUT: FIELDM20,A=6,B=6
9420 SET M10=1: SETM20=1: GRETM20: DINC(A,B)
9480 7 *(Z9):RETURM
9480 7 *(Z9):RETURM
9480 7 *(Z9):RETURM
9481 INPUT "ENTER "Y FOR VISUAL OF DATA",A$:IFA$<\"Y"THEN9690
9485 7 *FOR=1T0A+FORJ=1T0B+CC(I,J);*MEXTI:?
                                                                                                                                                                                                                                                                                                        *** BAR CHART ***
                                                                                                                                                                                                                                                                                                                COLUMN # 6
                                                                                                                                                                                                                                                                      SCALE = 4 :40
                                                                                                                                                                                                                                                                            ENTER 'Y' FOR MORE, 'N' FOR NONE ? Y
ENTER 'Y' FOR BAR CHART? Y
BAR CHART
                                                                                                                                                                                                                                                            ENTER SCALE IN MULTIPLES OF 10 ? 60 ENTER COLUMN BAR CHART REQUIRED FOR - 999 FOR ALL.? 6
                                                                                                                                                                                                                                                                                                                                    *** BAR CHART ***
COLUMN # 6
   THE GHOST
                                                                                                                                                                                                                                                                         0----10 ----50 ----60
                                                                                                                                                                                                                                                                         CHAINSTAT7
ENTER PORT # ? 1
BAR CHART PROGRAM
ENTER 'Y' FOR VISUAL OF DATA? Y
                                                                                                                                                                                                                                                                        0----50----60
   YOUR ARRAY IS 6 X 19. 114 ITEMS.
PRESS RETURN WHEN READY?
BAR CHART
                                                                                                                                                                                                                                                                            ENTER 'Y' FOR MORE, 'N' FOR NONE ? N
STATPACK END
    ENTER SCALE IN MULTIPLES OF 10 ? 40 ENTER COLUMN BAR CHART REQUIRED FOR - 999 FOR ALL.? 6
                                                                                                                                                                                                                                                               THE GHOST
```

SDS-100

£3,700

SDS-100 HIGHLIGHTS

32K Bytes of RAM (Expandable to 64K)
 1 Megabyte Disk Storage On Line (IBM 3740 Compatible)

Up to 8K PROM

OPTIONAL FEATURES

12 in. Video Display (24 lines of 80 characters)
280 Central Processing Unit
Full Upper and Lower Case Keyboard
Numeric Key Pad and Cursor Controls
Parallel Input and Output Ports for parallel I/O requirements

characters)

Key Lock On/Off Switch
Video Display features Blinking, Reverse, Underline and combinations
RS-232 Serial Interface for on-line applications and serial printers
Compatible with C-Basic, Disk Fortran, Cobol and CP/M DOS
compatible software. (CP/M is a registered trademark of Digital
Research of Pacific Grove, California)

Line lengths to 132 columns
 Instantaneous print rate to 165 characters per

Full CRT screen size multiline buffer (2,048

Sustained throughput to 80 characters per

Print densities of 8·3, 10, 12 and 16·5 characters per inch Options program selectable by control codes

Special set of graphic symbols Graphics dot plotting mode Form feed control

Eight switch selectable form sizes

Automatic page boundary skip
 Remote printer selection/deselection
 Automatic line feed on carriage return

STANDARD FEATURES

- Mircoprocessor controller Serial RS-232C interface
- Parallel TTL level interface
- Full upper and lower case ASCII character
- set (96 characters)
 Full 8½ in. wide paper
 Line length of 80 columns at 10 characters per
- Impact printing
- × 7 dot matrix
- Ordinary paper—roll, fanfold, or sheet Serial baud rate to 1,200 bits per second Multiple line buffer of 256 characters
- Built-in self test mode
- Instantaneous print rate to 100 characters per
- Sustained throughput to 50 characters per
- Multiple copies without adjustment
- Re-inking ribbon mechanism
 Expected ribbon life of 10 million characters
- Front panel operator controls Attractive table top console


IF BOTH UNITS PURCHASED TOGETHER

£4,149 (125)£4,350 (225)

AIRAMGO LTD

9 LONGFORD AVENUE **KILLWINNING** AYRSHIRE KA13 6EX

TEL: 57755 (4 lines) **TELEX: 779808**



£499 (125) £695 (225)

3D Noughts & Crosses

Steve Thomas

I read with interest Bill Davy's article on three dimensional noughts and crosses (December '78, PCW). About two years ago I acquired a program rather similar in design to Mr. Davy's, and ever since I have been devising methods of improving the way in which the program played. Extensive play-testing revealed four major flaws in the algorithm used by the original program.

 The computer always made the same opening moves. This meant that once a winning sequence of moves had been found, it could be repeated. The best such strategy beat the computer in six moves. The solution is simply to introduce a random number to differentiate between moves of otherwise equal value.

2) The computer played with no overall strategy; it simply went all out to form lines of three and four. When it inevitably ran out of forcing moves, it was usually in a poor position, and quickly lost. It was observed that good human players rarely formed a line of three without having a larger plan in mind. Playing about with the 'priorities' — the values in Mr. Davy's Table 2 — to reduce the program's aggressiveness simply meant that the program played too defensively. No balance could be found. A solution was to vary the priorities as the game progressed, producing strategic play early on, then tactical play, and, should the game reach the closing stages, all out defence.

 The program ignored concentrations of noughts and crosses on

LOOK IN

This space costs only £20

Finding the RIGHT medium for advertising is difficult. To help you in your search, we have come up with the following categories of excellence:

1. Personal Computer World

2

This space is seen by the best readership in Britain — people who buy intelligently. For just £4 a column cm. it will work for you. Just phone your ad to 01-229 5589.

(The above space is $5cm \times 1 col.$)

THE JOURNAL OF THE MICROCOMPUTER INVESTORS ASSOCIATION

MICROCOMPUTER INVESTOR

INVESTORS WHO USE MICROCOMPUTERS

FOR AN INFORMATION PACKET, SEND +1.00 TO: MCIA, 902 ANDERSON DR., FREDERICKSBURG, VA 22401 BACK ISSUES ARE NOW AVAILABLE ANNOUNCING THE NEW

µHEX EPROM PROGRAMMER

PUSH BUTTON SWITCHING FOR 2704, 2708 and 2716

Needs only standard CPU power supplies. Has on-board stabilised 26v inverter.

PERFECT FOR Nascom, Micros, etc. or any PIO equipped CPU.

Tested and approved by NASCOM



Includes Z80, 8080, and 6800 control programs.

Features zero force Eprom socket.



ONLY £65 inc. VAT & post. Early orders ex stock s.a.e. for details

MICRO HEX COMPUTERS 2 Studley Rise, Trowbridge, Wilts.

MICRO BUSINESS

Wanted: Business Partner for investment in potential Micro Retail & Training Project in London. Interest in TTY, BASIC, BUSINESS APPLICATIONS and Accountancy helpful. Reply to Box 30 c/o PCW.

TRS-80 16K level II complete system available (CPU, keyboard, video, cassette, manuals, numeric keyboard) still in original packing: £625 Box 8

MICROCOMPUTER HIRE

PET, APPLE II, NASCOM, MOTOROLA 6800 & Others PROMGLOW LTD.,

Telephone: 01-368 9002 between 5,30 p.m. & 9,30 p.m.

LOGSIGN can supply and/or build all microcomputer kits to individual requirements. Quick service. Low prices. Imports arranged. Trade enquiries welcomed. SAE for details to P.O. Box 33 Truro Cornwall TR3 6BZ.

MicroERG MICRO-PROCESSOR EDUCATIONAL RESEARCH GROUP

offers advice to actual or potential small-computer users in education or small businesses. Courses run for your needs (introductory; applications; programming etc.).

BASIC programmes written:

packages designed. CO-ORDINATOR; **Brian Whalley**, Worcester College of Higher Education, Henwich Grove,

WORCESTER
Telephone 0905-422131 ext. 53

the 18 planes. It is obviously undesirable to allow the opponent to concentrate his forces, and desirable for the computer to do it. The problem is solved by counting the number of noughts and crosses on each plane and adding another priority to the cells on the plane according to another table. A further refinement is to increase this priority if the cell is on a diagonal of the plane, as winning strategies depend on control of the diagonals. It is also convenient to treat the cells on the body diagonals (the eight corner and eight centre cells) as a nineteenth plane.

4) The program ignored the 'fork' move, i.e. forming two or more lines of three simultaneously, both in attack and defence. This can be cured by counting the number of lines of three formed by playing on each possible cell, and adding yet another priority if two or more lines of three are formed.

Time is the drawback

These improvements can be (and indeed were) implemented by extending the original program. The drawback was of course that the run time

of the program was roughly doubled, and optimising the program for increased speed produced an unaesthetic mess. A rethink was clearly necessary, and a straight inversion of the representation of the lines produced a rather compact program which runs at about double the speed of the souped-up original. It requires rather more array space, but will run (just) on a Research Machines 38OZ with 16K of memory, using the 9K BASIC, if the remarks are removed.

Array M holds the numbers of each of the lines passing through each cell. Those cells which only have four lines passing through them are padded with 'null' line numbers - 76 in this case. The ordering of the line numbers is such that the plane number can be obtained by dividing the line number by four (discarding the remainder), and the third row of the array holds those lines which are diagonals on the planes they represent, for those cells which are not on body diagonals. Array W holds the main priorities. Each row holds the priorities for: 1—empty, 2—0, 3—00. 4—000, 5—X, 6—XX, 7—XXX, 8 anything else, and the row used changes every four moves. Array P holds the priorities for the planes. To keep things simple, the array is kept to 8x8 and more 0's and X's are ignored. Array G holds the state of each cell, array N the number of 0's and X's on each line, and E the number of 0's and X's on each plane.

The section of code which works out the computer's best move has been written in a form which is reasonably transportable. The routine to display the position makes use of the graphics available within this BASIC and must obviously be rewritten for other BASICs.

Priorities

The priorities in this program are probably far from optimal. However, beating the program consistently is not particularly easy. Like Mr. Davy, I leave it as an exercise to find a better set of priorities. Readers attempting his second question, that of writing a program to play in four dimensions, should be aware that the board must be 5x5x5x5, because any less leads to triviality and any more leads to consistent draws. I suspect, however, that 5x5x5x5 would need some additional rules about the centre cell, as the first player to put his mark there would have a rather easy time of things. This leaves 6x6x6x6x6, but display is something of a problem here.

PCW Steve Thomas works in the Software department of Research Machines Ltd.
PCW

LOOK IN

AT LAST: NASCOM DIS-ASSEMBLER!

In 2 x 2708 Eproms

£22.50

or on Cassette

+ pp 50p £ 4.50

+ pp 50p

• As written by Dave Parkinson in PCW

Full documentation

 Runs under NASBUG, B-BUG, executed as a simple command!

 EPROM version uses addresses F000-F7FF (next to Tiny Basic)

 CASSETTE version relocateable
 Decodes all Z-80 opcodes from any program in memory

 Gives easy to follow pseudoassembler listing.

DJ SOFTWARE 16 Cuckfield Avenue, Ipswich, Suffolk.

Prop: D. Johnson, B.Sc., M.Sc.

NEWBURY LABS VDU RS232C MANY FEATURES £225

Box 2

Commodore PET 2001 21K with cassette. Few months old. Hardly used. Some programmes. Offers: telephone (0602) 860428.

380Z SOFTWARE

BASIC programs guaranteed for 6 months, Using BASG, BASGF, BASGP, BASGC Cassette, listing or paper tape (no parity) supplied.

16K programs

£8 STARTREK destroy the Klingons in your allotted time.

£5 PONTOON allows doubling, splitting of pairs, five card tricks.

£5 POKER bluffs very well. £4 ROULETTE allows any number

£5 MASTERMIND 1 you guess the computer's code. Variable 1-30 columns

E4 MASTERMIND 2 guess the computer's code before it guesses yours. Restricted to 5 columns only with no repeated digits.

£4 KING rule a country for 8 years managing the economy.

£3 DARTS Darts training program. Computer is a dummy opponent. You will still need a dartboard. As published in PCW.

£3 MOON land the LEM on the Moon

£3 POLY. FIT fits a polynomial of any degree to a set of points.

£3 SIMULT. EQN. solves any set of linearly independent equations.

USING THE 380Z's GRAPHICS £8 ROBOT CHASE On a par with Startrek as an addictive game. Requires skill. Gives a rating depend-

ing on your ability. £4 HANGMAN Yes, boring old hangman with over 200 words, expand-

able.

£6 PLOT will plot any function in polar, parametric or cartesian form. Superb mathematical tool. Fascinating to watch.

£3 PATTERNS Suite of demonstration programs. Many good ideas.

IF YOU HAVE 32K STORE then try

£10 SUPER STARTREK with black-holes, computer assisted warping.

FOR THOSE WITH 32K AND THE REAL-TIME CLOCK BOARD THERE ARE:-

£8 ROBOTS As for ROBOT CHASE but with an extra real-time option.
£6 MOON LANDER Land on any planetary body in real-time.

Both of the above programs need BASIC, which is an interpreter based on BASGF but also allowing BASIC to access the clock, and having a keyboard scanning function similar to PET's GET command. BASGC is supplied free when purchasing both of the above programs, and is £4 purchase individually.

DISCOUNT 10% on two or more

items
20% on five or more items
30% on ten or more

items
All items are post free.
Also, written in machine code —

MOI Mini Pilot £6

F DONOVAN 114, Beech Road, St. Albans, Hertfordshire AL3 5AU

3D Noughts and Crosses.

10 GRAPH 0 : REM RESTORE THE SCROLLER 20 RESTORE 30 CLEAR 100 : REM RESERVE STRING SPACE 40 ?CHR\$(12) : REM CLEAR THE SCREEN 50 RANDOMIZE 60 ?TAB(13);"N O U G H T S"
70 ?TAB(13);"-----90 ?TAB(17);"A N D" 100 ?TAB(17);"----120 ?TAB(13);"C R O S S E S" 130 ?TAB(13);"----" 140 ?:?:?;?;?:? 150 DIM M(63,6),N(75),E(18),D(63),W(63) 160 DIM P(63),H(7),C(10),G(63),Q(15),B(13) 170 REM INITIALIZE THE DATA ARRAYS 180 FOR A = 0 TO 6 190 FOR B = 0 TO 63 READ M(B,A) : REM THE POINTERS TO THE LINES 200 210 NEXT B 220 NEXT A 230 FOR A = 0 TO 15 240 READ Q(A) : REM POINTERS INTO ARRAY W 250 NEXT A 260 FOR A = 0 TO 7 270 READ H(A) : REM FORK COUNTER 280 NEXT A 290 FOR A = 0 TO 63 300 READ W(A) : REM MAIN PRIORITIES 310 NEXT A 320 FOR A = 0 TO 10330 READ C(A) : REM FORK PRIORITIES 340 NEXT A 350 FOR A = 0 TO 63360 READ P(A) : REM PLANES PRIORITIES 370 NEXT A 380 FOR A = 0 TO 13 390 READ B(A) : REM DIAGONALS PRIORITIES 400 NEXT A 410 FOR A = 0 TO 75420 N(A)=0 : REM LINES COUNTERS 430 NEXT A 440 FOR A = 0 TO 63 G(A)=0 : REM POSITION ARRAY

470	FOR $A = 0$ TO 18
480	E(A)=0 : REM PLANES COUNTERS
	NEXT A
500	B\$ = ".XO"
510	M = 1 : REM MOVE NUMBER
520	Q = 76 : REM NUMBER OF UNBLOCKED LINES
530	GRAPH 1 : REM SET THE SCROLLER
540	FOR $F = 0$ TO 63
550	GOSUB 1180 : REM DISPLAY EMPTY BOARD
560	NEXT F
570	C = 22 : REM DISPLAY TITLE
580	FOR $D = 1$ TO 17
590	PLOT C,45,ASC(MID\$("LAST MOVE",D,1))
	C = C+2
610	NEXT D
	INPUT "Shall I go first"; A\$
630	Z = LEFT\$(A\$,1)="Y"
	IF Z THEN 850
	?"Your move number"; M+Z; "please";
	INPUT F : REM GET THE MOVE
670	F=16*F-159*INT(F/10)-6*INT(F/100)-21
680	REM CONVERT FROM EXTERNAL TO INTERNAL COORDS
	IF $F \ge 0$ AND $F \le 63$ THEN 720
	?"Illegal move"
	GOTO 650
	IF G(F) THEN?"Cell occupied":GOTO 650
	G(F)=1 :REM UPDATE THE POSITION
	GOSUB 1180 : REM ON THE SCREEN
	REM NOW UPDATE THE LINES AND PLANES COUNTERS
	FOR $B = 0$ TO $6+3*(M(F,6)=76)$:REM FOR EACH LINE
	N = N(M(F,B))
780,	E = E(M(F,B)/4)
790	IF N = 3 THEN?"OK, you win":GOTO 1300
800	IF N=INT(N/4)*4 AND N>3 THEN Q = Q-1 IF Q=0 THEN 1290 :REM TEST FOR DRAW
	N(M(F,B)) = N+1 : REM UPDATE LINE
	E(M(F,B)/4) = E-((E-INT(E/8)*8)<7) : REM AND PLANE NEXT B
	N=INT((M-1)/4)*8 : REM GET STRATEGY P = -10000 : REM VALUE OF BEST MOVE SO FAR
	FOR A = 0 TO 63 : REM FOR EACH CELL
	IF G(A) THEN 1020 : REM EMPTY?
	T = 0 :REM VALUE OF THIS CELL
	E = 0 : REM FORK COUNTER
	B = 6+3*(M(A,6)=76) : REM NUMBER OF LINES
	G = (B/3-1)*7! : REM BODY DIAGONAL?
	FOR $C = 0$ TO B
	D = Q(N(M(A,C))) : REM POINTER
,	

460 NEXT A

NOW OPEN BIRMINGHAM'S OWN **COMPUTER STORE** Pet 2001 8K Memory

£550.00

Pet 2001 18K + 32K from £675.00 Pet Printers from £675.00 Pet Floppy Disk 340K £740.00 Betsi. Pet to S100 Expanion Unit £142.00 KIM 1 Micro System £ 99.95 KIM 1 PSU Kit NASCOM 1 + B. BUG £178.00 Exidy Sorcerer 32K Z80 £850.50 Special 12" Video Monitor £ 85.00 Books, magazines, etc. ex stock. ADD VAT 8% to all order. Mail Order add £1 p.p. SAE for lists Demonstrations Daily -9a.m. - 6p.m. Try before you buy. CAMDEN ELECTRONICS 1st Floor 462 Coventry Road

BASIC PROGRAMS ON CASSETTE FOR PET, TRS-80 AND APPLE 2

Small Heath, Birmingham B10

021-773 8240

Business Accounts, Ledger, Payroll, Inventory, V.A.T. at £9.95 each. S.A.E. for price list.

R. JACQUES 16 Market Place, Hexham Northumberland NE46 1XQ Tel: 3423

Micro computer cassettes direct from the manufacturer. Incredibly low prices (from 26p). Specially designed for computer use. Your own label if required. Minimum order £15.00. Thousands sold every week.

Professional Tapes Ltd.,

Dept. 36, 329 Hunslet Road, Leeds LS10 1JN. Phone Leeds (0532) 706066.

Wanted Second Hand PETS. Others considered too.

01-979 4546 for - Richard Mortimore

PROFESSIONAL BUSINESS SYSTEMS

We can offer a complete Turnkey installation with everything including evaluation, system design, installation and training.

Our range of systems handle payroll, accounts, inventory, invoicing, financial planning plus any specialised applications you require.

Why not discuss the possibilities with us today

GRAFFCOM 01-734 8862

Sold Out — No. 5
Sold Out — No. 4
Just a few left of — Nos. 3, 6, 7, 9.
If you think No. 10 will be available in 3 months' time — don't count on it. Nos. 1, 2, and 8 are still in good supply.

MUNISHED
Think of the Future — Look Backwards!

```
1440 DATA 17,21,25,29,36,21,25,39,40,21,25,43,17,21,25,29
          T = T+W(N+D)+P(E(M(A,C)/4))*B(G+C)
          E = E+H(D) : REM CHECK FOR FORKS
960
       NEXT C
970
        IF E>10 THEN E=10 : REM MAXIMUM VALUE
990 T = T+C(E) :REM ADD FORK PRIORITY
1000 REM TEST IF THIS CELL IS ANY GOOD
1010 IF T+RND(1)>P THEN P=T+.5:F=A:T2=E
1030 G(F) = 2 : REM UPDATE CELL
1040 GOSUB 1180 : REM ON THE SCREEN
1050 REM UPDATE LINES AND PLANES
1060 FOR B = 0 TO 6+3*(M(F,6)=76)
        N = N(M(F,B))
E = E(M(F,B)/4)
1070
1080
         IF N=12 THEN ?"I win":GOTO 1300
1100
         IF N<4 AND N<>0 THEN Q=Q-1
1110
         IF Q=0 THEN 1290
         N(M(F,B)) = N+4 : REM LINES

E(M(F,B)/4) = E-8*(E<56) : REM PLANES
1120
1130
1140 NEXT B
1150 M = M+1 : REM NEXT MOVE
1160 GOTO 650
1170 REM DISPLAY THE MOVE
                                                                                                1665 REM PRIORITY ARRAY POINTERS (16)
1670 DATA 0,4,5,6,1,7,7,2,7,7,3,7,7,7
1680 REM ROWS OF TWO COUNTERS (8)
1180 C = INT(F/16)
1190 E = F-16*C
1200 D = INT(E/4)
                                                                                                1690 DATA 0,0,5,0,0,1,0,0
1210 E = E-4*D
                                                                                                1700 REM THE MAIN PRIORITIES (64)
1220 B = 36-3*C

1230 A = 20+10*D+2*E
                                                                                                1710 DATA 5,10, 1,4000, 1, 4,700,0
1720 DATA 5,10, 1,4000, 1, 5,700,0
1730 DATA 5,15, 5,4000, 5, 6,700,0
1240 PLOT A,B,ASC(MID$(B$,G(F)+1,1))
1250 PLOT 34,45,D+49
1260 PLOT 38,45,E+49
                                                                                                1740 DATA
                                                                                                                5,15,25,4000, 1,12,700,0
                                                                                                1750 DATA 25,20,40,4000, 1,15,700,0 1760 DATA 25,30,40,4000, 1,15,700,0 1770 DATA 25, 1, 1,4000,10,40,700,0
1270 PLOT 42,45,C+49
1280 RETURN
1290 ?"A draw!"
                                                                                                1780 DATA 25, 1, 1,4000,10,40,700,0
1790 REM ROWS OF TWO PRIORITIES (11)
1300 GRAPH 0
1310 INPUT "Do you want another game"; A$
1320 IF A$="Y" OR A$="YES" THEN 410
1330 IF A$="N" OR A$="NO" THEN 1360
                                                                                                1800 DATA 0,0,160,180,200,0,20,180,200,200,400
                                                                                                1810 REM PLANES PRIORITIES (64)
                                                                                                1820 DATA 0, 0, 0,5,50,100,200,300
1830 DATA 0, 0, 0,0, 2, 60, 80,100
1840 DATA 0, 0, 0,0, 0, 1, 40, 60
1850 DATA 5, 0, 0,0, 0, 0, 1, 20
1860 DATA 55, 5, 0,0,-5, 0, 0, 0
1870 DATA 60, 50,10,0, 0,-20, 0, 0
1340 ?"Answer yes or no"
1350 GOTO 1300
1360 ?"OK OK end of program":END
1370 REM NOW THE DATA
1380 REM FIRST THE LINE POINTERS (448)
1390 DATA 0,0,0,0,1,37,38,1,2,41,42,2,3,3,3,3
1400 DATA 32,4,4,35,5,5,5,5,6,6,6,6,44,7,7,47
1410 DATA 32,8,8,35,9,9,9,10,10,10,10,44,11,11,47
1420 DATA 12,12,12,12,13,37,38,13,14,41,42,14,15,15,15,15
                                                                                                1880 DATA 120,100,20,0, 0, 0,-20, 1890 DATA 150,120,25,0, 0, 0, 0, 1900 REM DIAGONAL MULTIPLIERS (14)
                                                                                                                                                   0.-20
                                                                                                                  1,
                                                                                                                        1,1.5,
                                                                                               1910 DATA
1430 DATA 16,33,34,28,16,20,24,28,16,20,24,28,16,45,46,28
                                                                                               1920 DATA 1.5,1.5,1.5,1.5,1.5,1.5,1.5
```

GODBOUT Computer Products

Altair/Imsai/Cromemco/Polymorphic Etc. S-100 Bus Computer Compatible Products.

LTT ELECTRONICS has one of the largest stocks of Godbout computer products in the U.K. Only by bulk purchasing and minimising sales overheads can we afford to sell at what amounts to trade prices.

For example:	Kit	Ass.
Econoram II, 2MH _z 8K bytes	£ 85	£ 99
Econoram IV, 4MHz 16K bytes	£175	£195
Econoram VII, 4MHz 24K bytes	£255	£275
Econoram X, 4MHz 32K bytes	£325	£359

All prices include postage and insurance (overseas add £10) — Just add 8% VAT.
Further 2½% Discount for cash with order.
Also Education/OEM discounts on application.
Send S.A.E. for details.
MAIL ORDER ONLY.

LTT ELECTRONICS 8 Waldegrave Road, London S.E.19.

LOOK IN

TRS-80 SOFTWARE

WE HAVE THE LARGEST TRS-80 PROGRAM LIBRARY IN THE COUNTRY. BUSINESS, FINANCE, SCIENTIFIC AND GAMES. LEV 1, LEV II AND DISK. NEW PROGRAMS DAILY. WE PAY GOOD PRICES FOR ORIGINAL PROGRAMS.

SOME EXAMPLES

LIBRARY 100	£37.50
STARTREK 111	£10.50
ELECTRONICS 1	£ 6.50
INVENTORY	£13.50
FINANCE 1	£ 6.50
ASTRONOMY 1	£ 6.50

MICROCOMPUTER APPLICATIONS, 11, RIVERSIDE COURT, CAVERSHAM, READING RG4 8AL

TRUMPET, VOLUNTARY

Responding to TIDBITS information or an advertisement? Say you saw it in **PCW** Blow your own trumpet. Mention your magazine.



EXIDY SORCERER

A COMPLETE BUSINESS SYSTEM UNDER £3000 VAT 32K Machine with Z80 processor and 8K PROM BASIC. 128 character ASCII keyboard and superb graphics. DOUBLE DRIVE configured MICROPOLIS DISK SYSTEM with MDOS or CP/M 630Kb Professional quality monitor, various sizes up to 16". Printer — optional 80 or 132 column printer. Software packages are available or can be written to your own specification. The system can be expanded to suit your own applications. UNDER £1000 — BASIC SYSTEM 32K Machine, 10" professional monitor (not a converted TV), quality cassette recorder, necessary cables, manuals etc. Price £999 + VAT. Sorcerer Prices from £650 (8K)

CROMEMCO Z2

The powerful one — ASSEMBLER, MACRO ASSEMBLER, FORTRAN, COBOL, DATA BASE MANAGEMENT, WORD PROCESSOR. Prices from £395 (Z80 single board computer)

NORTH STAR HORIZON

The popular computer for the business user. Expandable to 48K, 3 diskettes and hardware floating point. Basic system 16K RAM, serial interface, EXTENDED BASIC, DOS, CP/M, mini diskette and power supply. Prices from £1330.

SOI 20

The professional terminal computer renowned for it's ine professional terminal computer renowned for it's high quality capacative keyboard and Word Processing application. Minimum 16K RAM, monitor, serial and parallel interfaces. EXTENDED BASIC, FORTRAN, FOCAL, ASSEMBLER, EDITOR, GAMES, mini floppy disks. Prices from £1785 SOL* STAR WORD PROCESSOR from £2500

77/68 BEARBAGS

The well supported 6800 based kit from Newbear. Active user group.

PRINTERS

CENTRONICS, ANADEX, OKII, TREND.

MONITORS

Professional quality 9", 10", 12", 16" (ideal for teaching)

CHIPS AND COMPONENTS

TAPE RECORDERS

SONY & HITACHI £34.95 and £39.95

C12 COMPUTER CASSETTES

45p each or 10 for £4.00

COMPUTER BOOKS

For professionals, hobbyists, businessmen and new-comers. Catalogues now containing updates — over 500 over 500 Micro, Mini and Mainframe. Quantity discounts available.



THE COMPLETE SERVICE

Feasibility studies undertaken by our senior analysts with long experience of commercial data processing. Software packages available and/or specially designed and written for your own applications.

We can supply work stations for your computer hardware, standard configurations or made to measure. Insurance, maintenance, HP facilities

BARCLAYCARD, TRUSTCARD, ACCESS


Universities, Colleges and Schools - official orders welcome.

OFFICES & SHOWROOM - Open Monday - Saturday 10.00 a.m. to 6.00 p.m. Personal callers welcome (Please Phone first)

34B LONDON ROAD, BLACKWATER,

CAMBERLEY, SURREY. Telephone: (0276) 34044 Telex: 858893

Losers - Weepers



BINDERS-KEEPERS

Half the worried people you meet today are not preoccupied with pollution, perversion or persecution. It's worse than that - they've lost a copy or two of PCW and don't know where to find replacements.

So keep your copies of PCW in a beautiful bright blue binder. £2.95 worth of smart security.

Binders are now available. Orders already received get priority.

Payment by cheque or postal order £2.95, includes p+p) made out to Intra Press. Please allow 28 days for delivery. "Binders", PCW, 62A Westbourne Grove, London W2.

BASIC for YOUR NASCON

GET THE EASE AND SIMPLICITY OF PROGRAMMING IN BASIC WITH

TINY BASIC LEVEL A

- No extra memory needed on any NASCOM!
- Fitted in 2 minutes in place of your existing PROM(s)
- Integer arithmetic +, -, x, \div . <. <=. >. >=,
- · Fast execution time
- Key/board pause and interrupt
- Abbreviated commands allow economical use of your memory and include LET; PRINT; IF; GOSUB; RETURN; REM: STOP; RND; GOTO; INPUT; RAM; SAVE; LIST; NEW; RUN; ABS.

TINY BASIC LEVEL B with enhanced features runs on systems with extra memory and has all the commands above PLUS

PEEK; POKE; CALL; LOAD; DUMP; FOR; NEXT; STEP; IN; OUT.

Making the MOST POWERFUL 2K BASIC for the

LEVEL A or B in two 2708 PROMS £21.50 inc. LEVEL B on cassette £7.50 inc. SUPERSTARTREK using Level B for 8K Nascoms £4.50

All products fully documented Please specify monitor used.

C C SOFT

83 Longfield St., London SW18 Tel: 01-870 4891 (Anytime)

· Callers by appointment, please

DYNABYTE COMPUTERS ARE ALL BUSINESS INSIDE AND OUT.

When we designed our new small business computers, we meant business.

As basic as that seems, it is unique. Just about every other microcomputer being sold as a small business system today was originally designed as a kit for hobbyists.

Every design decision was made with quality and reliability in mind. The result is dependable performance and a solid appearance for business, professional and scientific applications.

FIRST SMALL SYSTEM WITH BIG SYSTEM STORAGE

Many applications handle large quantities of information, so the DB8/2 uses two quad density 5-inch disk drives with our exclusive Dual Density Disk Controller for up to 1.2 megabytes of formatted storage. That's more capacity than two single density 8-inch drives.

If you need more storage, our DB8/4 has two 8-inch drives with up to 2 megabytes capacity, more than any other dual floppy disk system on the market.

OUR SOFTWARE IS BIG ON BUSINESS

Dynabyte helps you get down to business immediately. The DB8/2 is the first microcomputer to offer enough storage capacity on 5-inch drives to fully utilize CP/M,* the most widely accepted disk operating system. We also supply and support BASIC, FOR• CP/M is a trademark of Digital Research.

TRAN and COBOL programming languages. Our applications packages include general ledger, accounts receivable, word processing and many other CP/M compatible programs.

Reliability is a big consideration in buying a business computer, so we built it in. Our edge connectors meet military specifications, the toughest electronics manufacturing standard. Our regulated power supply is designed to meet U.L. standards, which means the entire system runs cool and dependable. And our cast aluminum enclosures are rugged as well as attractive.

AND THE BIGGEST THING OF ALL

Customer support. Our support starts at the factory with testing and burn-in programs that assure the *entire* integrated system is reliable prior to shipment. Our completely modular design allows continuing support in the field. After the 1st Qtr of 1979 we shall maintain a stock of all subsystem modules, which means we can deliver replacements almost immediately throughout Europe & UK.

Dynabyte built in little things, too. Like a fully-populated 12-slot backplane, switched AC outlets for accessories, an option for European power, quiet whisper fans with long-life metal construction, lighted indicator switches for Power On and Halt, a shielded enclosure to protect disk drives from electro-mechanical interference, and a fully enclosed power supply for

operator safety.

Since we didn't cut corners in design, the price/performance ratios of our systems make good business sense.

THE INSIDE FACTS

The DB8/2 Computer System includes two 5-inch disk drives either single or double sided for up to 1.2 megabytes of mass storage; a 4MHz Z-80 processing module with one parallel and two serial ports, an EPROM programmer and up to 4k ROM; 32k of RAM, a 12-slot fully-populated backplane; our exclusive Dual Density Disk Controller, and CP/M.

The DB8/1 Computer includes a 4MHz Z-80 processor with one parallel and two serial I/O ports, an EPROM programmer and up to 4k of ROM; 32k RAM, and a 12-slot fully-populated backplane.

The DB8/4 Disk System, designed to be the mass storage companion to the DB8/1, includes two 8-inch floppy disk drives in either single or double sided configuration for up to 2 megabytes of mass storage, our Dual Density Disk Controller, and CP/M.

All three units will be available in rack mount models.

For a descriptive brochure and price list, call or write Dynabyte UK & Europe, 25 Park Road, Scarborough, Yorks, England. Phone 0723-65559 ●

Or better yet, see your local dealer.

DYNABYTE


An Associated Company to DYNABYTE Inc., Palo Alto, USA.

YOU CAN DEPEND ON IT.

Dealerships Available on a Limited Basis. Write to Mr. B. Miller (Chairman).

Sintrom MMT * Business/Education/Industry

- *** Z80 Hardware/Software Development System**
- YMZ * General Purpose Disk Microcomputer



The VMZ is a solid base on which to build a computer system. Housed within a single attractive case is all the hardware required to implement a disc-based microcomputer. It has a Z80 processor operating at 4MHz. It has 32K of static RAM. It has 630K bytes of storage on twin Micropolis disks. It has an output card for RS232 VDU and parallel printer plus access to the powerful Extended Monitor program. In addition it is supplied with the Micropolis MDOS and BASIC fully configured, not only for the hardware provided, but for a wide selection of peripherals.

The MMT, ideal for use with the VMZ, is a memory-mapped VDU complete with interface card for the S100 bus. A very full keyboard, including numeric keypad and cursor controls communicates with an 80 x 24 line display. £ 600

Sintrom MICROSHOP, formed to supply the rapidly growing market for low-cost microcomputer systems, has emerged as a major force in what is undoubtedly one of the most explosive expansionist markets in the computer industry.

The advent of the low-cost microcomputer is making a significant contribution throughout industry and commerce. For the first time high-powered computerised systems are available to implement a range of individual cost-effective industrial and office applications.

Full technical and sales support is available for the small OEM. systems house and dealer, providing a stable product base of total systems from a single source within the UK. Prices do not include VAT.



SINTROM MICROSHOP

14, Arkwright Road, Reading, Berks. RG2 OLS Tel: Reading (0734) 85464 Telex 847395 Cables: SINTROM READING





MP-68CPU, 4K RAM	L140
560KB twin disk system £1	.400
160KB twin mini floppy system	0983
CT-64 V.D.U. upper/lower case, monitor !	£455
PR-40 40-column printer	£250
Cassette interface	2100
GT-61 Graphics Board	£105

A favourite with schools and colleges — low priced system that can grow.

Attractive low-priced software!

FOR THE PROFESSIONAL - CROMEMCO

7.20	
Computer by st	en.
Colonia	With the same of
Z-2 system:	
fully assembled	£575
Z-2 system: Kit	
Di-L	£395
Disk system from	
CS-3 System 3, 32K, dual disk,	
expandable	£4.175
4 MHZ Single card computer	£345
Bytesaver board with PROM	
Programmer	£135
16K DDOM aard	£135
16K PROM card	£135
Analogue Interface	£135
Disk — BASIC, FORTRAN,	
ASSEMBLER, COBOL.	each£85
etc. etc	
A rugged well-engineered syst	om designed for
hard use Expandable to 512K	OI Designed for
HALL USE EXPANDANIE TO STOKE	



Challenger IP	
C2-4P	
C2-P20K + 5" disk	£1,560
C3-SI 32K + two 8" disks	£3,250
C3-A48K + two 8" disks	
C3-B48K + 74 M-byte hard disk	
Dual-sided disk enhancement	

Ohio Scientifics

Super board II



4K user RAM Full 8K basic Built and tested

£263.84

COMMODORE SYSTEMS

PET 2001 -8 £550	
PET MKII — Full Keyboard Plus Basic £675	
Pet Cassette Deck£55	
PET Disk Drives.	
£740	

	2740		
PET Printer		 	 £550
Software from	m	 	 £3.00
Kim-1		 	 £99.95

NORTH STAR COMPUTER PRODUCTS

1	
]	NEW HORIZON-I dual density£1330
	Additional mini floppy£325 Additional 16K static memory 4MHZ£315
	Printer interface£70 Extended BASIC and DOS included in above
	Exterided BASIC and DOS Included in above

Double Density Disks now available separately CP/M Horizon £130

VISIT US AT: LONDON — 48 TOTTENHAM COURT ROAD. (01) 636 0647

BIRMINGHAM — 94-96 HURST ST., BIRMINGHAM NOTTINGHAM — 92A UPPER PARLIAMENT ST. 0602-40576 OPENING SHORTLY AT: LEEDS, MANCHESTER, GLASGOW.

NEW SYSTEMS

ITT 2020 EX STOCK

16K RAM integer basic	£950
32K RAM integer basic	£1114
48K RAM integer basic	£1278
DISK II floppy subsystem	
EXIDY SOCERER 32K	£850
S100 expansion unit	£275
Disk Drive & Control Card	£699
Nascom-1 kit	
Buffer board	£32.50
32kRAM	
16kRAM	£140.00
8k RAM	£85.00
D C I Init	624 50



MAIL ORDER

Please send me

(if preferred, attach order on separate sheet to coupon)

Name


Address

☐ I enclose cheque for £

☐ Please debit my Diners Club/ American Express/Access/Barclaycard Account no.

Please add 8% VAT to all items except books

The Byte Shop Ltd 426-428 Cranbrook Road. Gants Hill, Ilford Essex. Tel: (01) 554 2177 All prices correct at time of going to Press



The CT-82 has 128 different functions all of which are software controlled. Too numerous to list in their entirety they include 18 cursor control commands, 6 ways to configure the cursor, 11 erase functions and graphics capability including point-to-point plotting, field protection, printer pass through, paged edit mode and light pen position reading.

Computer Workshop 3rd Anniversary Offers

4K Memory board (Can be used with Motorola D2 kits as well as SWTPC)

Kit £45.00 Ass. £50.00

Tubes of 25 x 2102-L RAM

£20.00

6575 Character Generator

£4.00

Set of 20 male and female Molex 10 way connectors

£6.00

MP-A processor board containing 6800 MICBUG system, clock and 128 byte scratchpad RAM

Ass. £50.00

All prices include postage, packing and VAT.

All offers subject to availability. Please send cheque with order. Goods or full refund by return.

PR-40 Matrix Printer



This unit can be used with any computer with a parallel printer interface and may be ordered with a special interface for the PET system.

The PR-40 uses an 8 bit parallel interface, with data strobe and acknowledge.

This unit prints the 64 character upper case ASCII set on a 40 character line at a print speed of 55 lines per minute. It uses an impact dot matrix head and prints on standard adding machine paper. It is ideal for development work and applications where a 40 column report is sufficient.

PR-40A (25 way RS connector) £250 + VAT

PR-40P (PET connector)

£250 + VAT



Southwest Technical Products Co.



38 DOVER STREET · LONDON · WIX 3RB · Telephone: 01-491 7507 · Telex: 268913